1	Measuring Regenerative Economics:
2	10 principles and measures undergirding systemic economic health
3	
4 5 6	Brian D. Fath ^{1,2,,3*} , Daniel A. Fiscus ^{3,4} , Sally J. Goerner ³ , Anamaria Berea ^{3,5} , Robert E. Ulanowicz ^{3,6} ,
5 6 7 8 9 10 11 12 13 14 15	 Department of Biological Sciences, Towson University, Towson, MD, USA Advanced Systems Analysis Program, International Institute for Applied System Analysis, Laxenburg, Austria Research Alliance for Regenerative Economics (RARE) Western Maryland Food Council, Cumberland, MD, USA University of Central Florida, Orlando, FL, USA University of Maryland (Emeritus), Solomons, MD, USA and University of Florida, Gainesville, FL, USA * corresponding author: BD Fath: <i>bfath@towson.edu</i>, 410-704-2535
16 17 18 19 20 21 22 23 24 25 26 27 28 29 30 31 32 33 34	Abstract Applying network science concepts and methods to economic systems is not a new idea. In the last few decades, however, advances in non-equilibrium thermodynamics (i.e., self-organizing, open, dissipative, far-from-equilibrium systems), and nonlinear dynamics, network science, information theory, and other mathematical approaches to complex systems have produced a new set of concepts and methods, which are powerful for understanding and predicting behavior in socio-economic systems. In several previous papers, for example, we used research from the new Energy Network Science (ENS) to show how and why systemic ecological and economic health requires a balance of efficiency and resilience be maintained within a particular a "window of vitality". The current paper outlines the logic behind 10 principles of systemic, socio-economic health and the quantitative measures that go with them. Our particular focus is on "regenerative aspects", i.e., the self-feeding, self-renewal, and adaptive learning processes that natural systems use to nourish their capacity to thrive for long periods of time. In socio-economic systems, we demonstrate how regenerative economics requires regular investment in human, social, natural, and physical capital. Taken as a whole, we propose these 10 metrics represent a new capacity to understand, and set better policy for solving, the entangled systemic suite of social, environmental, and economic problems now faced in industrial cultures.
35 36 37 38 39	Keywords: regenerative economics; resilience; economic networks; self-organization; autocatalysis; socio-ecological systems; network analysis
40	1.0 Introduction: Energy and the Transdisciplinary Science of Systems
41 42 43 44 45 46	Researchers in ecology and its allied field, ecological economics, have produced many of the key advances in the study of energy flow networks (see just below for definition of this term). Yet, even though ecological economists apply flow network thinking to economics, they often see these economic applications as metaphoric extrapolations from biology and ecology. So, while network methods are well known in ecological economics, their use in understanding systemic

47 health in economic networks themselves requires some justification for why this approach is

- 48 something more than mere biological analogy.
- 49

50 The newer literature on network science applied to economic problems or computational

- 51 economics has shown us that when informed by data, patterns, and features such as power law
- 52 distributions feedback effects, non-linearity, and heterogeneity can be found in numerous
- 53 contexts and economic phenomena, from micro to macro [1,2,3]. While the literature on data
- 54 driven, computational models of economic systems has become quite vast during the past
- be decade, what this new evidence and context-specific results lack is a robust theoretical and
- 56 conceptual framework that we are laying out in the following sections of the paper.
- 57
- 58 Note, a wide range of related work involving energy and flow network concepts and methods is
- 59 emerging under a host of diverse disciplinary titles such as resilience theory, complexity theory,
- 60 self-organization theory, non-equilibrium thermodynamics, ecological network analysis, network
- 61 environ analysis, and Panarchy. The transdisciplinary nature of this science also requires some
- 62 adjustments to terminology. For example, where ecologists call their flow network methods
- 63 Ecological Network Analysis or Network Environ Analysis, to emphasize this work's broader
- 64 applicability, we will replace the discipline-specific word "ecological" with the transdisciplinary
- 65 term, <u>Energy</u> Network Analysis. Thermodynamics the study of energy dynamics in all its
- 66 forms provides a logical basis for a transdisciplinary "systems" science because energy 67 processes are highly generalizable and emergeble to scientific inquiry and measurement
- 67 processes are highly generalizable and amenable to scientific inquiry and measurement.
- 68

69 From resilience and complexity theory to self-organization and ecological network analysis, the

- 70 disciplines we group under the umbrella term Energy Network Science (ENS) are all offshoots of
- the original General Systems Science impetus. General Systems Science is a transdisciplinary
- study built around two core pillars: 1) the existence of *universal patterns;* and 2) *energy's role in*
- 73 organizational emergence, growth, and development.
- 74

75 In the 1950s, and 60s, biologist Ludwig von Bertalanffy [4] sought to connect energy dynamics

- and pattern formation as the basis of a unified scientific research program studying the behavior
- of complex systems *in general*, including the dynamics governing their formation, self-
- 78 maintenance, and increasing complexity. A "system" was initially defined as 'any assembly of
- 79 parts whose relationships make them *interdependent*.' The goal of this General Systems Science
- 80 was a coherent, transdisciplinary, empirical science of "systems," including living, non-living
- 81 and supra-living organizations such as ecosystems and economies.
- 82
- 83 In the 1970s, Belgian chemist Ilya Prigogine unified this work (and won a Nobel Prize) by
- 84 explaining how an energy-flow process called *self-organization* drives the emergence of new
- 85 configurations and creates pressures which drive the ongoing cyclical development of existing
- 86 ones [5, 6]. Prigogine's work, however, produced a distinct disjuncture from classical
- 87 thermodynamics. Where classical thermodynamics is built around the study of systems which are
- at or near equilibrium, the complexly organized systems that emerge from self-organizing
- 89 processes are specifically designed to maintain their organization *far-from-equilibrium*. They do $\frac{1}{2}$
- 90 this by *autocatalytic* or autopoietic arrangements (i.e., self-feeding, self-renewing, "regenerative"
- 91 ones), meaning they are designed to channel critical flows back into maintaining their
- 92 organization on an ongoing basis.

93 **1.1 Energy Flow Networks**

94

104 105 106

107 108

109

110

111

112

113

114 115

116

95 The energy network research we do today is a continuation of this far-from-equilibrium work.

96 Here, self-organizing processes naturally give rise to what researchers call *flow systems* or *flow*

97 *networks*. A flow network is any system whose existence arises from and depends on circulating

98 energy, resources, or information throughout the entirety of their being. Your body, for example,

is an integrated network of cells kept healthy by the circulation of energy, water, nutrients, andinternal products. Ecosystems are interconnected webs of plants and animals (including

101 decomposers) that add to and draw from flows of oxygen, carbon, nitrogen, etc. Economies are

102 interlinked networks of people, communities, and businesses, which depend on the circulation of

103 information, resources, money, goods, and services (Figure 1).

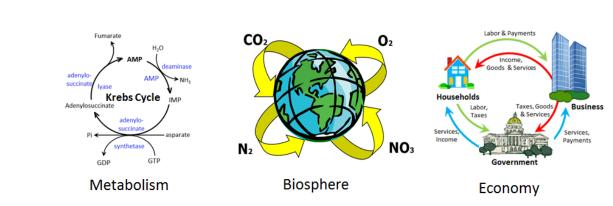


Figure 1. Some common flow networks.

117 118 119

Flow networks are also called "open systems" because, in contrast to the closed "conservative
systems," which are the main focus of classical thermodynamics, open systems are characterized
by ongoing transfers of matter, energy and/or information into and out of the system's boundary.

123 124 The central role circulation plays in the existence and functioning of all flow networks brings us 125 to another terminological adjustment. While most people associate the term "energy" with 126 various forms of fuel (oil, gas, solar, etc.), in ENS, it refers to *any kind of flow* that is critical to 127 drive the system under study. Ecologists, for example, study the flow of carbon and oxygen in

128 the biosphere; food-security researchers study the flow of produce, grains, and commodities; and

128 Industrial economists study the flow of minerals and industrial products. The circulation of

money and *information* is particularly critical in socio-economic networks, and these flows are

131 always closely linked to networks and processes of energy.

132

133 Yet, despite this broad applicability, energy's ability to support rigorous scientific study across

134 vastly different systems is also borne out by some well-established empirical findings,

135 particularly regarding growth and development. Ecologists, for example, have long known that

- ecological succession, the progression from grasslands to pine forests to oak forests, is
- accompanied by a parallel progression of Flux Density, a measure of internal circulation speed of
- energy/resources per unit time per, unit density [7]. The energy explanation for this matched
- 139 progression of circulation and organizational complexity is straightforward. Robust, timely
- 140 circulation of critical resources is essential to support a system's internal organization and

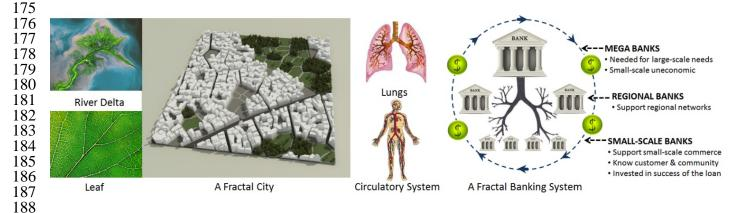
- 141 processes and, the more organization there is to support, the more nourishing circulation is
- 142 needed to support it. This thought applies as much to human organizations as to ecosystems.
- 143
- 144 Network flow also ties directly to systemic health and development because, if critical resources
- 145 do not adequately nourish all sectors or levels, then we can expect the undernourished segments
- 146 of the economy to become necrotic. Like necrosis in living organisms, poor cross-scale
- 147 circulation erodes the health of large swaths of economic "tissue" typically specializations at
- 148 the periphery, which in turn undermines the health of the whole.
- 149
- 150 The recurring structural patterns that arise from network flow represent optimal arrangements for
- circulation and flow selected by nature over long periods of time. Fractal branching patterns
 found throughout the living and nonliving world provide a clear example (Figure 2). Bejan's
- 152 Touris in our for inving and noninving world provide a clear example (Figure 2). Bejan s 153 Constructal Theory, for example, states "for a finite-size system to persist in time (to live), it
- must evolve in such a way that it provides easier access to the imposed currents that flow
- 155 through it" [8, 9]). A wide variety of systems from leaves and river deltas to circulatory
- 156 systems and ecosystems exhibit a hierarchical branching pattern connecting a power-law ratio
- 157 of small, medium, and large elements across scales. Your circulatory system, for example, has a
- few large, highly efficient conduits branching into successively smaller, more numerous, less
- efficient conduits below. The same arrangement is also seen in leaves, lungs, erosion patterns,
- 160 lightning bolts, and network relationships in an ecosystem. This structure is ubiquitous because a
- 161 power-law balance of small, medium, and large elements helps optimize circulation and
- 162 diffusion across scales, from point to area or area to point. Big, efficient elements (arteries or
- 163 multinationals) provide the speed and volume needed for rapid cross-level circulation, while the
- 164 many small elements (capillaries or local contractors) reach every nook and cranny [10].
- 165

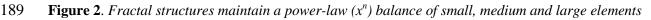
174

166 A number of researchers are already using fractal and power law patterns as targets for healthy

arrangements in human systems. Salingaros [11], for example, shows how a fractal layout of

- 168 roads/pathways helps catalyze a broad spectrum of city processes, thereby increasing
- 169 conversation, innovation, and community cohesion. The balance of sizes found in healthy natural
- 170 systems is used to explain the balance of resilience and efficiency needed to support optimal
- 171 systemic health in economic and financial networks [12-14]. And, Goerner et al. [15] uses fractal
- designs to explain the Goldilocks Rule of Banking why each scale needs banks that are "just
- 173 right" to meet the commercial needs of that scale.





190 This well-documented line of research holds an encouraging possibility: *rigorous*, *quantitative*

- *measures* for the social sciences, including the potential for certain types of prediction and for
- anticipating systemic behavior. ENS' discovery of methods appropriate to "organized
- 193 complexity" helps add rigor, albeit of a pattern and organization which differs from classical
- determinism. Thus, while energy methods cannot predict every specific behavior, they can help to understand phenomena dealing with the organization and relations of the network constituents
- 195 to understand phenomena dealing with the organization and relations of the network constituents 196 such as the robustness index described below. Network science enables anticipatory action and
- policy to help guide socio-economic systems in ways that are compatible with the precautionary
- 198 principle. One of the main links is through the quantification and understanding of redundancy as
- a crucial component of network adaptive capacity.
- 200

201 Combining the fact that energy processes (such as circulation) are behind causal factors (such as

nourishment and necrosis) which directly impact system functioning, and the fact that optimal
 patterns appear to follow mathematical rules, means we can use universal patterns as *quantitative*

204 *measures* and *targets* for systemic health (health, here, refers to the sustained, self-supporting

performance and behavior of the system in question). Such measures are vastly more effective

than traditional outcome metrics or statistical correlations because they assess *root causes*, i.e.,

than traditional outcome metrics or statistical correlations because they assess *root causes*, i.e.,

207 ones that directly impact systemic health. The ten ENS principles presented below capture the

208 phenomenology of the deep root causes looking for specific attributes that may show signs of 209 imbalance or ill-health. We call these "intrinsic" measures because, where most traditional

social, economic, and environmental metrics assess *symptoms* of socioeconomic health or

- 211 dysfunction, they examine underlying causal dynamics.
- 212

In sum then, the fact that energy dynamics are logical, nearly universally applicable, and open to empirical study explains why rigorous findings apply as much to economic networks as to ecosystems. So, while ecologists are famous for using flow network concepts and methods to understand the behavior of ecosystems (e.g., [16–19]), economists have been using them to

- understand economies for decades as well (e.g., [20–26]).
- 218

219220 **2.0 Indicators of a Regenerative Economy**

220

Energy ideas and concepts have been developing inside and outside of economics for decades,

even millennia. The aforementioned vision of circulation, for example, is basically a

224 recapitulation of Keynesian economic theory. Indeed, according to economist Kenneth Boulding

[27], "Many early economists held energy views, until those who favored Newtonian mechanics

channeled economics towards today's familiar mechanics of rational actors and the reliable self restraint of General Equilibrium Theory."

228

229 We believe the framework these early economists were looking for is one of a *metabolic system*,

particularly one that is designed to be naturally self-renewing (i.e., regenerative). In this

231 metabolic view, economic vitality rests first and foremost on the health of the underlying human

networks that do all the work and underlying environmental networks that feed and sustain all

the work. In other words, systemic health depends largely on the care and feeding of the entire

234 network of interconnected socioeconomic systems, including: individuals, businesses,

235 communities, cities, value-chains, societies, governments, and the biosphere, all of which play

- critical roles in production, distribution, and learning. A healthy economic metabolism must also
- 237 specifically be "regenerative," meaning it must continuously channel resources into self-feeding,
- 238 self-renewing, self-sustaining internal processes. In human systems, this means reliable, steady
- and significant funding for education, infrastructure, innovation, and entrepreneurship.
- 240
- 241 In addition to the self-organizing and regenerating aspects, collective and collaborative learning
- is central to societal health and prosperity. The principles and measures of systemic health
- emerging from ENS can help illuminate a solid path to a *regenerative* society. Here, the *web of*
- *human relationships and values* is also more important than GDP growth per se because a
- society's vitality i.e., its ability to produce, innovate, adapt, and learn depends almost entirely
 on these relationships and values. Cultural beliefs are important because they determine the
- 247 obstacles and opportunities, incentives and impediments extant in the society. Man-made
- 248 incentives, for example, affect whether an organization works primarily to serve its customers
- and civilization, or to maximize its owners' profits regardless the harm done to people andplanet.
- 251
- 252 Putting all these elements together suggests that the elements of regenerative economics fall into
- four main categories: 1) circulation; 2) organizational structure; 3) relationships and values; and,
- 4) collective learning. While we present them separately for clarity, all of these categories are in
- 255 fact inseparably intertwined and mutually-affecting.
 256

257 **2.1 Circulation**

- As stated above, circulation affects economies in much the same way it affects living organisms
- and ecosystems as an essential factor in the metabolism, maintenance, and motive force. Robust
- 260 cross-scale circulation nourishes, energizes, and connects all the complex collaborative functions
- a socio-economic system needs to thrive. Circulation's impact on the economic is easy to see.
- 262 Major influxes of money, novel ideas, information, resources, and fuel sources (e.g., coal, oil,
- wood) have spurred major economic development throughout history.
- 264
- Circulation also teaches us that *where* money, information, and resources go is just as important
 as how much of it there is. In Keynesian terms, poor economic circulation to the working public
 including lost jobs, low wages, closed factories, and crumbling infrastructure reduces
- 268 aggregate demand, which undermines economic vitality regardless of the size of GDP. Using our
- 269 economic metabolism model, we say poor economic circulation causes *economic necrosis*, the
- dying-off of large swaths of economic tissue with ensuing damage to the health of the whole.
- 271

272 2.2 Organizational Structure

- 273 Organizational structure is inseparably entwined with circulation, stability, relationships and
- collective learning. A system's structure can either enhance systemic health by channeling flow
- to critical processes or undermine it by blocking flow from where it really needs to go. As we
- have seen, repeated patterns produced by self-organizing processes are particularly helpful in understanding organizational structures because they represent relatively optimal structures
- 277 understanding organizational structures because278 selected over time [9, 10].
 - 278
 - 280 The role fractal structures play in optimal cross-scale circulation and functioning provide some
 - important revisions to classical thinking about size. In particular, where some economists see
 - large size and efficiency as the primary source of vitality and others emphasize the small and

- 283 local, fractals and network science teach us that vitality requires *balance* and *integration* of sizes
- that combine the best of both worlds, i.e., large and small, resilient and efficient, diverse and
- focused. This need for balance is easy to see and evident in business firms [28, 29]. Big firms
- with economies of scale are generally more productive and offer higher wages, but towns
- dominated by a few large companies are vulnerable and brittle if a mainstay company leaves, there have no other inductive to fill -1 and -1
- they have no other industries to fall back on. The 2008 crisis of too-big-to-fail banks shows the problem. A bevy of small businesses offers more choice, more redundancy, and more resilience,
- 207 problem. A bevy of small businesses offers more choice, more redundancy, and more resilience, 290 but economies dominated by small firms tend to be sluggish because economic surplus is hard to
- maintain. This leaves overstretched staffs with little money for specialization, expansion, or
- 292 quality improvements.
- 293

Reformers seeking to revitalize local economies often argue that small is both beautiful and all we need [30]. However, smallness alone can never work forever because, in order to develop and

handle volume, small businesses and individual farmers need economies of scale for buying,

- distributing, lobbying, and learning from each other. Today's challenge, therefore, is to build
- integrated, enterprise networks that connect small, medium, and large elements in common-cause
- and in service to the health of the whole. This challenge is also seen in such diverse fields as
- 300 politics, healthcare, education, and urban planning.
- 301

302 Conventional thinking may suggest that enterprise networks in the market economy cannot be

- 303 built, that they only self-organize semi-independently according to market constraints,
- 304 government policy and related context factors. This view sees the capacity of socio-economic
- 305 actors to serve broader goals and values as limited to each individual organization's mission,
- 306 business model, and perspective. From this stance, any service to common values (see next
- section) necessitates the role of state in policy making, which is further limited by potential
- errors and misconceptions in the best way to incentivize and encourage positive behavior.
- 310 In contrast to this view, it is important to note that regenerative economics in general, and our
- 311 proposed principles and metrics here, do not only focus on markets. Instead, the theory and
- 312 methods are framed more broadly on communities, social systems, and other larger more
- 313 complex human-natural systems. In this larger context we compatible with work of Elinor
- Ostrom [3] have shown many cases and many conditions in which communities of people do
- 315 self-organize in ways that inherently protect and support the regenerative capacities of their
- 316 economies, social systems, and environment with integrated natural resources.
- 317

318 **3.3 Relationships and Values**

319

320 Mutually beneficial relationships and common cause values are critical to long-term vitality 321 because economic networks are collaborations built of specialists who produce more working 322 together than alone, even if emerging as an unintended consequence. There have been identified 323 several network effects, specific to social networks, in economic networks as well. Specifically, 324 Metcalfe's Law and Reed's Law, which are laws specific to any type of network and can be 325 applied to economic networks as well, mathematically state the overall value of those networks; 326 they have shown to have non-linear effects at the level of the community, either proportional to 327 the number of economic agents (individual or firms) in the network, or with the number of 328 subgroups that form the network [2].

329

330 As another angle on the goal "to build enterprise networks" to realize systemic health, we could 331 also think of values, policies, skills and norms that will "encourage the self-organization of 332 enterprise networks" for systemic health. The constraints and context of socio-economic actors 333 can include the knowledge, values, and tools that Energy Network Science and regenerative 334 economics provide. As this mindset becomes more adopted – and tested – we expect it to lead to 335 a new appreciation of the interdependence of the individual and enterprise self-interest with the 336 larger interest of human communities and natural systems. This learning is rapidly developing 337 via holistic education and collaborative learning as individuals and groups find new ways to 338 communicate via the internet and related technologies. As these values, mindset, and knowledge 339 become part of standard operating procedure in business and government it can influence the 340 organic self-organization that can occur, similar to that now driven by micro-enterprise self-341 interest. Ostrom et al. [31] showed definitively that it is not an either/or choice that Garrett 342 Hardin framed in Tragedy of the Commons [32]. We do not have only two choices - either 343 capitalist market control or government control. Well-informed self-organization is a viable 344 alternative path.

345

Common-cause values such as trust, justice, fairness, and reciprocity facilitate collaboration and
are the bond that holds specialists together. Self-interest is part of the process, but mutual
benefit/reciprocity and commitment to the health of the whole are vastly more important because
specialists must work together in interlocking circuits such that the health of every individual
depends on the health of the whole. Injustice, inequality, and corruption increase instability
because they erode unifying values. A mountain of sociological research confirms these facts
(e.g., [33-35]).

353

354 Furthermore, Ostrom [36] identified a set of 10 socio-ecological system (SES) variables most 355 closely linked to the success of local communities self-organizing to achieve social and 356 environmental sustainability, crucial common-cause values. Citing Hardin [32], she applied her 10 variables to answer the question, "When will the users of a resource invest time and energy to 357 358 avert a Tragedy of the Commons." She sub-divides SES variables into (1) natural resource 359 systems, (2) governance systems, (3) natural resource units, (4) users (the people involved), (5) 360 interactions and linked outcomes, and (6) related ecosystems. Her top 10 system variables from 361 these six categories are a blend of human and natural factors associated with well-informed self-362 organization balancing benefits and synergizing processes of the individual and the whole.

364 **3.4 Collective Learning**

The self-organizing story of evolution sees humanity as a collaborative-learning species that thrives by forging new understandings and changing our pattern of life by changing our beliefs about how the world works. Here, effective collective learning is humanity's central survival strategy and the keystone to long-term vitality.

369

While regenerative investments in education and science are known to produce huge social and economic benefits, energizing collective learning requires more than science and education per se. A Royal Dutch Shell study [37], for example, found that companies that remain vibrant for extremely long periods of time do so by creating a *learning community*. Instead of slavishly serving short-term numbers, executives promote long-term profits by investing in the company's people

- and their ability to innovate and adapt. As the report concludes:
- 376 "The manager ...must place: commitment to people before assets; respect for
 377 innovation before devotion to policy; the messiness of learning before the orderly
 378 procedures; and the perpetuation of the community before all other concerns."
- 379

380 The speed and quality of our collective learning is also of the essence today because failure to

learn can have severe consequences. Anthropologist Jared Diamond [38], for example,

382 concluded that failure to learn is the underlying cause of most societal collapse. As he says,

383 "Societies aren't murdered; they commit suicide. They slit their wrists, and in the course of many384 decades, stand by passively and watch themselves bleed to death."

385 386

387 **4.0 Ten Principles and Measures of Regenerative Economics**

388

ENS can aid the process of understanding and implementing the *rules of regenerative economics* – socially, politically, and economically as well as environmentally – by identifying certain basic

principles and the measures that go with them. While scientists will no doubt find many more

intrinsic measures over time, we believe the ten principles described below outline a critical pathto a regenerative society. Figure 3 shows how they fit in our four key categories.

395	Circulation
396	1. Cross-scale circulation 2. Regenerative re-investments
397	
398	
399	
400	
401	3. Reliable inputs
402	
403	Structure Relationships & Values
404	5. Balance of sizes 8. Degree of mutualism
405	6. Balance of resilience & efficiency 9. Constructive vs extractive
406	7. Sufficient number & diversity of roles
407	Collective Learning
408	Collective Learning
409	10. Collective Learning
410	Figure 3. How the 10 principles fit in our four key categories.
411	
412	
413	NOTE: The measures presented below are derived primarily from Ecological or Energy Network
414	Analysis (ENA). Appendix A provides a brief description of mathematical logic and the notation
415	used.
416	
417	4.1 – Principle 1 : <i>Maintain robust, cross-scale circulation of critical flows including energy,</i>
418	information, resources and money.
419	
420	Cross-scale circulation of money, information, and critical resources is important because all
421	sectors and levels of our economic metabolism play mutually supportive, interlinked roles.
422	Workers, for example need employers for wages and products, and employers need workers to
423	produce products. At the ecosystem and biosphere scale, flows of energy, water, carbon, nitrogen
424	and other key biophysical currencies are both essential for the long-term sustainable operation of
425	societies and economies, and they are amenable to quantitative analysis and whole-system
426	understanding as for other flow networks.
427	The control role cross cools since lation along in naturally health evaluing the Keymonian vision of
428	The central role cross scale circulation plays in network health explains the Keynesian vision of
429	how aggregate-demand (total spending in the economy) affects economic health. In flow terms,
430	low wages, unavailability of commercial loans, and frequent layoffs reduce circulation to lower
431	levels causing necrosis. When money does not reach the broad-scale public, aggregate-demand
432	declines and economic depression ensues.
433	Current since lation and have a survey during ENC by how and the goal the goal of the goal
434	<i>Cross-scale circulation can be measured</i> using ENS by how rapidly and thoroughly resources
435	circulate inside the organization. In economics, the Multiplier Effect metric assesses how many
436	times a unit of currency entering a market will be exchanged before exiting that market. Again,
437	flows can be tracked and analyzed for money and information in socio-economic networks, and
438	for energy, water, and carbon in ecosystem networks, and in all such cases the knowledge will
439	have profound relevance for economic and systemic health. We suggest measuring cross-scale
440	circulation using Total System Throughflow (TST) as a fraction of the total input into the
441	system, also termed network aggradation in ENS:

Network Aggradation =
$$\frac{TST}{\sum_{i=1}^{n} z_i}$$

443

444 **4.2 – Principle 2**: Regenerative re-i*nvestment*

445

446 The flow networks we care most about – living organisms, ecosystems, and societies – have 447 naturally co-evolved to be *self-nourishing*. Their continuation requires they continually pump 448 resources into building, maintaining, and repairing their internal capacities. This is what makes 449 them regenerative, i.e., naturally self-renewing. Consequently, any society which hopes to live 450 long and prosper must continually invest in its internal capacities, including its members' skills 451 and well-being; its institutions' integrity and capacities; its commonwealth infrastructure from 452 roads and schools to the Internet and utilities; and its supporting environment of ecosystem 453 services.

454

Investing in human capital increases network productivity, motivation, innovation, loyalty, and
learning simultaneously. This makes internal circulation vastly more important to vitality than
GDP growth, which only measures the volume of flow (total system throughflow in ENS terms)
not where it goes or how it is used. Studies estimate, for example, that every \$1 spent on the G.I.
Bill returned \$7 to the American economy [39]. Investing in local businesses also improves
economic resilience, which increases in step with the number of locally-rooted businesses and

the amount of investment in local capacity. Conversely, austerity measures undermine the health

462 of already ailing economies by curtailing investment, circulation, and socio-economic

- 463 nourishment particularly at the grassroots level.
- 464

465 *Regenerative re-investment can be measured* using ENS by the percentage of money and

466 resources the system invests in building and maintaining its internal capacities and infrastructure.

467 Again, the same measures and principles apply to studies of essential ecosystem services

468 responsible for regenerative, sustainable supplies of energy, water, food and all biological needs

469 of people and economies. We use the Finn [40] Cycling Index (FCI), the fraction of total 470 through-flow cycled in the network. Cycling of node $i(Tc_i)$ can be calculated as:

471
$$Tc_i = ((n_{ii} - 1)/n_{ii})T_i$$

472 Here:
$$FCI = \frac{\sum Tc}{Tc}$$

473

474 **4.3/4 – Principles 3 & 4:** *Maintain reliable inputs & healthy outputs.*

475

476 These two principles are coupled complementarily and are treated together. Circulation also 477 applies to inputs and outputs. If a society runs out of a critical resource such as fuel or water, 478 then it will collapse. The struggle to replace fossil fuels with more reliable energy sources 479 demonstrates the problem. Since flows are inevitably circular, societies that foul themselves or 480 their environment by generating outputs that cannot be assimilated by the local environment will 481 also die.

483 Consequently, one major focus of the sustainability movement – the struggle to maintain reliable

- 484 inputs of critical resources and healthy outputs from clean water to Green energy - can also be
- 485 viewed as a network flow challenge. The science of flow, however, extends critical inputs to
- 486 include accurate information, quality education, nourishing food, and robust monetary 487 circulation.
- 488

489 Input reliability can be assessed by how much risk attends critical resources such as energy,

490 information, resources, and monetary flows upon which the system depends. Healthy outputs can 491 be assessed by how much damage outflows do both inside and outside the system. We would 492 assess the input reliability driving the system using existing indicators, including sustainability

- 493 indicators of renewability such as percentage of energy from renewable sources and declining 494 energy-return on energy invested both based on overall flow amounts. We would assess system
- 495 outflow using an index of human impacts (e.g., cancer rates) and environmental impacts (e.g.,
- 496 pollution and carbon levels). The latter can be gauged by measures of the local or global 497 environment's capacity to absorb wastes, such as carbon-sequestration capacities of forests, safe
- 498 nitrogen-input capacity of soils and natural lands, etc.
- 499

500 **4.5** – **Principle 5**: Maintain a healthy balance and integration of small, medium, and large 501 organizations.

502

503 Long-term vitality requires (at least) approximating fractal/power law balance of organizational 504 sizes because this represents a (relatively) optimal arrangement for a multiscale system of a 505 given size. Similarly, just as drainage basins evolve water systems that include tributaries and 506 large rivers to serve the activity at different scales [9], so the Goldilocks Rule of banking [15] 507 suggest that commercial activity promotes organizations designed to serve the financial needs of 508 each scale, local to global.

509

510 We assess balance using the distribution of sizes, incomes, or resources within the system. Flow-511 network data can then be plotted using a weighted distribution of stocks and flows, compared 512 against power-law distributions found in nature, and checked for indications of imbalance (e.g., [41]). Fertile soils, for example, have power-law distributions of carbon, nitrogen, organic matter 513 514 and other essential resources, with large amounts near the surface and decreasing amounts going 515 down to bedrock. This distribution provides functional and structural benefits, while also adding resilience to the communities existing on those soils. Unsustainable farming dissipates these 516

517 structural and functional gradients, while regenerative agriculture restores them.

518

4.6 – **Principle 6**: *Maintain a healthy balance of resilience and efficiency.*

519 520

521 Ulanowicz et al. [12] also use the balance of sizes to identify the balance of *resilience* and 522 *efficiency* needed for systemic health. Noting that the factors which contribute to efficiency

523 (large size, high-capacity, streamlining) are opposite to those that contribute to resilience (small

524 size, diversity, dense connectivity), Ulanowicz discovered that healthy ecosystems maintain a

525 balance of both. He used data from healthy ecosystems to identify the "Window of Vitality," the

526 range of balance within which healthy systems fell (Figure 4), speculating that extremes are not

527 observed because too much efficiency creates brittleness, while too much small-scale diversity

528 creates low-energy stagnation.

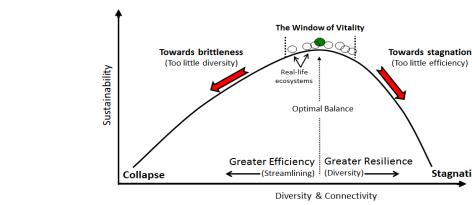


Figure 4. The Window of Vitality delimits a healthy balance of resilience and efficiency.

This work shows why today's emphasis on efficiency and "economies of scale" is useful up to a *point*, beyond which it is destructive to the organization as a whole. Lietaer et al. [42] used this discovery to show that today's excessive emphasis on efficiency and size in business and banking contributes to economic and banking crises, respectively. A healthy balance of resilience and efficiency can be measured using Ulanowicz' Window of Vitality metric [12] (see appendix).

Stagnation

541

4.7 – Principle 7: *Maintain sufficient diversity*

The endless diversity found in human beings, enterprises, and communities increases resilience, and helps fill niches and find new ways. Economic functioning requires a sufficient number and diversity of specialists serving critical functions to keep it going because systemic processing 'takes a village' of specialists, and because the bigger the society becomes, the more specialists – doctors, teachers, engineers etc. – of various types it needs. The number of groceries, schools, and hospitals, for example, must grow in step with population size in order to meet demand, and maintain access, choice and resilience.

The laws of sufficient diversity for populations of a given size are known to follow certain mathematical rules, which can be assessed by measuring the number and diversity of players in activities critical to system functioning. We use Zorach and Ulanowicz' [43] metrics for the number of roles needed in a specific network.

R

$$Roles = \prod_{i,j} \left(\frac{F_{ij} \quad F_{.}}{F_{i.} \quad F_{.j}} \right)^{F_{ij}/F_{..}}$$

4.8 – Principle 8: Promote mutually-beneficial relationships and common-cause values.

Fath [44] has shown using network analysis that ecosystems exhibit overall positive levels of

mutual benefit when considering the effects of all direct and indirect relations. We believe 574 similar network assessments of direct and indirect benefit can be used to assess how the degree 575 of mutual benefit impacts systemic health in socio-economic systems as well.

575 576

577 *The degree of mutualism can be determined* by a matrix of direct and indirect relational-pairings,

578 which may be categorized as: exploitative (+, -); exploited (-, +); mutualist (+, +); and

579 competitive (–, –) based on its flow relationships [44]. The number of positive signs is an

580 indication of the overall benefit a node receives by participating in that network. Robust

ecosystems display a greater number of mutualistic relations than competitive ones. A healthy

582 economy should also display a greater degree of mutualism.

583

584 **4.9 – Principle 9**: Promote constructive activity and limit overly-extractive and speculative
 585 processes.

586

594

595

596

597

598

599 600

601

602 603

604

605 606

607

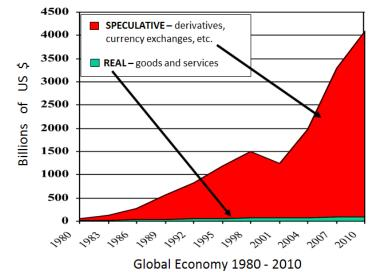
608

609 610

How can an economy differentiate between money made from Wall-Street speculation and that
made by producing a product or educating a child? GDP growth cannot distinguish between a
robust economy and a bubble because it only looks at volume of money exchanged (Total system
throughflow in ENA terms), and counts damaging activity such as fraud, cancer, and oil spills as

591 positive contributions. Today's disturbing result is that the failing health of real-economy

networks is masked by an ephemeral cloud of speculation (Figure 5).



611 Global Economy 1980 - 2010 612 **Figure 5.** Global GDP is more a function of speculation than of development in the real economy.

613

Figure 5. Global GDP is more a function of speculation than of development in the real economy.

In contrast, regenerative economists care a great deal about constructive activities because these

build economic capitals and capacities. Regenerative economists, therefore, value activities that

build infrastructure, productivity, power, and learning. They seek to limit: 1) excessive

speculation because it creates bubbles of illusory wealth supported primarily by mania; and 2)

618 excessive extraction because it causes economic necrosis.619

620 We propose assessing the balance of constructive vs extractive/speculative activity as a ratio of

value-add and capacity-building activities to extractive ones. Healthy systems (both human and

622 ecological) are filled with numerous positive- and negative-feedback processes that together

623 maintain a stable, self-sustaining flow pattern. Too much or too little of either amplifying

- 624 (positive feedback) or dampening (negative feedback) processes leads to unstable, unsustainable
- 625 patterns explosive ones in the case of amplifying, and stagnant ones in the case of dampening
- 626 processes. In flow terms, therefore, we are looking for imbalances, i.e., significant asymmetries
- between activities that build work-supporting gradients and ones that degrade them. A
- 628 constructive network would have positive-feedback processes generating sufficient work-
- 629 supporting gradients to maintain its capacities and activity. The number of autocatalytic cycles
- (i.e., closed-loops of length greater than 1) is one indicator of such "constructive" processes [45-46].
- 631 632

633 **4.10** – **Principle 10**: *Promote effective, adaptive, collective learning.*

634

A society's ability to learn as a *whole* is the most important regenerative principle, and the hardest to measure. Relatedly, remaining adaptive is critical address novel and changing

- 637 circumstances. Holling [47] has provided a powerful framework in terms of adaptive
- 657 circumstances. Honing [47] has provided a powerful framework in terms of adapt
- 638 management. This approach has been implemented in an adaptive cycle that sees four stages of 639 system growth and development (growth, conservation, collapse, and reorganization) [48–50].
- 640 Understanding ones place along this cycle will prepare next stages and focus the learning needs.
- 641 Since there is no network-formula for effective learning and adaptive management, we suggest
- 642 assessing it by creating a composite of existing indicators of:
- 643 1) Poorly addressed human needs, e.g., jobs, education, healthcare, nutrition, housing, etc.;
- 644 2) Underutilized human resources, e.g., unemployment, underemployment, inequality, poverty,
 645 etc.;
- 646 3) Poorly addressed critical issues, particularly environmental issues from pollution to global warming;
- 648 4) Educational priority such as school funding, educational attainment, tuition rates, community
 649 colleges, professional development, library programs; and
- b) Levels of community involvement, e.g., voting, volunteerism, civic engagement, farmer's
 markets, sharing economy opportunities, community gardens, community art programs, etc.
- 652

653654 **5.0 Discussion**

655

656 **5.1 History of Systems Science in Global Transitions**

- 657
- 658 The history of the transdisciplinary empirical science we have employed starts with the ancient 659 Greek and Egyptian observation of mathematically precise, recurring patterns and principles of 660 growth and development occurring in vastly different types of systems (Figure 6). The ubiquity 661 of Fibonacci growth patterns and Golden spiral organizations are examples of this observation. 662 The study of fractal patterns and nonlinear dynamics is a modern-day expansion of what is now called morphodynamics or the "geometry of behavior" [51-52]. While the observation of patterns 663 664 and recording of recurring phenomena that seemed somewhat esoteric in the past, to various 665 civilizations, has been helping us understand the old roots of the distributions and characteristics that modern day mathematics and computer science are only now starting to rediscover by using 666

robust methodologies, we are nevertheless mentioning these in order to place our framework in

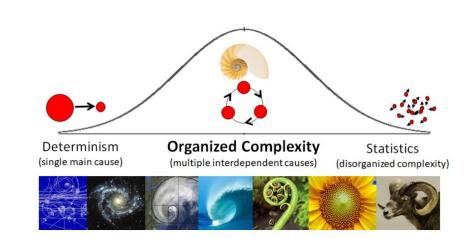
- historical context, without losing sight of the fact that many of these are now well documentedby modern day science [53-54].
- 670

Work growing around the pillars of energy and universal patterns, especially of growth and

- development, began to come together in the early 1900s. In his 1917 book *On Growth and Form*,
 Scottish mathematical-biologist, D'Arcy Thompson [55] outlined the mathematical and scientific
- basis for morphogenesis, the universal processes of growth and development that give rise to the
- 675 recurring shapes, patterns and forms found in plants and animals. In 1922, mathematical-
- 676 biologist Alfred Lotka [56] expanded the study of energetics from biology to ecology and
- 677 evolution, arguing that the selective principal operating in evolution was a physical law favoring
- 678 "maximum useful energy flow transformation." Lotka's 1925 book [57], *Elements of Physical*
- *Biology*, even extended the energetics of evolution to suggest the physical (i.e., energy) nature of
- 680 consciousness. General Systems ecologist, Howard Odum [58] used Lotka's research as the
- centerpiece of his work in Systems Ecology, and redefined Lotka's energy law of evolution into aMaximum Power Principle.
- 683

Writing in the 1940s through 60s, American scientist and mathematician Warren Weaver [59] then gave a proper name to the complexly organized systems that emerged from morphodynamic processes. In contrast to the simple, unidirectional causality that defined classical physics and the highly disconnected interactions that are the basis of statistics, Weaver explained that the *corganized complexity*" that fills our world is a natural product of the subtle relationships that connect diverse elements into profoundly organized, interdependent wholes (Figure 6). This mathematically-precise "organization" allows us to do empirical science on the extremely

- 691 complex systems we care about most: living systems, human systems and ecosystems.
- 692 Consequently, in 1961 urban anthropologist Jane Jacobs [60] used Weaver's work to define "the
 693 kind of problem a city is."



706 707 708

703

704 705

Figure 6. Some universal patterns as examples of "organized complexity".

As mentioned, Ilya Prigogine won a Nobel Prize by explaining how an energy-flow process

- called *self-organization* drives the emergence of new configurations and creates pressures which
- 713 drive the ongoing cyclical development of existing ones [5, 6]. Apropos of an energy-flow
- process, every round of emergence and development follows a similar process, which is found in

a vast array of different systems. Energy buildups create pressures that drive change. Naturally-

- occurring diversity (inhomogeneity) provides the seed crystals that open new paths and catalyze
- new forms of organization. Meanwhile, the matrix of internal and external constraints determines
- the degree of flexibility or rigidity, which in turn shapes the outcome and whether flow moves
- toward constructive or destructive ends. For example, a tornado's funnel and a hurricane's spiral (organization) both amorga from the confluence of 1) both is a temperature gradient that
- (organization) both emerge from the confluence of: 1) heat, i.e. a temperature gradient thatcreates pressure; 2) naturally occurring variations, i.e. small gusts, twists of geography, etc.; and
- 3) pressure or geographical constraints that block more gradual dissipative flow.
- 723

724 Such foundations in the science of complex systems provides both rigorous first principles and 725 allows network methods to be very widely applicable with meaningful application including 726 socio-economic systems, which are comprised of energy systems and networks of many kinds. 727 Prigogine's work shows how cycles of self-organizing development, repeating over and over, are 728 behind the succession of increasingly complex forms from the origins of atoms and galaxies to 729 the latest incarnations of life and civilization (Figure 7). The same process repeats in every 730 round: energy fuels, pressure drives, diversity catalyzes, and constraints shape the emergence of 731 new organizations. Energy pressures periodically forge new levels of organization out of smaller 732 existing bits. Atoms, molecules, living cells, multicellular animals, herds, cities, and civilizations 733 all consist of smaller pieces coming together in new patterns of organization. Biologist Lynn 734 Margulis [61], for example, shows that biological organisms become more complex by linking 735 previously independent lifeforms into new unified organisms linked by synergy and mutual 736 benefit: land plants are in an immortal marriage between photosynthetic algae and rugged, non-737 photosynthetic lichens; while the mitochondria, flagella, and nucleus of eukaryotic cells are built 738 of previously independent prokaryotic cells. A complementary array of pressures and organizing 739 influences propagate from the top-down, such as when global processes feedback to impact local 740 environmental conditions. Overall, complex living systems arise and evolve in between the 741 complex dynamic forces acting both bottom-up and top-down.

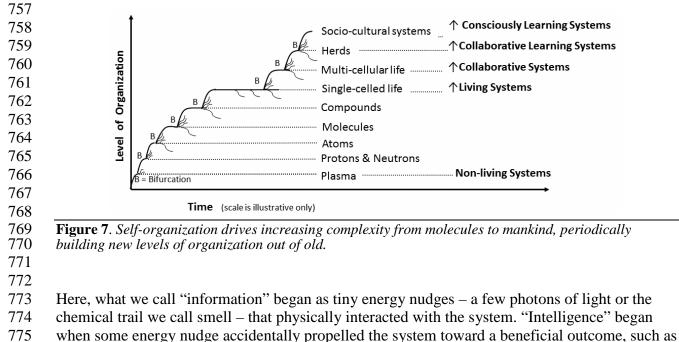
742

743 In the 13th century Europe, for example, the revival of long-distance trade (circulation), perhaps 744 facilitated by the Medieval Warm Period, stimulated the emergence of cities, guilds, and new 745 universities to spread new ideas. In the 15th century, trade and Gutenberg's press produced the 746 Device the balance of the second state of the second st

- Renaissance (supported by wealthy traders and bankers such as the Medici), and a new
- fascination with scientific inquiry that eventually spawned the Scientific Revolution. In the 19th
- century, new sources of coal and natural gas, and innovations such as the steam engine emerging
 from enlightened minds generated the Industrial Revolution and the free-enterprise democracies
- we live in today.
- 751

752 Though such self-organizing processes develop along directional trajectories, they never fully

- reach an end destination. As a result, evolutionary development appears as a recursive process of
- trial-and-error learning following a cyclical, punctuated, stair-step pattern of increasing
- complexity (Figure 7).
- 756



776 food to fuel continued activity. Information processing evolved rapidly after that because

organisms that reacted fruitfully to informative nudges survived longer than ones that did not.

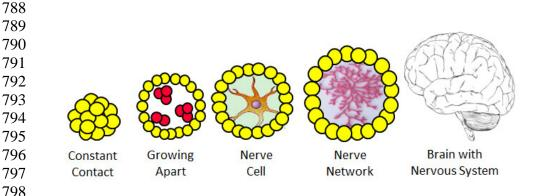
From the first living organisms to consciously-learning systems such as societies, information, organization, intelligence, and communication became ever more profoundly entwined and central to survival. As single-celled organisms evolved into multi-cellular organisms and

eventually into herds of multicellular organisms, communication, i.e., circulating information

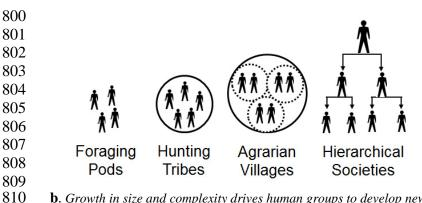
among members, became essential to coordination and coherence in these increasingly vast

784 wholes. Intelligence and communication eventually evolved into culture, language, and science

because processing information and preserving lessons *collectively* vastly increases a group's
chances of survival as well [62] (see Figure 8).



a. Growth in size and complexity drives multicellular organisms to develop nerves, nervous systems and brains.



b. Growth in size and complexity drives human groups to develop new forms of cultural mores and organizational 811 structure.

813 Figure 8. As living and supra-living organizations grow bigger they develop new forms of connective tissue (organizational infrastructure), information flow, communication and intelligence, which maintain their coherence 814 815 and coordination.

816 817

812

Humanity is the cutting-edge of this evolutionary learning process on earth. We are a 818 819 collaborative-learning species that thrives by pooling information, collectively forging new 820 understandings, and changing our pattern of life by changing our best hypothesis about "how the 821 world works" [63]. This ability has allowed us to adapt more rapidly and innovate more 822 powerfully than any other earthly species. It is directly responsible for all the marvels we live 823 with today. Yet, human learning too is never done. Despite humanity's adaptive talents, every

824 pattern of civilization eventually reaches limits that force a choice: cling to old ways and decline 825 or innovate and transform. Today's most crucial innovation may well involve learning to live 826 and flourish within the limits [64].

- 827
- 828

829 5.2 Comparing Regenerative Economics (RE) to Classical and Neo-Classical Economics

830

831 The classical story of economic health emphasizes innovation, entrepreneurship, competition, 832 free enterprise, and laissez-faire markets in which optimal equilibrium (distribution) emerges 833 automatically from rational agents pursuing their own self-interest. RE sees innovation, 834 entrepreneurship, competition and free enterprise as contributing to the diversity and flexibility 835 needed to fill niches, find new ways and enhance resilience. In addition, Complexity Science 836 informs that fractals and other universal patterns represent the kind of optimal aggregate 837 organization envisioned in Smith's invisible hand. Like an Efficient Market, a hurricane's spiral, 838 for example, reflects a web of forces evolving toward an optimal pattern of distributive flow. 839 This optimality emerges in the interplay of bottom-up and top-down influence: from the bottom-840 up via seemingly chaotic interactions of billions of individual particles, and from the top-down 841 via global constraints and large-scale contextual factors. While innovative ideas and diverse 842 individual enterprise are important to regeneration, economic behavior is also heavily shaped by 843 a host of less traditional factors measured by the Regenerative Economy Principles (REP) above 844 including: 845

• Robust cross-scale circulation of money, information, and resources (REP#1);

- 846 • Adequate investment in human, social, physical, economic, and environmental capital 847 (REP #2); 848 • Emphasis on building capacities using renewable resources within a circular economy in 849 which wastes become useful by-products (REP #3, 4, 9) • A diverse and balanced economy with small, medium, and large organizations exhibiting 850 851 a balance of efficiency and redundancy (REP #5, 6, 7); 852 Systemic benefits from the complex interdependence of network interactions (REP #8); • 853 • Processes for learning effectively as a society in the face of mounting evidence and 854 pressures, including science, government, corporations, and politics (rep #10). 855 856 The science behind regenerative economics holds a much dimmer view of the current version of 857 capitalism, because these principles have not been known let alone at the forefront of economic 858 decision making, which has largely been focused on the single extensive factor of continual GDP 859 growth. In this aim, as a result, global economics has been dominated for the last 40 years by deregulation, privatization, maximizing profit for owners, tax breaks for the rich and austerity for 860 the general public, and increasing corporate size and efficiency. In recent years, a host of 861 862 interlocking crises – from gross inequality and looming climate change to global economic instability as demonstrated by the financial crash of 2008 – have called this "trickle-down" 863 864 theory into question. Additional tenets of conventional socio-economic wisdom, such as the
- environmental Kuznets curve, are likewise called into question as environmental crises surpass
 national barriers leading to persistent and wicked systemic planetary problems.
- 866 867

868 Neoclassical economists assume economics could be separated from social and political

869 dynamics, and concluded that free-market vitality arose automatically as a result of independent 870 agents making rational choices based on self-interest alone. However, a push to extreme self-

871 interest, has resulted in instability and inequity. Boom-bust business cycles, occurring every 4 to

872 7 years on average, are now considered normal, despite their devastating impacts on the public at

873 large. Today, financial instability is rampant, with crises afflicting Brazil, Greece, Italy, Iceland,

Ireland, Russia, Spain, Turkey, Venezuela, the US, and others since 2001. Short-term profit maximizing fueled by rampant deregulation, privatization, tax breaks for the rich, and austerity

876 for the general public – fuel corporate gigantism and extreme concentrations of wealth and

power. Violating a distribution balance leads to the usual sequence: excessive concentrations of

878 wealth \rightarrow excessive concentrations of power \rightarrow positive feedback loops that accelerate the

suction of wealth to the top. The result is economic necrosis – the dying off of large swaths of

economic tissue due to poor circulation and malnutrition. Consequently, Institutional economists
 Acemoglu and Robinson [65] show that excessive extraction is the most common reason *Why*

881 Accinogit and Robinson [05] show that excessive extraction is the most common reason *why* 882 *Nations Fail.* RE #9 would identify, distinguish, and reward practices that construct capitals and

capacities as opposed to simply exploiting existing natural or human-made capitals.

884

This imbalance of "too big to fail" corporations resulting in monopolies has a stifling effect on today's urgently needed, collective vitality and constitutes a serious threat to humanity's long-

term survival. Today, for example, climate-change and the march of peak-oil are creating

pressure for more distributed power based on clean, green renewables. The fossil-fuel industry is

889 working to resist this change in opposition to REP #5 and #7 which call for balance of sizes and

- 890 diversity of roles. Small-scale, distributed power generation would counter this trend while also
- 891 increasing renewable supplies (REP #3) and build resiliency to the communities (REP #6).

- 892
- 893 We believe a global transition is on the horizon because the current practices violate the core
- rules of regenerative economics. Instead of supporting healthy human-networks and ecosystems,
- it minimizes returns to workers, cuts spending on education, ignores human needs that are not
- backed by sufficient money, and consumes natural capitals. Instead of supporting innovation and
- collective learning that resolve critical problems, it works against any advance that might reduceits ability to extract wealth and maintain monopolies on power. A vast wave of diverse reformers
- seeking better ways is sweeping through fields ranging from energy and education to finance and
- 900 politics but the outcome is still in doubt. Which way will we go, concentrated imbalances or
- 901 flourishing with regeneration? We believe having a rigorous theory and quantitative measures of
- 902 regenerative economics can help turn the tide in a positive direction.
- 903
- 904

905 5.3 Applications and Next Steps

906

907 The ten measures and associated principles we have described are derived from principles of 908 sustainable and resilient ecological networks that have been successful over millions of years. 909 These same organizing principles of natural energy flow networks have also been tested and 910 confirmed by dozens of scientists working in multiple fields, as robust and rigorous explanations 911 of fundamental to understanding ecosystem networks and living systems in general. While the 912 applications and tests of these principles as applied to socio-economic networks are promising, 913 we see the need for additional application, testing, interpretation and refinement of these metrics 914 for best use in socio-economic studies and policy arenas. 915

- 916 Some applications of network principles to human systems reveal the need for modification and 917 further study to understand how they must be applied differently to socio-economic networks.
- 918 For example, using REP #6 and the robustness index, economic networks appear less efficient
- 919 (more redundant) than ecosystems [66]. We continue to work to understand what explains this
- 920 relative to a universally-observed pattern in ecological networks. One hypothesis is that networks
- 921 in which exchange between components is crucial to "survival" will exhibit the optimal balance
- 922 seen in natural ecosystems, while networks of optional, less critical exchange may not. This
- 923 approach may require more nuanced understanding of the relative pressures or imperatives for
- 924 "life and death" decisions, and for survival, in biological versus economic contexts.
- 925

Studies of food networks have also shown interesting results. One study of U.S. interstate food
trade found the REP #6 measure of robustness near the curve peak [67]. However, the robustness
index calculated for nitrogen flow in the U.S. beef supply network [68] plotted to the right of the
peak. Work remains to explain when and why networks plot in the three regions of the

- 930 robustness, Window of Vitality, curve. Our working hypothesis is that more linear networks
- 931 (more like chains rather than webs) will plot to the right of the curve peak, since vertical
- 932 integration prunes redundant connections. This work would be aided by additional research into
- 933 whether more linear supply chains show different network results for the other nine RE
- measures, and more interpretation on the costs and benefits of chain versus web structures.
- 935

936 It will also be important to document when and how the ten measures of regenerative systems are 937 linked to other key correlates of human health, environmental quality, and socio-economic

- health. Do the measures, which quantify network and systemic structure and function, show
- regular and meaningful correlations with 1) health outcomes of prime concern such as cancer
- rate, heart disease, etc.; 2) crucial economic quality outcomes of poverty rate, employment, etc.;
- and 3) environmental quality outcomes such as air and water pollution, species diversity, etc.?
- 942 943

944 **6.0 Conclusion**

945

946 The science of Regenerative Economics is based on decades of research into areas of complex 947 adaptive systems, flow networks, and ecosystem and socio-economic dynamics. It provides a 948 more accurate understanding of what makes a society healthy. RE's story of economic success 949 mostly confirms what we already know while anchoring it in a more integrated and measurable 950 empirical framework including robust circulation, balanced and integrated structures, investing 951 in human and natural capacities, collaborative learning, and the dangers of concentration and 952 extraction.

953

954 In this view, promoting the health of the underlying human network is vastly more important 955 than increasing the volume of economic output (GDP growth) per se. Innovation,

entrepreneurship, and capacities are important, but they need to be linked by common-cause

values, supported by commonwealth infrastructure, and nourished by cross-scale circulation of

958 money, information and resources. Large and small organizations both play important roles, and 959 the goal is to maintain balance and integration.

960

961 It is time for us to choose. Systemic *death* does not happen automatically. It requires adhering to 962 beliefs long past their usefulness in addressing the problems for which they were designed, while 963 ignoring widespread evidence that they are not achieving systemically healthy outcomes. Of 964 course, systemic health does not happen automatically either. It requires adhering to the rules of 965 regenerative economics, development, and learning. The measures listed above can help us chart 966 our course. Developing healthier patterns of organization, behavior, and power must be top on 967 our list.

- 968
- 969

970 7.0 ACKNOWLEDGMENTS

971

972 The authors thank the reviewers for the thoughtful and useful comments provided during the 973 review process which has substantially improved and sharpened the message of the paper.

974 975

976 8.0 REFERENCES

977

978 [1] Simon, H.A. "Organizations and markets." *Journal of economic perspectives* 5.2, 25-44, 1991.

- 979 [2] Jackson, M.O. Social and economic networks. Princeton university press, 2010.
- 980 [3] Ostrom, E. "Designing complexity to govern complexity." *Property rights and the environment:* 981 Social and ecological issues 33-45, 1995.
- 982 [4] Von Bertalanffy, L., *General systems theory*, George Braziller, New York, 1968.
- 983 [5] Prigogine, I. 1972. Thermodynamics of evolution. *Physics Today*, December, 1972.

- [6] Jantsch, E., *The self-organizing universe: Scientific and human implications of the emerging paradigm of evolution*, Pergamon Press, New York, 1980.
- 986 [7] Odum, H.T, *Emergy and policy*, John Wiley, New York, 1991.
- [8] Bejan, A., Constructal-theory network of conducting paths for cooling a heat generating volume. *Int J. Heat Mass Transfer* 40, 799-816, 1997.
- [9] Bejan, A., Lorente, S., The constructal law and the evolution of design in nature. *Phys Life Rev* 8, 209-240, 2011.
- [10] West, G.B., Brown, J.H., Enquist, B.J. A General Model for the Origin of Allometric Scaling Laws
 in Biology. *Science* 276 (5309), 122-126, 1997
- [11] Salingaros, N.A. Connecting the fractal city. Keynote Speech, 5th Biennial Conference of Towns and
 Town Planners in Europe (Barcelona, April 2003). Available online at
 zeta.math.utsa.edu/~yxk833/connecting.html. 2003
- [12] Ulanowicz, R., Goerner, S., Lietaer, B., Gomez, R. Quantifying sustainability: Resilience, efficiency
 and the return of information theory. *Ecological Complexity*, 6 (1), 27-36, 2009.
- [13] Lietaer, B, Ulanowicz, R.E., Goerner, S.J. Is our monetary structure a systemic cause for financial instability? Evidence and remedies from nature. *Journal of Futures Studies: Special Issue on the Financial Crisis*, 2010.
- 1001 [14] Goerner, S., Lietaer, B., Ulanowicz, R. Quantifying economic sustainability: Implications for free 1002 enterprise, theory, policy and practice. *Ecological Economics*, 69 (1), 76-81, 2009.
- [15] Goerner, S.J., Fath, B.D., Fiscus, D.A. Using energy network science (ENS) to connect resilience
 with the larger story of systemic health and development. *Emergence: Complexity & Organization*,
 17, 3, 2015.
- 1006 [16] Hannon, B., The structure of ecosystems. *Journal of Theoretical Biology*, 41, 535 546, 1973.
- 1007 [17] Patten, B.C. Systems Approach to the Concept of Environment. Ohio Journal of Science. 78(4), 206–
 222, 1978.
- 1009 [18] Odum, E.P. Systems ecology: An introduction, John Wiley, New York, 1983.
- [19] Ulanowicz, R., *Growth and development: Ecosystems phenomenology*, Springer-Verlag, Berlin,
 1986.
- [20] Leontief, W., *The structure of the American economy*, 1919–1939. Oxford University Press, New
 York, 1951.
- 1014 [21] Georgescu-Roegen, N., *The entropy law and the economic process*, Harvard University Press,
 1015 Cambridge, MA, 1971.
- 1016 [22] Daly, H.E., *Beyond growth: The economics of sustainable development*. Beacon Press, Boston, 1997.
- 1017 [23] Matutinović, I. Organizational patterns of economies: an ecological perspective. Ecological
 1018 Economics Vol. 40/3, 421-440, 2002.
- 1019 [24] Matutinović, I. The Microeconomic Foundations of Business Cycles: From Institutions to
 1020 Autocatalytic Networks. Journal of Economic Issues, Vol 39, No. 4, 867-898, 2005.
- [25] Fath, B.D., Zhang, Y., Yang, Z. and Li, S. Urban energy metabolism using ecological network
 analysis: case study of four Chinese cities. In 7th Biennial International Workshop: Advances in
 Energy Studies, 2010.
- [26] Kharrazi, A., Rovenskaya, E., Fath, B.D. Network structure impacts global commodity trade growth
 and resilience. PLoS ONE 12(2): e0171184, 2017.
- 1026 [27] Boulding, K.E., *Evolutionary economics*. Sage Publications, Beverly Hills, CA, 1981.
- 1027 [28] Axtel, R. Zipf Distribution of U.S. Firm Sizes. *Science* 293, 1818-1820, 2001.
- [29] Ramsden, J. J., Kiss-Haypál, G. Company Size Distribution in Different Countries. *Physica A* 277, 220-227, 2000.
- [30] Schumacher, E. F. Small Is Beautiful: Economics As If People Mattered. Blond & Briggs Publishers,
 1973.
- [31] Ostrom, E., Burger, J., Field, C.B. Noorgard, R.B., Policanksy, D. Revisiting the commons: Local
 lessons, global challenges. *Science* 284, 278–282, 1999.
- 1034 [32] Hardin, G. The tragedy of the commons. *Science* 162, 1243–1248, 1968.

- [33] Benedict, R. The synergy lectures, in: A. Combs (Ed.), *Cooperation: Beyond the age of competition*.
 Gordon and Breach Science Publishers, Philadelphia, PA, pp. 58-68. 1941/1996.
- 1037 [34] Ridley, M., *The origins of virtue*. Penguin UK, London, 1997.
- [35] Fehr, E., S. Gächter. Fairness and retaliation: The economics of reciprocity. *Journal of Economic Perspectives*, 14(3), 159–181, 2000.
- [36] Ostrom, E. A general framework for analyzing sustainability of social-ecological systems. *Science* 325, 419–422, 2009.
- 1042 [37] De Geus, A., *The living company*, Harvard Business Review Press, Boston, 2002.
- 1043 [38] Diamond, J., Collapse: How societies choose to fail or succeed, Penguin Books, New York, 2006.
- 1044 [39] https://ivmf.syracuse.edu/2013/06/21/the-gi-bills-impact-on-the-past-present-and-future/
- 1045 [40] Finn, J.T., 1980. Flow analysis of models of the Hubbard Brook ecosystem. *Ecology*, 61, 562–571.
- [41] McNerney, J., B.D. Fath, G. Silverberg. 2013. Network structure of inter-industry flows. *Physica A*, 392(24), 6427–6441.
- [42] Lietaer, B., C. Arnsperger, S. Goerner, S. Brunnhuber, 2012. *Money and sustainability: The missing link*. A report from the Club of Rome EU Chapter to Finance Watch and the World Business
 Academy. Devon UK: Triarchy Press.
- [43] Zorach, A.C., R.E. Ulanowicz, 2003. Quantifying the complexity of flow-networks: How many roles are there? *Complexity*, 8(3), 68-76.
- [44] Fath, B.D., 2007. Network mutualism: Positive community-level relations in ecosystems. *Ecological Modelling*, 208, 56–67.
- [45] Cazzolla Gatti, R., W. Hordijk, S. Kauffman, 2017. Biodiversity is autocatalytic. *Ecological Modelling*, 346, 70-76.
- [46] Cazzolla Gatti R., B. Fath., W. Hordijk, S. Kauffman., R. Ulanowicz. 2018. Niche emergence as an
 autocatalytic process in the evolution of ecosystems. *Journal of Theoretical Biology*, 454, 110–117.
- [47] Holling, C.S., The resilience of terrestrial ecosystems: local surprise and global change, in: W.C.
 Clark, R.E. Munn (Eds.), Sustainable development of the biosphere: interactions between the world economy and the global environment. Cambridge University Press, Cambridge, UK, 1986, pp 292-317.
- [48] Burkhard, B., B.D. Fath, F. Müller, 2011. Adapting the adaptive cycle: Hypotheses on the
 development of ecosystem properties and services. *Ecological Modelling* 222, 2878–2890.
- [49] Fath, B.D., C.A. Dean, H. Katzmair, 2015. Navigating the adaptive cycle: An approach to managing
 the resilience of social systems. *Ecology and Society*. 20 (2), 24.
- [50] Auad, G, J. Blythe, K. Coffman, B.D. Fath, 2018. A Dynamic Management Framework for Socio Ecological System Stewardship: A Case Study for the United States Bureau of Ocean Energy
 Management. *Journal of Environmental Management* 225, 32–45.
- 1070 [51] Abraham, R., *On Morphodynamics*. Aerial Press, Santa Cruz, CA, 1985.
- [52] Abraham, R., Shaw, C. Dynamics the geometry of behavior: Part One: Periodic behavior. Aerial
 Press, Santa Cruz, CA, 1982.
- 1073 [53] Skinner, Stephen. *Sacred geometry: deciphering the code*. Sterling Publishing Company, Inc., 2009.
- 1074 [54] Schroeder, M., *Fractals, chaos, power laws, Minutes from an infinite paradise,* W.H. Freeman and
 1075 Company, New York, 1991.
- 1076 [55] Thompson, D., *On growth and form*. Dover Publications, London, 1917.
- 1077 [56] Lotka, A.J., 1922. Contribution to the energetics of evolution. *Proceedings of the National Academy* 1078 of Science, 8, 147.
- 1079 [57] Lotka, A.J. 1925. *Elements of physical biology*. Reprinted by Dover in 1956 as *Elements of mathematical biology*.
- [58] Odum, H.T., *Environment, power and society for the 21st century: The hierarchy of energy*,
 Columbia University Press, New York, 2007.
- 1083 [59] Weaver, W., 1948. Science and complexity. *Scientific American.* (36), 536-544.
- 1084 [60] Jacobs, J., *The death and life of the great American cities*, Vintage Books a Division of Random
- 1085 House, New York, 1961.

- 1086 [61] Margulis, L., *Symbiotic planet: A new look at evolution*, Basic Books, New York, 1998.
- 1087 [62] Maturana, H., F. Varela, *The tree of knowledge*, Shambhala, Boston, 1987.
- [63] Pepper, S., World hypotheses: Prolegomena to systematic philosophy and a complete survey
 of metaphysics, University of California Press, Berkeley, 1946.
- [64] Jørgensen, S.E., B.D. Fath, S.N. Nielsen, F. Pulselli, D. Fiscus, S. Bastianoni. *Flourishing Within Limits to Growth: Following nature's way.* Earthscan Publisher, New York, 2015.
- 1092 [65] Acemoglu, D., J. Robinson, *Why nations fail*, Random House, New York, 2012.
- [66] Kharrazi A., Rovenskaya, E., Fath, B.D., Yarime, M., Kraines, S. Quantifying the sustainability of
 economic resource networks: An ecological information-based approach. *Ecological Economics* 90,
 177-186, 2013.
- [67] Vora, N., Fath, B.D., Khanna, V. An Information Theory Approach to Measure Trade Dependencies
 in U.S. Food-Energy-Water Nexus. *Environmental Science and Technology*, under revision.
- 1098 [68] Fiscus, D.A. Comparative network analysis toward characterization of systemic organization 1099 for human-environmental sustainability. *Ecological Modelling* 220(22), 3123-3132, 2009.
- [69] Fath, B.D., B.C. Patten, 1999. Review of the foundations of network environ analysis. *Ecosystems*, 2, 167–179.
- 1102
- 1103
- 1104 1105
- 1105

1107 APPENDIX A: Ecological/Energy Network Analysis

1108

1109 The aim of this appendix is to provide enough background to understand the main terminology,

1110 assumptions, and notation used in Ecological (Energy) Network Analysis (ENA). For a

1111 complete description of ENA methodology the reader is directed to the many papers on the topic

- 1112 (see e.g., [12, 16, 40, 43, 44, 69]). In every system, the interactions of compartments can be
- 1113 realized as a network of nodes and arcs. Consider a network with n compartments or nodes, in
- 1114 which the compartments can be represented as x_i , for i = 1 to n. The transaction of the

1115 energy/matter substance flowing from node i and node j is given by f_{ij} and can be arranged into a

1116 matrix **F** containing all pairwise flows in the network. In addition, these systems are open to

- 1117 receive new inputs and generate outputs. Those flows that cross the system boundary are labeled,
- 1118 z_i and y_i , for i = 1 to n, respectively. In this manner, we can find the total flow going through

any node as either the sum of all the flows into the node or all the flows out of the node (at steady-state these are equal).

1121

$$T_{i}^{in} = z_{i} + \sum_{j=1}^{n} f_{ji}$$
1122

$$T_{i}^{out} = y_{i} + \sum_{j=1}^{n} f_{ij}$$

1123 The total system through-flow (TST) is the sum of all the individual nodal flows, given by:

$$TST = \sum_{i=1}^{n} T_i$$

- 1125 The flows in the **F** matrix capture the direct transactions, but the methodology can be used to
- 1126 determine indirect flow paths and influences as well. First, we calculate a non-dimensional,
- 1127 output oriented flow intensity matrix, **B**, where $b_{ij}=f_{ij}/T_i$ (a symmetric input-oriented analysis is
- also possible). Ecological Network Analysis (ENA, see [69]) tells us that taking powers of this
- 1129 matrix gives the flow intensities along path lengths commensurate with the power, i.e., B^2 are
- 1130 two-step pathways, B^3 three-step, etc. Another fascinating discovery of ENA is that it is possible
- to simultaneously consider *all* powers in one term by summing the infinite series which
- 1132 converges to a composite matrix, we call, N, such that \sum_{∞}^{∞}

1133
$$N = \sum_{m=0}^{\infty} B^m = B^0 + B^1 + B^2 + B^3 + B^4 + \cdots$$

- 1134 The N matrix is termed the integral flow matrix because it sums or integrates the flow along the
- direct and all indirect pathways. These basic network building blocks of direct, indirect, and
 integral connectivity and matrix algebra are used to develop the specific metrics in regenerative
 economics.
- 1137 1138

1149

1139 The application of ecological network analysis that uses an information-theory based approach in

1140 principle 6 utilizes three key factors of any system [12]: 1) the fraction of material or energy that

an ecosystem distributes in an *efficient* manner (Ascendency (A)); 2) the maximum potential a

1142 system has to achieve further development (Developmental Capacity (C); and 3) the array of

1143 useful parallel pathways for exchange (Resilience (R)). Each property can be quantified from

1144 the flow data described above as follow:

1145
$$\boldsymbol{A} = \sum_{i,j} F_{ij} \log \left(\frac{F_{ij} - F_{ij}}{F_{i} - F_{ij}} \right) \qquad \boldsymbol{C} = -\sum_{i,j} F_{ij} \log \left(\frac{F_{ij}}{F_{ij}} \right)$$

1146
$$\mathbf{R} = \sum_{i=1}^{n} \sum_{j=1}^{n} (F_{ij}) \log \left(\frac{F_{ij}^2}{\sum_{j=1}^{n} F_{ij} \sum_{i=1}^{n} F_{ij}} \right)$$

1147 The Window Vitality measures a network's degree of organization as $\alpha = \frac{A}{C}$. Systemic

1148 Robustness is measured as:

$$Robustness = -a \log a$$

1150 A healthy economy is presumed to maximize the robustness value, as is seen in ecosystems.