THE HELIOS STRATEGY: An Heretical View of the Potential Role of Solar Energy in the Future of a Small Planet

Jerome Martin Weingart Lawrence Berkeley Laboratory, University of California

RR-81-10 May 1981

Reprinted from *Technological Forecasting and Social Change*, volume 12(1978)

INTERNATIONAL INSTITUTE FOR APPLIED SYSTEMS ANALYSIS Laxenburg, Austria

Research Reports, which record research conducted at IIASA, are independently reviewed before publication. However, the views and opinions they express are not necessarily those of the Institute or the National Member Organizations that support it.

Reprinted form Technological Forecasting and Social Change 12: 273-315, 1978.

Copyright © 1977 The Woodlands, Woodlands, Texas 77380, USA.

All rights reserved. No part of this publication may be reproduced or transmitted in any form or by any means, electronic or mechanical, including photocopy, recording, or any information storage or retrieval system, without permission in writing from the copyright holder.

FOREWORD

In 1973, shortly after it was founded, the International Institute for Applied Systems Analysis embarked on a major study of energy supply and demand looking to the year 2030 and beyond. The central findings of this program have now been published: The Energy Systems Program Group of IIASA, Wolf Häfele, Program Leader, *Energy in a Finite World: Volume I. Paths to a Sustainable Future; Volume II. A Global Systems Analysis*, Ballinger, Cambridge, Massachusetts, USA, 1981.

This work began with the idea of understanding, from an optimistic point of view, various models of energy supply by stretching them to their physical limits. There are, of course, many nontechnical constraints that prevail and, indeed, act as determinants of what will happen — but our idea was to understand what would be foreclosed when such substantive opportunities are not permitted to materialize. From this point of view we looked into coal, nuclear, solar, and renewable sources of energy supply.

Jerome Weingart's contributions to this approach early in our energy program's work were major. He applied its concept in a study of the features and potential of solar power, and his results had a strong influence on the thinking of the energy program's workers.

The paper reproduced here reports the findings of Dr. Weingart's work on solar energy for us. It was first presented publicly at the 1977 Alternatives to Growth Conference at Woodlands, Texas, sponsored by the Woodlands Conference, where it won the \$10,000 Mitchell Prize. We are indebted to the Woodlands Conference for permission to reprint it.

Readers interested in a comprehensive list of publications supporting the findings of IIASA's Energy Systems Program will find it in the second of the two volumes cited above. A selected list of the more important items appears at the end of this report.

WOLF HÄFELE Leader Energy Systems Program



The Helios Strategy: An Heretical View of the Potential Role of Solar Energy in the Future of a Small Planet

JEROME MARTIN WEINGART

Editor's Note

In a previous issue (Vol. 12, No. 1), we presented one of the papers awarded the \$10,000 Mitchell Prize at the October 1977 "Alternatives to Growth" Conference at The Woodlands, Texas. We have the privilege in this issue to offer our readers another of the prize winners, Jerome Weingart's "The Helios Strategy." I am sure they will agree that the honor was richly deserved.

ABSTRACT

Over the next hundred years there must be a worldwide transition from reliance on fossil fuels to the use of some combination of long-term and abundant primary sources for the production of heat, electricity, and synthetic fuels. The rate at which such options can be developed and employed, as well as the maximum rate at which they can provide energy at a sustained rate, will place important constraints on the rate and limits to growth of other human activities. It is generally argued that only the fission option, in the form of the fast-breeder and high-temperature reactors, can provide the energy required for a livable world, particularly if this means a world of 10 billion people living at the present energy level of Western Europe. However, a careful examination indicates that the use of solar energy, through a menu of technological options, can provide the needs of a world at this scale of energy use, and that this can be accomplished within the constraints of land availability and requirements for energy, materials, and labor. No scientific breakthroughs are required, although a number of these would be helpful, but very substantial engineering advances are required, and the transition to such a world-wide system would take no less than a century. However, the feasibility of such large-scale use of solar energy will substantially alter those aspects of the "limits to growth" discussions in which future growth strategies are constrained by available and acceptable energy alternatives. This paper outlines a global solar-energy system considered feasible for more than 10 billion people living at 5 kW per capita.

Energy, Well-Being, and the Transition to a Post-fossil Fuel World

Energy is a central issue in present discussions of the "limits to growth." In much of the world, the growing disparity between rich and poor is closely related to a gap in the amount and thermodynamic quality of available energy and the efficiency with which it is used [9, 36]. One dilemma is that modern technology and abundant energy, which together could help to erase much of this disparity, constitute in their use a major source of environmental disruption [35]. A great challenge to our technological and social ingenuity

JEROME MARTIN WEINGART is the Head of Scientific Communications at the International Institute for Applied Systems Analysis, Laxenburg, Austria.

This paper was presented at the 1977 Alternatives to Growth conference held at The Woodlands, Texas. An edited version will appear in Dennis Meadows and Marion McCollom, Eds., *Alternatives to Growth—II*, Ballinger Publishing Co., Cambridge, Mass., 1978.

TA	BI	Æ	1

Present	World	Use	and	Reserves	of Traditional	Fossil
	and	Rene	wab	le Energy	Resources	

	$TW(th)^a$	TW(th)-year
Oil and natural gas ^b	5.3	400-800
Coal ^c	2.3	2000 ^b
Hydropower	0.6	renewable
Wood ^d	0.3-1	renewable

 a 1 TW = 10¹² W.

^b Secondary and tertiary recovery possibilities not adequately included in these estimates.

 $^{c}WAES: \sim 1/5$ of all coal in place assumed ultimately recoverable. (WAES is an abbreviation for Workshop on Alternative Energy Strategies; see Wilson, [78]).

^d Primarily noncommercial uses.

will be the navigation of the transition to a world in which we can operate well within the carrying capacity of natural systems and at the same time extend justice, equity, and a first-class environment to all.

The momentum in world population growth, the aspirations of the developing world, and the continuing (but probably slower) future growth of the industrialized world suggest an almost inevitable increase in global energy use over the coming century. Present consumption (Table 1) of primary energy resources is 8 TW(th), of which 4 TW(th) comes from oil and almost 2 TW(th) is from natural gas $[1 \text{ TW} = 10^{12} \text{ W}]$. Growth in primary energy use at an average rate of 2% per year would result in a demand for 22 TW(th) in 50 years and 60 TW(th) in 100 years (Table 2); extreme reduction to 0.9% per year leads to 13 TW(th) demand by 2027 and 20 TW in 2077. This 20 TW(th) might correspond to a

TABLE 2

Present Situation and	I Three Scenarios for	Growth of Total Primar	y Energy Production
-----------------------	-----------------------	-------------------------------	---------------------

		Projected world	energy dema	nd ^a Scenarios	for 2077
Scenario	Growth rate	2027	2077	World population	Per capita energy use [kW(th)]
1. Low	0.9%	13	20	6 × 10 ⁹	3.3
2. Medium	2.0%	22	58	10×10^{9}	6.0
3. High	3.3%	41	200	20×10^9	10.0
				19	77
Present situation	^b 5% (2.0%)		8	4×10^{9}	2.0

^a Terawatt (th) rate of mobilization of primary sources in thermal equivalent terms.

^b The higher growth rate has prevailed over the past several decades; long-term average for past 150 years, including use of wood, is 2%.

		Charact	eristic time	(years) at v	arious grow	th rates
Resource ^b	Reserves TW(th)-year	0%	1%	2%	3%	4%
Oil and gas	400-800	50	41	35	31	27
		100	69	55	46	40
Coal	2000^{c}	250	125	90	71	60
Oil, gas, and coal	~3000	375	156	107	84	69

Characteristic Time^a to Exhaust Known Fossil Resources

 ${}^{a}T = g^{-1} \ln [1 + Rg/P_{0}]$, where $g = \text{growth rate}; R = \text{reserves in TW(th)-year}; P_{0} = 8 \text{ TW(h)};$ $P(t) = \text{rate of primary energy consumption (assumed exponential)} = P_{0} \exp(gt).$

^b WAES [72].

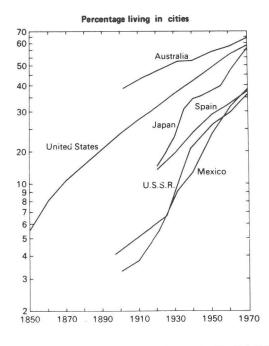
^c Twenty percent of total in-place coal reserves (10,000 TW(th)-year) assumed recoverable.

world of a stable population of 6 billion and a per capita energy use of 3.3 kW(th). If annual growth could be sustained at 3.3%, less than the 5% of the past five decades, demand would be 200 TW(th) by 2077—the technological optimist's fantasy of a world of 20 billion people living at the present U.S. per capita energy-consumption level.

Realizing even the most modest growth scenario will be complicated by increasing prices, a peak in production around 1990 and resource depletion in the coming half century for oil and natural gas [71]. The far greater amounts of coal (Table 3) geologically in place, even if they could be fully mobilized, would be exhausted in roughly a century. More realistic estimates [29] suggest that as little as 15–25% of this geophysical reserve can actually be used. Over the coming century there must therefore be a transition from traditional fossil fuels to interim resources (expensive, nontraditional fossil fuels and uranium in nonbreeder reactors) and to long-term, large-scale sources (the fast-breeder reactor, fusion, geothermal energy and solar energy). Regardless of the eventual mix of energy sources and technologies, the secondary energy of the future will almost certainly be expensive by present standards, and its availability will be constrained by social [25, 26], environmental, economic [37], and possibly even technical factors, rather than resource availability. The rate and scale of this transition will vary from place to place, depending on the wealth, resources and industrial development of the region, but it will occur globally, and it will be essentially completed within a century or so.

This transition will be constrained by other evolutionary changes in the human environment. Over the past century the industrialized nations have experienced an unprecedented and seemingly inexorable demographic shift toward urbanization [17], with a quarter of all people and well over 50% of the population of most developed countries now living in cities of 100,000 or more (Fig. 1). Human settlements themselves are becoming increasingly complex, technological, dense, and spatially extensive [67]. Doxiadis and Papaioannou [20] argue that this trend will continue through the evolution (Fig. 2) of settlements such as the great urban "dynopoli" of Japan, Europe, and North America, and the final emergence of a global network of settlements of continental extent: "Ecumenopolis" (Figs. 3–6).

The infrastructures that provide water, energy, communications, and other services have also grown more complex and extended. In particular, large settlements increasingly require secondary energy forms of high energy density and high thermodynamic quality,



Courtesy of Scientific American, New York, N.Y.

Fig. 1. The demographic shift towards urbanization [17].

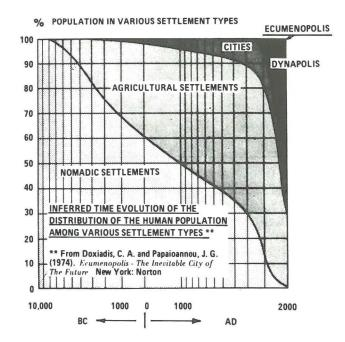


Fig. 2. Inferred time evolution of the distribution of the human population among various settlement types [20].



Courtesy of W.W. Norton & Company, Inc., New York, N.Y.

Fig. 3. Ecumenopolis 2100 [20].

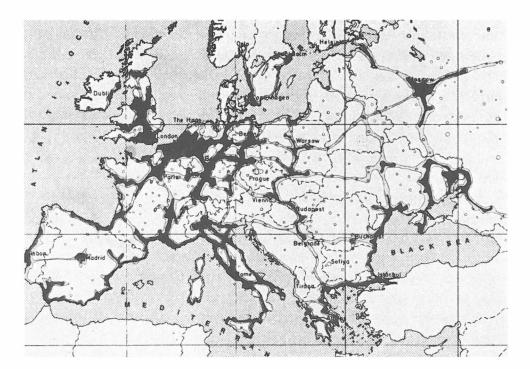


Fig. 4. Ecumenopolis 2100 [20].

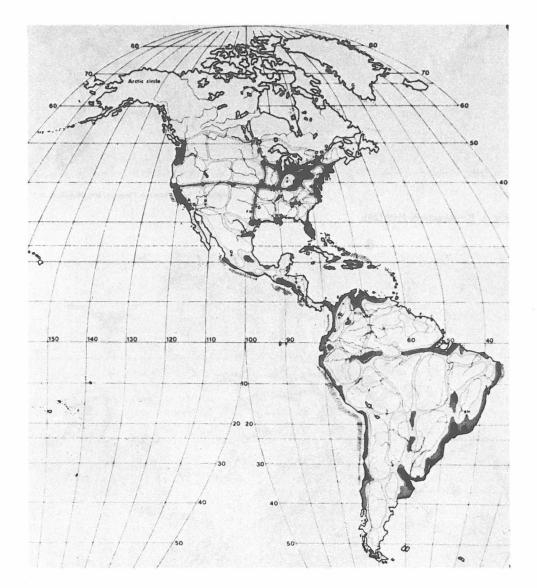


Fig. 5. Ecumenopolis 2100 [20].

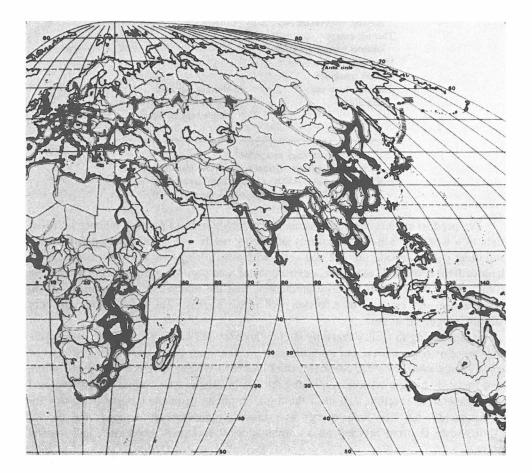


Fig. 6. Ecumenopolis 2100 [20].

amenable to economic and efficient transport and conversion. These are primarily electricity and gaseous and liquid fuels. Growing transportability of secondary energy (Table 4) permits correspondingly large units for conversion of primary energy to secondary forms [48] and at the same time allows the siting of these facilities, whether for social, environmental, economic, or logistic reasons, at considerable distances from major demand centers. Secondary energy networks also decouple primary energy sources from end use, facilitating the flexible evolution of a mix of new energy sources. This conjunction of urbanization, settlement evolution, and transition to secondary energy carriers requires that the interim and long-term energy forms, if they are to provide a substantial share of future energy needs, *must be converted on the necessary scale to these secondary carriers*.

TABLE	4
-------	---

Transportability of Secondary Energy $(km)^a$				
Mechanical energy (cables, compressed air)	1–10			
Thermal energy (district heating systems)	10-50			
Electricity ^b (bulk transport)	≤5000			
Chemical fuels and negentropy	5000 (gas pipeline) global (liquid fuels, negentropy as liquid air)			

^{*a*} Present technology except for ^{*b*}.

^bPresent average distance for bulk transport is

~100 km. Present HVDC transmission technology is

 \approx 3000 km (5000 km can be expected by the year 2000).

We need to explore the consequences of a transition from primary reliance on fossil fuels to a world in which the majority of energy needs will come from other sources. Important issues include the rate and scale with which long-term energy options can be deployed; the technical, economic, environmental, and social consequences of alternative technological strategies for energy production; and the manner in which constraints on ultimate use and the rate of diffusion will affect society. The implications are only partially perceived at best.

It is sobering to realize that only the fast breeder and harnessing the sun are technically more or less assured and also adequate to meet even the most modest of projected world energy needs over the coming century and beyond. Yet there is a widely prevailing view that only nuclear fission, combining the fast-breeder reactor with the light-water and high-temperature reactors, can meet the high, sustained demands thought necessary for the future [30, 63, 72]. Solar energy as a possible global energy source at the 10–100 TW(th) scale is often rejected on a combination of technical, economic, and logistic grounds.

Others [33, 43, 44, 56] argue that in the United States and other industrialized nations, energy demand can in fact decrease through a transition to more energy-efficient lifestyles and through rapid diffusion of solar and geothermal technologies employed on an individual scale much smaller than the integrated electrical and fuel networks of the

present. Still others [49] have suggested the possibility of a global solar-energy network. This wide divergence in viewpoints will persist for a very long time, reflecting substantial uncertainties in important economic, technical, social, and environmental aspects of various energy strategies, coupled with widely differing personal philosophical viewpoints.

Sunlight as a Global Energy Resource

I propose an alternative to the views that "small is beautiful" or "large is necessary"—one that is curiously compatible with either and appears resilient to the considerable uncertainties of the turbulent transitional era we have entered. Analysis suggests that sunlight could eventually be the primary and even exclusive source of heat, electricity, and synthetic fuels for the entire world, continuously and eternally on a scale (>100 TW) generally regarded possible only with fusion or with fission via the fast breeder (Table 5). It appears that this can be achieved through a global network of solar-conversion facilities coupled with appropriate energy-transport and storage systems, and that this is possible within acceptable constraints on energy payback time, capital investment, and available suitable land. The environmental and social consequences, though not negligible, appear far less problematical than those likely with fission [38] or (if ever available) fusion alternatives [31]. Most significantly, such a solar energy system has attributes that could facilitate a far safer, more stable world than seems possible with the fission options.

TABLE 5

Energy Production from Renewable and Large-Scale Energy Sources in the Asymptotic Phase

Source	Production rate TW(th)
Tidal	≪1
Geothermal	≈1-5
Fission (FBR)	>100
Fusion	>100
Solar:	
Indirect	10-20
Direct	>100

Naively, sunlight seems an ideal source of energy. The source itself is eternal and unchanging; the resource is globally distributed, not subject to embargo or depletion, and is of sufficient thermodynamic quality to produce at high efficiency the heat, electricity, and synthetic fuels required by a technologically advanced society. On the other hand, sunlight has characteristics that make it problematic to convert and use reliably and economically. Difficulties include the diurnal and seasonal cycles, the unpredictable effects of weather, the nonstorability of the energy in its primary form (photons), and the ''low'' power density of the direct radiation. A further difficulty is the lack of a practical technology for truly large-scale seasonal electricity storage.

Technically, but at a price, these difficulties can be resolved by a suitable network of solar energy conversion systems. (Some of the important characteristics of these are summarized in Table 6.) In an asymptotic state, this "network" could be a richly structured set of systems ranging from very small, localized units to very large complexes,

Resource	Technology	Efficiency ^a	Ground cover	Secondary energy	W(th)/m ² dedicated land, sea	W/m ² solar machine
Direct beam 7–8 kWhr/m ² -day 290–333 W/m ²	STEC	0.15-0.25	0.4–0.6	electricity	50-150	44-83(e) 130-250(th) ^b
200 000 mm	ST-H ₂	0.20-0.60	0.4-0.6	hydrogen	24-120	60-200(th)
Global radiation 2–6 kWh/m ² -day 83–250 W/m ²	solar heating	0.20-0.35	N/A	low-grade heat (<100°C)	N/A	20-90(th)
00 200 W/M	biomass (existing)	0.01-0.03	0.9	biomass, fuels	0.7–7	0.8-7.5(th) (cultivated area)
	new biomass, biochemical		0.8	fuels	3-30	4–40(th)
Global or direct	photovoltaic	0.10-0.25	0.4–0.9	electricity	10-216	8-80(e) 24-240(th)
Ocean thermal gradients	OTEC ^d	0.03	4 plants/ 10 ³ km ²	elec., fuels, lair	9(th) 3(e)	N/A
Wind	wind	0.60 (max.)	0.01-0.05	electricity	3-15(th) 1-5(e)	90(e) ^c

TA	B	LE	6

Secondary End	ergy Production	from Solar-Energy	Conversion Systems
---------------	-----------------	-------------------	--------------------

^a Conversion from the resource to secondary energy.

^b 1 kW(e) is assumed equivalent to 3 kW(th).

^cThe secondary energy production rate from wind machines will increase as the swept diameter of the machine increases. This example is for the 100 kW(e) U.S. wind turbine developed by NASA. It has a 38-m swept diameter and produces 100 kW(e) in a wind of 8 m/sec. Downstream spacing is assumed to be 10 blade diameters, adjacent spacing 2–10 diameters, depending on the directional variability of the wind.

^d 30 km²/100 MW(e).

producing electricity and synthetic fuels, with interconnection over thousands of kilometers. A richly articulated hierarchical structure, loosely analogous to a complex ecosystem, could provide a stability and resilience [39, 73] that may not be possible with other long-term options, which provide for energy conversion only at very large scales of production and system complexity. This global system would exhibit the following features:

- 1. Local use of solar-generated heat for space heating, water heating, and industrial processes where economically and logistically suitable.
- 2. Local and regional use of small-scale mechanical, electrical, and fuel-generating units, especially in developing countries.
- 3. Solar electric power plants of various sizes located throughout the world, primarily in sunny regions, interconnected through large integrated electric utility systems over distances up to several thousand kilometers.
- 4. Solar fuel generation units primarily in sunny regions and interconnected globally via pipeline and, for a few locations (Japan), by tanker (cryogenic or liquid fuel).

In particular, the large-scale generation of hydrogen and of liquid fuels would permit, through long-distance energy transport and seasonal energy storage, the complete decoupling in space and time of the solar source and energy needs. Liquid fuels such as methanol could be produced by combining the hydrogen with carbon from coal or directly from the atmosphere or ocean. Already electricity can be transmitted several thousand kilometers with low losses (5%) via high-voltage dc transmission, permitting the linking of geographically dispersed solar power plants within larger integrated electrical networks. This system integration of dispersed solar generating capacity can substantially increase the reliability of solar units relative to any one specific site [1, 65]. Hydrogen can be transported over continental distances of 5000 kilometers or more, with available or developable pipeline system technologies. Hydrogen, widely regarded as the gaseous energy carrier of the future [8, 68], can be used to run virtually all of the activities of an industrial society with only minor changes in technological infrastructure, and could become the universal medium to decouple primary energy sources from the end use. In fact, large-scale production of hydrogen coupled with the successful development of commercially interesting fuel cells could permit efficient production of electricity and heat on the scale required at or near the end user, possibly leading to the eventual disappearance of large-scale electric power plants and transmission lines. In any case, production of hydrogen or some other globally transportable synthetic fuel from solar and fission energy is essential if these are to emerge as global energy resources.

This simple picture has a certain internal consistency. First, for solar energy to provide a substantial fraction of world energy needs, the production of electricity and synthetic fuels is essential. Solar thermal techniques, including water and space heating as well as process heat, can displace at most 5-10% of the primary energy use in industrialized countries and are likely to displace even less in much of the tropical, semitropical, and arid parts of the developing world.

Second, the scale of future energy use, even in the most modest scenarios and using the most efficient of solar technologies, will require substantial land areas (Fig. 7). Yet in spite of competing pressures for land from increasing food demands, urbanization, and the needs for forests and the maintenance of ecological diversity, the arid sunny wastelands of the globe—some 20 million square kilometers—will remain essentially unused and potentially available for large-scale use, even in an ecumenopolis of 20 billion people [20].

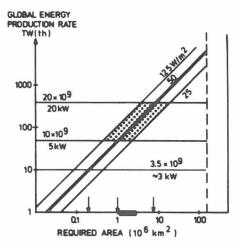


Fig. 7. Solar energy area requirements.

Third, the price of solar-derived energy will be (approximately) inversely proportional to the magnitude of the available solar resource. For direct conversion technologies, this means that the least expensive secondary energy production will be in the sunniest regions; for those technologies (solar thermal electricity, solar thermochemical production of hydrogen) that respond only to direct beam sunlight, location in arid, sunny regions will be essential.

Long-distance transport permits such a siting strategy. All of Europe is within practical high-voltage transmission distances of Portugal, Spain, and Turkey; in a few decades undersea cable from North Africa could also bring solar electricity to Europe. With the exception of Japan, which must be served by liquid fuels via tanker, virtually the entire world is within practical hydrogen pipeline transport distances (5000 km) of large regions of arid, sunny land.

Economic considerations also support such an approach. Under optimistic but not unreasonable assumptions, the production of hydrogen from sunlight by thermochemical conversion in desert regions would cost about \$40 per "barrel" (equivalent oil costs). Production using the same technology in Central Europe and climatically similar regions would cost approximately \$150 per barrel. However, 5000-km hydrogen transport using 48-in. pipeline would cost about \$3 per barrel [8, 19, 28] and the use of geophysical storage would add approximately \$1 per barrel (Fig. 8).

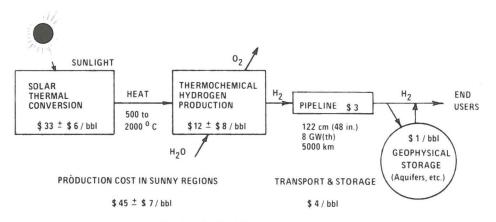


Fig. 8. Large-scale solar thermochemical fuel logistics. Both distributions taken as Gaussian; total uncertainty determined by convolution of the two distributions.

Hydrogen would be stored for short periods (up to several years) in aquifiers and for longer periods (decades to centuries) in natural formations including depleted oil and gas fields. In Europe the presently identified gaseous energy storage locations would permit storing up to several years of present Western European energy demands.

The asymptotic *mix* of solar technologies would depend in part on the required total rate of secondary energy production. The use of indirect forms of sunlight (hydropower, ocean thermal gradients, wind, and waves) appears limited to something on the order of a few tens of TW(th) at most (Table 7), and some argue that wind, waves, and OTEC combined are unlikely ever to contribute more than a few TW(th) [72]. Low-efficiency direct conversion, notably biomass production, may be limited to a few terrawatts because of competition with other land uses. Only the high-efficiency direct conversion options appear to have the potential for practical energy supply of 20–100 TW(th) or more, comparable with the potential from the fast breeder and fusion.

			1. A. 7. 5.
	Present use	Practical maximum	Physical maximum
Indirect forms:			
Hydropower	0.9	5	9
Wind		1-10	10
Waves	_	<1	1
Ocean currents		?	?
OTEC			
Near-shore		0.1	< 0.5
Deep ocean	_	1-10	≈100
Direct conversion:			
High efficiency direct			
conversion to electri	city		
and fuels		≈100	>100
Biomass			
(noncommercial)	0.3-1	<10	<100
Tidal:		≪1	3

Potential Scale of Solar Energy Conversion (TW(th))

A global transition to such a solar energy system, if it is possible, would require a century or more. Urbanization of the human population is expected to continue during this period and the fraction of the world population potentially served by such extensive technologically sophisticated energy networks would increase.

For Northern and Central Europe, economic considerations, the intensity of local land use and the long periods of little sunlight (especially direct beam radiation) mean that solar energy can be a significant energy option only if the electricity and fuels are made elsewhere. A solar development program could emerge in which these technologically advanced, but sun-poor nations in Europe form partnerships with sun-rich neighbors. For example, a technical and economic partnership between West Germany and Portugal for large-scale thermochemical hydrogen production, to be shipped throughout Europe and stored underground may be more sensible than an analogous nuclear-based relationship with Brazil. In such partnerships the industrialized nations would initially provide technological and managerial skills and investment capital, and the developing host regions would also obtain high-quality energy required for their development. Such a pattern of alliances, if proliferated globally, could provide far more equitable and useful transfer of capital and capabilities as well as a much greater opportunity for real development in the less developed countries (LDCs) than possible within the present international petroleum system or the present approach to the development of fission power systems.

Like nuclear power, giant solar technologies might appear to benefit primarily the urban areas, but unlike nuclear systems, many solar units can produce electricity and fuels with smaller units without substantial economic penalties. Small (tens to hundreds of kW) solar-powered Stirling generators for irrigation and electricity will cost almost the same per kW(e) (within present uncertainties) as 100 MW(e) central receiver systems STEC units [14].

Energy systems could be tailored to match the needs and structures of a wide variety of communities around the world. As communities grow in size, wealth and technical sophistication their energy systems could "organically" grow in adaptive response. The change would clearly be synergistic among the elements of increasing wealth, technical sophistication, and organizational capability. Such development might also be far more amenable to local control and management, even with growth and eventual coallescence of local systems into much larger systems, than would be possible with development "from the top down," the only option possible with energy technologies that have an inherently large unit size.

In fact, one authentic beauty of many solar options, since the individual units and systems can be quite small, is that they do not require sophisticated, complex organizations for installation and operation. Rural people have demonstrated enormous skill in maintaining automobiles. There is little doubt that with suitable training, these same people could maintain and service fairly complex solar technologies such as Stirling engine electric generators and electrolysis units. Photovoltaic elements would require even less sophistication for their use and maintenence. As the systems grew along with a village (if growth occurs and if literacy and wealth increase), the necessary human organizations could correspondingly grow in size, diversity, and capabilities. What is important about many of the solar options is not that they will be cheap (they won't be) or primitive (they will often require technological elegance in their design and construction), but that they can break the bind that advanced energy technologies can now be widely used only where there is already a complex and sophisticated technical and managerial infrastructure in place. However, the introduction and diffusion of such technologies on a useful scale throughout the developing world will require a sensitivity to cultural factors [57, 58] that has rarely characterized attempts of the industrialized nations to provide technical assistance to these regions.

Potentially of great importance in the developing world would be a solar cooking system in which solar generated heat could be stored in sealed, insulated, and portable units to permit cooking in the evening and indoors (lack of these possibilities doomed previous attempts at introducing solar cookers in developing regions). Why? Because there is now a tragic firewood crisis [21, 45] pervading much of the developing world. Not only are the costs (in labor, money, and suffering) great, but the extraordinary scale of deforestation is resulting in an irreversible loss of valuable topsoil through erosion. It is ironic that a problem of such massive dimensions is being addressed neither by the developing nations, who have not seemed able to effectively apply science to solving such problems [70] nor by the industrialized nations, who have yet to establish in partnership with the developing countries the energy analog of the international agricultural research centers.

A global solar-energy system would have important potential benefits and liabilities for mankind. The system itself would be structurally resilient to a variety of natural and sociopolitical upheavals. The enormous geographic and geopolitical diversity of similarly sunny locations would permit global dispersion of the production capacity, decreasing the possibility of embargo by any one bloc of nations. Since the resource is nondepletable, stopping operation of the conversion facilities would result in loss of revenue (but not in continued amortization costs). The economic incentives associated with keeping oil and gas in the ground won't exist. This will be especially true for electricity production, where real bulk storage is not yet possible. (However, an exception could arise from the possibility for pumping hydrogen into local storage fields rather than shipping it.) In addition, user nations such as Japan and most of Europe could develop several years of strategic stockpiles (underground hydrogen) over a period of several decades, permitting more flexibility in responding to energy production shortages than is now possible.

Large geopolitical disparities in distribution of the remaining fossil resources (espe-

THE HELIOS STRATEGY

cially coal), potential hydropower, and reserves of uranium could lead to increasing international conflict as the stress between energy demand and availability grows. While solar technologies can provide no immediate relief, within a half century they could begin to provide a much more equitable distribution of needed energy, especially since the distribution of sunshine is so much more uniform than for these other resources. Also, the possibility for facilitating the rise of a new kind of rural society in a manner that seems impossible with nuclear sources is an exciting prospect.

The construction of such a system and its maintenance and operation would be the largest and most daring activity of mankind, and would not be without considerable difficulties—technical, economic, cultural, and environmental. But in terms of the scale of energy production that will ultimately be required even in the most modest growth scenarios, we must be willing to consider this route since we have only two options that we can more or less count on—the fast breeder reactor and the sun.

Technical and Economic Basis

The development of most potentially important solar technologies is just beginning; present activities are emphasizing "hard," complex, and perhaps inelegant technologies because they are closest to our other industrial and engineering capabilities. However, progress is rapid and basic research, though still inadequately supported, is opening entire new possibilities, particularly in solid-state and photobiochemical conversion processes. The purpose of the following section is an attempt to establish the plausibility of solar-derived energy production in the range of 10–100 TW(th), not to prove its inevitability.

Economic judgements are difficult to make since it may take nearly a century for some mix of solar technologies to make a substantial fractional impact on energy use. To compare an expensive but emerging technology with a cheap and disappearing one (oil and gas) is inappropriate; the economics of solar technologies should be compared with those of the other energy sources that will also be available on a large scale during the same period—fusion and the fast-breeder reactor. Uncertainties in the technical and economic characteristics of these, plus the possible societal reactions, make it impossible to identify any one option as the preferred path. In fact, a diversity of options constitutes a vital insurance policy against future uncertainties. Caputo and Truscello [13] have shown that a modest difference in effective discount rates (Table 8) in favor of solar technologies would result in solar thermal electricity and the fast breeder reactor having essentially

TABLE 8

Escalation	n Rates Used in Ca	apital Cost Projec	tions (%)
	5% Ger	neral price inflation	assumed
	1975-1980	1980-1990	1990-2000
Upper limit—bro	oad but decreasing	social resistance	
Nuclear	17	13	10.75
Coal	15	12	10.0
Lower limit-lo	ng-term projected r	ates adopted imme	diately
Nuclear	10.75	10.75	10.75
Coal	10.0	10.0	10.0
Solar-assumed	to be socially acce	ptable	
	6.2	6.2	62

Source: Caputo [13].

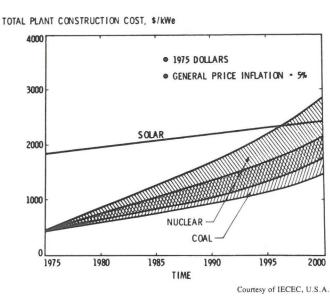


Fig. 9. Projections of capital costs for solar, nuclear, and coal power plants [13].

comparable costs (Fig. 9) by the year 2000. Again, this cannot be proven, but it again demonstrates the difficulties in attempting to identify an optimal energy system path into the future, *even* if direct costs were the only criterion.

THE SOLAR RESOURCE

Sunlight appears directly as radiant energy (both focusable and diffuse) and indirectly as wind, waves, ocean currents, thermal gradients in the tropical oceans, and the hydrological cycle. The high thermodynamic quality of direct radiation (Fig. 10), even after

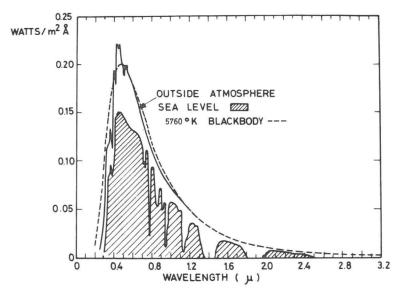


Fig. 10. Spectral distribution of solar radiation in space and at sea level.

passing through the atmosphere, permits the generation of heat at temperatures over the entire range required by industrial society (Fig. 11).

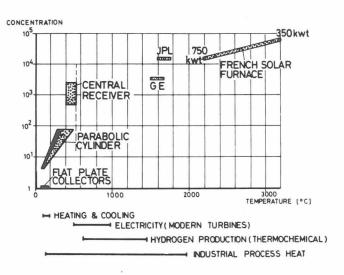


Fig. 11. Temperature/concentration regimes for solar/thermal devices.

Solar radiation is not strictly an energy resource, to be mined like fossil fuels or uranium, but is a power resource; it must be used when available (Table 9). It is incident at the top of the atmosphere at 1.4 kW/m² and rarely exceeds 1 kW/m² at the surface of the earth. Availability varies substantially from one place to another, with daily and seasonal variations superimposed on the weather. Radiant energy received at the ground averages (24 hr) 80–250 W/m², characteristic of Northern European and sunny, arid regions respectively. At normal incidence, the average direct beam or focusable radiation is as high as

TA	DI	F	0
IA	DL	IC	>

The solar constant	1353 W/m ²	
Effective radiation temperature of the sun	5760 K	
Maximum direct beam irradiation at sea level	$\sim 1000 \text{ W/m}^2$	
Region, irradiance	kWh/m²-day	W/m ² (average)
Tropics, deserts	5-6	210-250
Temperate zones (Annual	3-5	130-210
Less sunny regions (e.g. Northern Europe)	2–3	80-130
Average annual direct beam irradiance in sunny regions (Annual	7–8	290-330
Monthly average direct beam average horizonta	l) 5–10	210-420

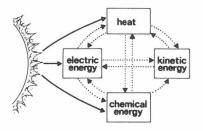


Fig. 12. Pathways for direct conversion of solar energy.

330 W/m² (continuous averaged power) in clear sky environments such as deserts, but falls to little more than 100 W/m² in much of central and northern Europe, where there is almost no direct radiation for many months in the winter. This direct beam radiation is central to the global scenarios presented here.

A SYSTEMS VIEW

Practical use of sunlight requires integrated energy systems incorporating energy conversion, storage, and transport [73]. There are two general possibilities—those that convert radiant solar energy directly and those that convert the various indirect manifestations of sunlight.

With wind, waves, and other indirect forms, the initial conversion stage will produce mechanical energy, which can be used to produce electricity, compressed and liquid air, and fuels. For direct conversion systems, the possibilities are even richer. A useful taxonomy of thermodynamic possibilities, based on the possible sequences of energy conversion contained in Fig. 12, is shown in Fig. 13, serving to distinguish the various possibilities.

In some cases, systems may be small and simple, such as a solar water heater which combines a solar collector with plumbing (energy transport), a storage tank, suitable pumps and controls, and an auxiliary heater. Increasing in size and complexity would be solar heating serving a large apartment complex, a 100-MW(e) solar power plant incorporating thermal storage, and an integrated electric utility system incorporating a mix of generation, storage, and transmission elements, including solar buildings and solar electric plants, and, a system of solar thermochemical hydrogen plants (Fig. 8) coupled globally to demand centers via pipeline and cryogenic tanker, with underground storage in suitable geological formations. Any evaluation of solar technologies must be in terms of the total required systems, not just the conversion elements.

THERMAL ENERGY

In the industrialized nations, 35-50% of all primary energy is used for low-grade end uses (<100°C), primarily space heating. Another 20–25% is for industrial process heat above 100°C [4]. In principle, some fraction of this market could be served by solar thermal technologies. The technology for solar water and space heating is now well established commercially in many countries [18]. Dozens of prototypes and thousands of commercial solar homes have been built or are under construction in the United States, and very rapid expansion of the industry is expected.

And yet the ultimate potential displacement of other forms of energy by solar thermal techniques is small. In new buildings, energy conserving and passive solar architecture

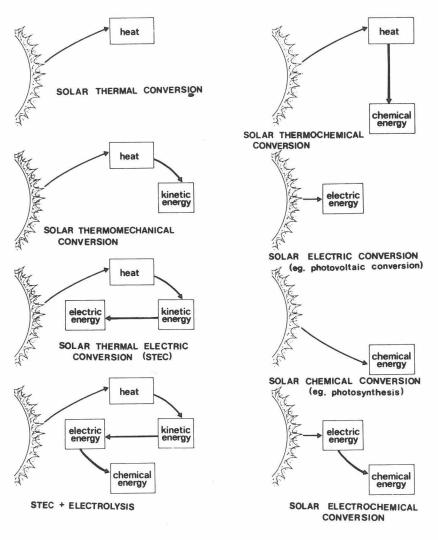


Fig. 13. Some thermodynamic classes of solar energy conversion.

[52] and energy-efficient heating and cooling systems are far more cost effective, often by a factor of 5–10 [27] than active solar heating and cooling. These measures can cut present residential energy demand (Table 10) by substantial factors (Table 11), almost to the point where a modest amount of solar heating can provide the entire residual demand, even in cold climates like Denmark. Even retrofitting of residential buildings is substantially cheaper (Table 12) than providing additional energy, whether by solar [61] or conventional means, and, unlike direct solar heating, does not aggravate the peak load problems of electric or gas utilities. Solar heating is essentially a mature commercial activity and seems unlikely to experience much cost reduction in the future. A possible exception, yet undemonstrated, might be the integration of solar energy systems elements into the systems building process [60] which has succeeded in a few European countries but is

	Dwelling type ^b	Thermal loss kW(th)-hr/year	System efficiency ^c	Fuel demand kW(th)-hr/year
United	SFD	25,600	0.63	40,000
States	MFD	16,900	0.63	26,800
West Germany	SFD	26,800	0.65	41,200
	MFD	15,400	0.65	23,700
Netherlands	All	15,000-20,000	0.55	27,000-36,000
Denmark	SFD	21,800	0.70	31,000
	MFD	13,600	0.75	18,100

Residential	Energy	Use in	Europe	and the	United	States ^a	
-------------	--------	--------	--------	---------	--------	---------------------	--

^aSource: WAES [71].

^bNote: SFD = "single family dwelling"; MFD = "multiple family dwelling."

^c System efficiency is for fossil-fuel conversion in the home. Efficiency of electric heat is considered 1 at end use; overall efficiency is approximately 0.33.

unlikely to be an option in the United States for many decades [6]. Today there are few places where active solar heating is competitive; in Central Europe the effective cost of solar heating is between \$5000 and \$10,000 per average thermal kilowatt (Table 13).

Independent of economic considerations are logistic problems. In much of the industrialized world over half the space heating is in urban areas where there is insufficient roof area for solar heating. Assuming that 50% of the remaining market could be penetrated by solar techniques (unlikely on economic grounds), and observing that the economically optimum solar heating systems supply 50–70% of total annual heating demand (itself only 30% or so of total energy demand), the ultimate displacement of other primary energy

TABLE 11

Annual Demand for Heat and Fuel for Various Houses^a

Building type	Thermal demand ^b	Fuel demand ^b
Average U.S. house	28,600	44,000
New house with present insulation practice	12,600-18,900	20,000-30,000
Easily achievable with cost-effective insulation practice	8,820-12,600	14,000-20,000
Achievable with strong conservation measures	4,400-6,300	7,000-10,000
Addition of solar space heat	0–3,000	0–5,000
"Zero-energy house" in Denmark	0	0

^aSource: WAES [71].

 b kW(th)-hr/year, system efficiency = 0.63 (fuel to useful heat).

			Cost to save	energy	
Conservation measure	Energy/year [kW(th)-hr]	Cost of measure [\$/kW(th)]	[\$/kW(th)-hr	[\$/GJ]	Energy use as fraction of original
Initial insulation R7 in walls	31,000		_	_	1.00
Reduce inside temp. from 22°C to 21°C	27,000	0	0	0	0.89
Install storm glazing	23,200	950	0.011	3.2	0.75
Install R19 ceiling insulation	19,400	921	0.011	3.1	0.63
Night setback in thermostat to 16°C	16,400	0	0	0	0.53

Energy-Conservation Measures-Costs and Energy Savings in a Typical U.S. House^a

^a 135-m² Single-family dwelling in New York State, 4800 degree days/year (heating):

Total investment	\$890.00
Annual energy savings	14,600 kW(th)-hr
Investment	\$520/kW(th) at 100% load factor
Equivalent cost of	0.006/kWh(th) =
Displaced energy	\$7.30/bbl heating oil combusted at 70% efficiency

forms by solar heating would be $(0.5) \times (0.50) \times (0.5-0.7) \times (0.3) = 3-4\%$. If energy conservation further decreases the total thermal energy demand of buildings by 50%, the potential is even smaller.

Similar constraints limit the possible use of high-temperature solar heat for industrial processes, although it is conceivable that new industries developed in sunny regions could explicitly use high-temperature solar heat, provided it can be competitive.

SOLAR THERMAL HYDROGEN

In principle, hydrogen can be produced at potentially interesting costs from solar (and nuclear) generated high-temperature heat (600–2500°C), although a thermochemical hydrogen production process amenable to large-scale commercial use has yet to be developed. However, over 10,000 possible thermodynamic cycles have been identified, and the efficiency of conversion from heat to hydrogen will be in the range of 30–90% [28], depending in part on the temperature of the reaction (550–2000°C). Advanced high-temperature reactors produce heat at 1000°C; the reactor for the now abandoned U.S. nuclear rocket program operated at 2500°C. High-efficiency conversion of sunlight to heat can be achieved at even higher temperatures using the solar central receiver technology (described below) or solar furnace systems similar to that at Odeillo, France.

Farbman [23] has carried out an extensive study of one process that has already been demonstrated by Westinghouse at the laboratory scale. The system is a hybrid electrolytic-thermochemical process for decomposing water. It is driven by helium as a high-temperature thermal exchange fluid, which can be produced by a high-temperature reactor or by a high-temperature solar-thermal system. Projected efficiencies (heat to chemical energy in the form of hydrogen) are as high as 60%. Farbman estimates that a

Solar-system cost ^a	
(\$/m ² collector)	\$250/m ²
Average insolation ^b	3-4 kWhr/m ² -day
Annual net utilization ^c	0.20-0.35
Fraction total heat require- ment supplied by solar ^d	0.70-0.50
\$/kW(th) average	\$4,300-\$10,000
$m^2/kW(th)_{average}$	17-40
Cost of solar heat at 10% fixed charge rate on solar equipment ^e	
\$/kWhr(th)	0.05-0.11
\$/kJ(th)	\$14-\$32
Parity cost of heating oil combusted at 65% efficiency (\$/bbl)	\$55-\$126
Present cost of heating oil, including local taxes	~\$30/bbl

Solar Space Heating: An Economic Example for Central Europe

 a Total costs of solar-specific equipment expressed in m^2 of solar collector; $250/m^2$ is at the low end of the spectrum of installed costs.

^b Typical of all of Central Europe [kWhr(th) useful heat per incident kWhr of sunshine].

^cExpected for range of climatic conditions in Central Europe; verified by many U.S. and European solar-heating experiments and simulation models.

^d Higher percentages supplied by solar heat correspond to *lower* total-system heat-utilization factors.

^e Actual fixed charge rates will be typically in the range of 10–20%; hence the solar heat costs derived here are conservatively low.

TABLE 14

R & D Costs and Commercialization Dates for Advanced Power Plant Designs in the USA

System	Date commercial	R & D costs (billion \$)
Fluidized bed (coal)	1981	1.0
Coal-gas combined cycle	1984	1.5
Liquid metal fast breeder	1987	2.0 (FRG) 10.0 (USA)
High temperature gas cooled reactor	ʻ1984	1.5
Central receiver solar electric	1990	1.0

\$/kW(th) ^a	Reference
2050	Jet propulsion laboratory (1975)
1500	McDonnell (1975)
1840	Martin (1975)
1700	Black & Veatch (1977)
1170	Smith (1976)

Cost Estimates for Production of High Temperature Heat (>600°C) by Solar Central Receiver Systems

^a Adjusted to 100% load factor.

commercial prototype pilot plant could be operational in less than a decade, with development costs below \$100 million. By comparison (Table 14), development costs [14] for the high-temperature gas-cooled reactor, synthetic natural gas production, and the central receiver solar thermal electric power plant are all in the range of one billion dollars, with even higher development costs for the fast-breeder reactor.

Unfortunately, no country is *aggressively* pursuing the development of such processes, in spite of their potential significance. The research that has been carried out and present cost estimates for high-temperature solar thermal generation suggest that solar thermochemical hydrogen produced in sunny clear-sky regions could be produced at a cost in the range of \$40 to \$100 per barrel of oil equivalent (Tables 15 and 16). Although this may seem excessive, it is important to realize that the present prices (before taxes) of refined petroleum-based fuels such as gasoline are *already* on the order of \$20 per barrel.

SYNTHETIC LIQUID FUELS

Gaseous fuels are not enough; high-quality liquid fuels will continue to be essential, especially for fueling vehicles and aircraft, and also are an alternative to the ocean-based transport of liquid hydrogen. Haefele [32] has proposed increasing by sixfold the efficiency with which the carbon atoms in fossil fuels (especially coal) are used by combining

TABLE 16

A Rough	Estimat	e—Econon	nics of	Solar
Thermoc	hemical	Hydrogen	Produ	ction

Subsystem	\$/kW(th) ^a
Solar thermal	1650 ± 300
Thermal hydrogen	600 ± 400
TOTAL COSTS	2250 ± 350

^{*a*} At 100% effective load factor, FCR = 0.10 \$2250 \pm 350/kW(H₂) \rightarrow \$44 \pm 7/° 'bbl''. Gasoline without taxes: \$20 to \$40/bbl. coal and nuclear and/or solar-derived hydrogen to create methanol. An alternative process, which permits the production of methanol or similar high-quality carbonaceous fuels from hydrogen, is the catalytic recombination of hydrogen with carbon dioxide extracted directly from the atmosphere or oceans. A recent study [64] indicates that such a process operating at high efficiency is technically feasible and may be economically attractive.

SOLAR THERMAL ELECTRICITY

Direct-beam sunlight can be converted to electricity at high efficiency (17–25%) using a thermal/mechanical cycle. The purely technical feasibility of such conversion (although at lower efficiencies) has been established ever since the invention of the practical electrical generator, which could have been coupled with a solar-driven heat engine almost a century ago. However, the development of efficient and reliable solar electric power plants suitable for integration with modern electric grids was initiated only 5 years ago. Already a variety of small systems in the 1–100-kW range are commercially available. Technologies that will lead to solar power plants as large as several hundred MW(e) are already well under development in the United States, Europe, and Japan. A 400-kW(th) prototype is in operation in Georgia (U.S.A.), and a 5-MW(th) solar test facility is nearing completion in New Mexico. Within the coming decade, perhaps half a dozen or more large-scale prototype systems will be constructed setting the stage for possible commercialization in the 1990s (Table 17).

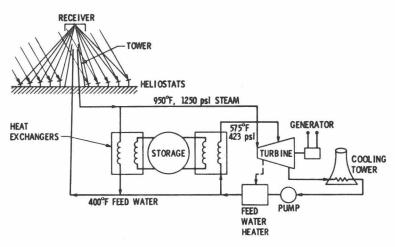
Facility	Location	Capacity	Completion	Sponsors ^b
Solar furnace	Odeillo, France	1.0 MW(th)	1969	CNRS
Solar thermal test facility	Albuquerque, New Mexico (U.S.A.)	5.0 MW(th)	1978	ERDA
Central receiver (steam cycle)	Genoa, Italy	0.1 MW(e)	mid-1960s	Prof. Francia
Solar thermal central receiver test facility	Georgia Institute of Technology, Atlanta, Georgia (U.S.A.)	0.4 MW(th)	1977	ERDA
Central receiver, steam cycle	Southern France	2.0 MW(e) ^a	1980	CNRS
Central receiver, steam cycle	Barstow, California (U.S.A.)	10.0 MW(e)	1981 ^a	ERDA, SCE, LADWP
Distributed system, steam cycle	(to be determined)	10.0 MW(e)	1982 ^{<i>a</i>}	ERDA
Central receiver, steam cycle	Southwest U.S.A.	100.0 MW(e)	1985 ^a	ERDA
Distributed system, steam cycle	Southwest U.S.A.	100.0 MW(e)	1985 ^a	ERDA
Central receiver gas turbine hybrid with fossil fuel backup	Southwest U.S.A.	2.0 MW(e)	1981 ^a	EPRI
Central receiver	Spain	1.0 MW(e)	1980	European Community

TABLE 17

Constructed, Planned, or Contemplated Central Receiver and Distributed Solar Thermal Electric Facilities

^a Approximate.


^bCNRS = Centre National de la Recherche Scientifique (France); ERDA = Energy Research and Development Administration (U.S.A.); SCE = Southern California Edison Company (U.S.A.); LADWP = Los Angeles Department of Water and Power (U.S.A.); EPRI = Electric Power Research Institute (U.S.A.).



Courtesy of NASA Jet Propulsion Lab, C.I.T., Pasadena, Calif.

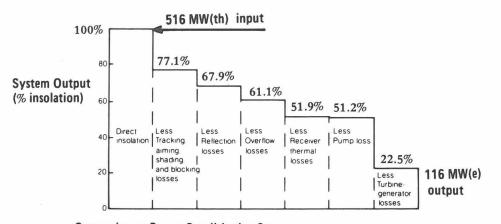
Fig. 14. Central receiver solar thermal electric power plant [13].

No approach has emerged as clearly superior, but present emphasis for large plants is on the "central receiver" system (Fig. 14). In this design (Fig. 15), direct sunlight is reflected from a field of movable mirrors ("heliostats") and focused on an absorber mounted atop a high tower, producing superheated steam or hot gases to drive turbines. Thermal storage is used to buffer the turbines against rapid changes in sunlight, and



Courtesy EPRI, Palo Alto, Calif.

Fig. 15. 60 MW(e) open cycle gas turbine solar electric plant.



Conversion or Power Conditioning Stages

Courtesy EPRI, Palo Alto, Calif.

Fig. 16. Calculated performance of a closed Brayton cycle (helium) solar thermal electric power plant (calculated at summer solstice for Inyokern, Calif., U.S.A.).

additional thermal, electrical, or mechanical storage or hybrid operation (combustion of fossil fuels) can provide additional reliability and extended operation, even into the base load regime. A 100-MW(e) plant in a sunny region would operate six to eight hours per day at full capacity and would require approximately 15,000 heliostats, each with a reflecting surface area of 35 m² and a central tower approximately 260 m in height. To avoid shading and blocking of adjacent heliostats, the 0.5 km² of total reflecting surface plus the tower and associated facilities would occupy a region of approximately 1.2 km². Net conversion efficiency for these plants will be in the range of 17-25% (Fig. 16).

First-generation designs using steam turbines and second-generation systems using high-temperature gas turbines are under development. Open-cycle gas turbines have the advantage that no cooling water is required, which is a crucial consideration for most arid regions of the world.

Although an extensive engineering effort is necessary for the evolution to commercial solar plants, virtually every component is commercially available or can be developed with well-understood applications of present technology. Engineering problems as-

$kW(e)^a$	Reference
2700	JPL (1975)
2100	McDonnell (1975)
2700	Martin (1975)
2260	Black & Veatch (1975)
1610	O. Smith (1976)

TABLE 18 STEC Total Cost Estimates

^{*a*}Load factor = 0.5; 1977 dollars; direct costs \times 1.5 = total costs, central receiver system.

Estimated Cost	Components for	Recent	Central	Receiver	STEC	Power-Plant	Designs
-----------------------	-----------------------	--------	---------	----------	------	--------------------	---------

		•						0	
Cost component"	JPL (1)	McD (2)	Martin (3)	B & V/ EPRI (4)	B & V/ EPRI (5)	SMITH (6)	CSU (7)	ANSALDO MBB (8)	JPL (9)
		in increase and an							
Land and site									
preparation	10		115	27	10	11	33		6.5
Structures and		32							
facilities				110			_	3300	—
Heliostats and									
collectors	935	678	760	1933	620	616	185		1458
Absorber/receiver	230	143	180	658	348	99	23	560	
Boiler plant			182		N/A				250
Turbine plant		230	83	145	262	200	74	1000	
Electric plant	250							600	
Misc. plant									
equipment		5		98	52	10	5		268
Condensor and									
cooling			61	98	N/A		23		
Storage	122	122	169	127	7	60	170	(none)	122
Direct costs	1547	1210	1550	3196	1299	996	513	5460	2104
Indirect costs									
(50%)	773	605	775	1598	650	498	257	2730	1052
IDC of originator	(551)		_	(700)	(364)	(326)	(60)	(300)	(760)
Total direct and				×					
indirect costs									
\$/KW(e)	2320	1815	2325	4794	1950	1494	770	8190	3156
(year estimated)	(75)	(75)	(75)	(75)	(75)	(76)	(73)	(76)	(75)
Total direct and	(,	1		()	()				(,
indirect costs									
updated to 1977	2700	2100	2700	5560	2260	1610	1050	8850	3550
Plant rating in									
MW(e)	100	100	100	50	50	100	161	1.0	100
Cycle	steam	steam	steam	steam	open	steam	steam	steam	steam
124					brayton				
Cooling	dry	wet	dry	dry	direct	pond	wet	wet or	wet
-								dry	
Storage (hr)	4.2	4		6	weeks	6	2	0	4.2

" All costs in \$/kW(e) rated.

sociated with high-intensity solar-radiation absorbers operating under rapidly changing high-temperature conditions are being solved, and for the heliostats and thermal storage elements, many designs are being explored in parallel to determine the most economic approaches.

Expected commercial costs (1977\$) for the large systems (Tables 18 and 19), based on many detailed engineering studies, are $$2440 \pm 300 per kW(e) at 0.5 load factor, corresponding to a busbar electricity cost of \$0.08 per kW(e)-hr (at a fixed charge rate of 0.15). While even the best of engineering cost estimates tend to underestimate actual production costs, these suggest that the possibilities are good that STEC power plants will be competitive, especially in the intermediate load regime, with alternatives by the end of this century. This may be especially important if social and environmental factors con-

Cost component	Cost (mills/kW(e)-h)		
±800 kV DC			
high voltage transmission			
3000 km	5		
5500 km	7		
8000 km	10		
STEC electricity production	70-100 (deserts)		
[\$2000-\$3000/kW(e), 0.5 load			
factor, 0.15 FCR]	200-300 (Central Europe		

Production and Transmission of Solar Thermal Electricity

tinue to drive up the price of fission and coal systems faster than the increase in costs for otherwise similar technologies and industrial processes.

As in the case of solar thermochemical hydrogen production and transport, the costs of production of electricity from STEC plants in *optimum arid sunny regions* exceeds long distance HVDC transport costs by a factor of 10 (Table 20).

PHOTOVOLTAICS

High-efficiency direct conversion of sunlight to electricity by solid-state means is potentially one of the most important solar technologies, both for developing and industrialized countries. With suitably prepared thin layers of silicon or thin films (Fig. 17) of other semiconductor materials, conversion efficiencies of 10% to over 20% have been achieved. With concentrating optics the size of the photovoltaic device is substantially reduced for a specific output, and even higher efficiencies can be achieved (Table 21). Photovoltaic units have no moving parts and require virtually no advanced skills in their maintenance (cleaning); they are noiseless and pollution-free, which means they can be used anywhere, and they are equally responsive to direct and diffuse radiation. There are no fundamental materials limitations on silicon, and with the use of high optical concentration, even known limited resources of Ga correspond to 100 TW(th). The arrays can be used on virtually any scale, with modules of a few watts powering educational television sets in remote rural locations to large, integrated complexes of hundreds or even thousands of megawatts. The modularity of the arrays and of accompanying power conditioning and storage units permits the possibility of "microgrids" at the village and town scale, with the eventual possibility of growth and interlinking to form minigrids and larger systems. In LDCs this modularity permits the addition of generating capacity in a way that could match growth in local capabilities, resources and wealth, something not achievable in rural areas with large-scale nuclear and fossil-fuel plants. Perhaps most significant, the lifetime of certain photovoltaic elements, such as silicon, is measured in millenia, not decades. New techniques to assure effective sealing, such as integration of the silicon with a glass cover (already experimentally demonstrated) and protection against corrosion of metallic conductors must be commercially developed. Large-scale production may be similar to the present production of very complex multilayer planar structures-color film. As formidable as this seems, can anyone who has witnessed the development of instant color film and instant color motion picture film really question the possibility to develop a mass-produced, economically interesting photovoltaic array? With such a development




Photo: J. Weingart.

Fig. 17. Prototype thin film cadmium sulfide solar cell unit.

would come the extraordinary possibility of giving to tens and possibly hundreds of human generations a true energy dowry. Our present Western economic system, which discounts the value of most technology to negligible amounts in a matter of decades provides no useful way for us to evaluate such an unprecedented technological lifetime for an energy supply system.

The most commercially advanced photovoltaic unit is the silicon solar cell, originally developed for spacecraft applications. Spacecraft arrays cost roughly \$50,000 per peak kW(e). However, present costs of the terrestrial versions are already down to roughly \$5,000 per peak kW(e) (under maximum sunlight illumination), corresponding to \$15,000-\$25,000 per average kW(e). Further reduction to \$2,000 per peak kW(e) is expected within a few years, and the U.S. Dept. of Energy is aiming for \$500 per peak

TA	BL	Æ	21

Characteristics of Photovoltaic Conversion Units Under Intense Concentrated Illumination

Material	Concentration	Efficiency	Temp. (°C)	Cooling	Reference
GaAs/GaAlAs	500-1800	0.20	<50	Forced	Varian (1975)
Silicon	1500	0.25	15	Forced	Chappel & White (1977)
Silicon	50	0.10	100	Passive	Sandia (1976)
Silicon	300- 500	0.10	<50	Passive	RCA (1976)
Silicon	300-1500	0.20	20	Forced	Schwartz (1976)

Optical concentration	Array conversion efficiency	Tracking capability	\$/m² array	\$/m ² cell	\$/m ² structure	\$/kW(e) _{averag}
1	0.12	fixed, tilted	50		15	2200
1	0.12	E-W tracking	50		25	2000
1	0.05	fixed, tilted	20		15	2800
1	0.12	fixed, tilted	100		15	3800
1	0.12	E-W tracking	200		25	6000
1.5- 3	0.12	CPC fixed		50	30	1700
10 - 20	0.12	2-axis tracking		100	50	1500
20 - 50	0.12	2-axis tracking		500	50	1800
30 - 60	0.12	2-axis tracking		2,000	150	5300
40 - 90	0.12	2-axis tracking		2,000	75	3000
60 -150	0.15	2-axis tracking		2,000	50	1600
300 -600	0.18	2-axis tracking		20,000	75	2000

T	A	B	L	E	22

Estimated Photovoltaic Array Subsystem Costs

Note: \$2,000/kW(e)average at 0.10 fixed charge rate; \$0.023/kWh(e).

" Sandia (1976). System assumed to operate in Albuquerque, New Mexico (U.S.A.).

^b "CPC" = Compound parabolic concentrator. (Winston, 1976).

^c U.S. Dollars, late 1975.

kW(e) by 1985. The present emphasis in the U.S. photovoltaics program is on the achievement of continued reduction of costs of silicon photovoltaics through industrial development stimulated by large government purchases of solar cell modules. These cost breakthroughs (projected in part on the basis of an erroneous comparison of the per unit transistor function cost trends within the semiconductor industry) may not be attainable, and a much more aggressive parallel research and development program on other approaches is called for.

One important breakthrough in industrial production of single-crystal silicon suitable for high-efficiency solar cells is the process for continuous growth of single crystal ribbons of silicon by the Mobil-Tyco Solar Energy Corporation. The eventual price of complete photovoltaic arrays is estimated to lie in the range of \$400-\$600 per peak kW(e) or \$1,200-\$1,800 per average kW(e), depending on local sunlight conditions (Table 22). Full system costs, including storage, transmission and power conditioning, labor, and indirect costs suggest photovoltaic power plants would be roughly \$2,000-\$6,000 per average kilowatt. We can also imagine the production of completely integrated, thin sheets of weather-proof high-efficiency thin-film conversion elements, which could be stretched on light-weight, but highly rigid space frames; here perhaps the possibility is for costs below \$1,000 per average kW(e).

Recent advances in electrochemistry [46] have indicated the possibility of a highefficiency photoelectrochemical cell as an alternative to the photovoltaic cell. These new devices, in the experimental stage, make possible *in situ* energy storage as well as conversion and can, in principle, resolve the very thorny problem that electricity storage will be required in association with photovoltaic conversion for any commercial electric applications.

TA	BL	Æ	23

Biomass Energy Yields of Selected Plant Species

Species	t/ha-yr	10 ⁸ kJ/ha-yr	W(th)/m ²	Conversion efficiency (%) ^a
Corn	20	3.5	1.1	0.5
Sorghum	70	12.2	3.9	1.9
Water Hyacinth	36	6.3	2.0	1.0
Sugar cane	30-110	5-20	1.6-6.4	0.8-3.5
Suban grass	36	6.3	2.0	1.0
Hybrid Poplar	18	3.1	1.0	0.5
American Sycamore	9	1.6	0.5	0.25
Eucalyptus	20-50	3.5-8.7	1.1-2.8	0.5-1.3
Fresh-water Algae	90	16	5.1	2.5

Source: Ahlich and Hinman, [2].

^a Average insolation of 5 kWh/m²-day = 210 W/m^2 .

BIOCONVERSION

Poole [55] has suggested that possibly as much as 10 TW(th) could be produced from bioconversion processes for human energy needs. Sweden is considering converting a fraction of its forest products industry to an energy industry, with expected favorable changes in balance of payments [42], and Brazil has embarked on an ambitious program to produce ethanol from sugarcane to displace gasoline for transportation.

Photosynthetically produced sugar and starch and hydrocarbons [11, 12] can be converted to useful, high-quality fuels by fermentation and other processes. However, the net productivity of the most efficient plants is low, with a maximum of 2-3% for such species as water hyacintn, sugarcane, and fresh-water algaes (Table 23). Subsequent conversion to useful high-quality fuels further lowers overall efficiency to 1-2%. Substantial land is required if photosynthetically derived fuels are to be used on a large scale. At least 5 million square kilometers would be needed for a sustained 20 TW(th) world, the lowest of the long-term energy-demand scenarios considered here. By comparison, 14 million square kilometers are now under cultivation for food production.

For many regions of the world biomass production has the advantage that it is a well-understood process and that fermentation, digestion, and other conversion processes can be extended to high-efficiency plant matter without major technological break-throughs. In addition, genetic engineering and research on the photosynthetic process may lead to plants especially developed for energy production. Since little research has been directed at the development of biological systems optimized for this purpose, we can speculate that strong research in this field could have important payoffs.

OCEAN THERMAL ELECTRIC CONVERSION (OTEC)

The energy contained in the thermal gradients of the tropical oceans (20°C over several hundred meters depth) could power low-temperature turbines to produce electricity, fuels, and liquid air on a very large scale. It is estimated that as much as 150 TW(th) could be produced with OTEC plants distributed over the entire oceans between \pm 20° of latitude. A "practical" upper limit of 1–10 TW(th) has been assumed here, with environmental and climatic impacts assumed to be limiting factors. However, this is only a rough

	Costs in \$/kW(e)		
Designer	Direct	Indirect ^a	Total
Carnegie Mellon University	2580	1290	3870
University of Massachusetts	2030	1020	3050
Solar Sea Power, Inc.	1800	900	2700
TRW Systems, Inc.	2450	1230	3680
Lockheed Missiles & Space	3057	1530	4590
Black & Veatch	2560	1280	3840

Estimated Capital Costs for OTEC Plants

Average = $3622 \pm 670 (1 \text{ S.D.})$. ^{*a*} 50% of direct.

guess, and the ultimate limits might be much higher; much more has to be known about the potential impacts of OTEC systems before a better bound can be estimated. For the moment, technical uncertainties, high projected energy production and transport costs as well as potentially problematic environmental effects raise serious questions about this option. Minimizing biofouling and overcoming the high costs of heat exchangers are significant remaining engineering challenges.

Engineering studies by TRW [66] and Lockheed [41], among others, indicate the technical feasibility of developing such plants. The average cost for six different engineering concepts is $3,600 \pm 700$ for the best locations (Table 24), and could easily be 50% higher for many other locations. Few suitable locations are within present practical undersea high-voltage electric transmission distances, and a liquid fuel transportable by ship must be developed if this option is to be strategically important. If this fuel were to be hydrogen, produced by electrolysis, the total costs of production, liquefaction, and cryotanker transport could be over one hundred dollars per "barrel" equivalent of oil (Table 25).

TABLE 25

Costs for Production and Liquefaction of Hydrogen OTEC Plants Using Electrolysis

Process	H ₂ Costs (\$/bbl)	
Electricity from OTEC (1)	45-180	
& H_2 by electrolysis (2)	12	
Liquefaction of H ₂	25-75	
6000 km cryotanker transport	3-8	
Landed cost	85-275	

 \$2000/kW(e), 0.9 LF, 0.10 FCR = \$45/bbl \$3600/kW(e), 0.8 LF, 0.15 FCR = \$180/bbl

(2) Electrolysis equipment at \$400/kW(H₂), 0.15 FCR

= \$12/bbl, remainder of costs from OTEC electricity

Т	A	R	IF	26	
	~	D.		20	

Present use	R	egion	Area (10 ⁶ km ²)	% Tota
Full use	Human	settlements	0.4	0.3
Full use	Arable I	and	13.0	8.8
Partial use	Pastures		21.3	14.3
Partial use	Forests		35.3	23.8
Usable	(but not	practical)	3.9	2.6
Unused	moun		62.1	41.8
	Uninhabited islands & polar regions		12.5	8.4
Total	Global l	and mass	148.5	100.0
Solar conversion	ı	8 TW	0.15	0.1
(Net production	rate	50 TW	1.0	0.7
= 50 W(th)/m	n ² land)	400 TW	8.0	5.4

Global Land U	Jse and Sola	r Energy	Conversion	Area	Requirements
----------------------	---------------------	----------	------------	------	--------------

Source: Doxiadis and Papaionnou [20].

Constraints

The global scenario sketched in this paper is subject to important constraints. Capital requirements may well exceed those for an equivalent scale of energy production based on the breeder, although the economic uncertainties associated with presently external considerations for nuclear power may change this. Also, the problems and costs of constructing large industrial facilities in arid lands cannot be overestimated; they may be as problematical and expensive as production and transport of oil from Alaska and coal from Siberia. The large network of transmission lines, storage facilities, and pipelines will also cause disruption of regions and will experience increasing social resistance in some parts of the world [26].

Requirements for land (and perhaps ocean) areas will be extensive (Table 26). However, considering that almost 10% of the world's land mass is under cultivation and another 14% is partially used pasture, it seems reasonable to consider conversion of 1% of arid, nonproductive regions to solar-energy "farming" [5% corresponds to 50–100 TW(th) primary energy conversion]. Depending on the classification chosen (Fig. 18), the arid regions of the world, including the deserts, comprise 22–30 million square kilometers of land, or roughly 15–20% of total land.

In the United States the total present energy demands could be provided from highefficiency solar-energy conversion systems sitting on less than 1% of the land (Table 27), compared with the 41% already committed to crops and grassland pasture. (For comparison, roads cover 1% of the continental U.S.). Even in Western Europe, where there is no Arizona, the present energy demand of France and Italy could be provided from highefficiency solar conversion systems on about 1% of the land and on 3% of the land in West Germany (Table 28). Economic considerations, rather than availability of land, drive the rationale for a continental ''helios strategy'' for Central Europe.

Similarly, requirements for steel and concrete and other materials will be enormous—construction of 50 TW(th) of solar thermochemical hydrogen and solar thermal electric units plus the associated energy transport and storage elements will require Percent Total Land

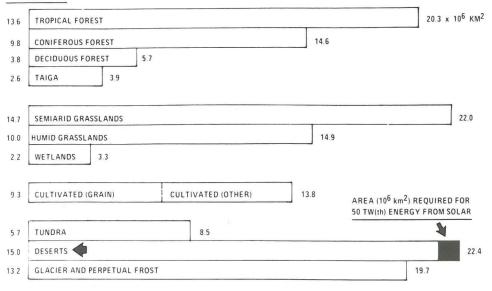


Fig. 18. Global land classification by vegetation [81].

TABLE 27

Region	$10^6 km^2$	% Total	m ² /capita
Continental	5.86	100.0	26,600
Cropland	.95	17.0	4,500
Grassland pasture	1.40	24.0	6,380
Woodland pasture	.16	2.7	718
Other woodland	.13	2.2	585
Farmsteads, roads	.07	1.2	319
Grazing land	.74	12.7	3,378
Forests	1.23	21.0	5,586
All other land	1.13	19.3	5,133
Solar electric ^a	.012	0.2	55
Solar fuels ^b	.038	0.64	170
Total solar for present			
energy demand	.05	0.84	225

Solar Energy Conversion and Land Use in the USA

 a 1 kW(e)/capita average end use rate, net efficiency = 0.10 over dedicated land.

^bSolar fuel production 50 W(th)/m² land.

Т	A	B	L	E	28	
-		~	-	-	20	

	West Germany	France	Italy		
Population (10 ⁶)	62	51	54		
Primary energy use in TW(th)	0.32	0.2	0.13		
Electricity production in TW(e)	0.03	0.017	0.015		
Installed electric capacity					
GW(e)	54	39	36		
Electric generation load					
factor	0.54	0.44	0.43		
kw(th)/person	5.2	3.9	2.4		
Area (10^3km^2)	250	550	300		
Solar land" (nonelectric uses)	8.44	5.84	3.35		
in 103 km2 (% total land)	(3.4%)	(1.1%)	(1.1%)		
Solar land" (electricity)	1.16	0.68	0.62		
	(0.5%)	(0.1%)	(0.2%)		

Solar Energy Conversion and Land-Area Requirements in Europe

" Assumes average insolation of 3.0 kwh/m²-day, conversion efficiency = 20% for solar-derived energy.

20% of identified world iron resources if the present material intensive designs are retained. (Concrete, glass, and silicon are not resource-limited). Materials considerations are summarized in Tables 29–31. Even if the average system lifetime is 50 years, annual materials requirements for replacement in a steady-state situation would be a substantial fraction of present world production. World materials production will increase and, through refinement of engineering designs, materials requirements for solar technologies will decrease. So the requirements for structural materials, even at the level of 50 TW(th)—though substantial—does not seem unmanageable.

The energy investment (Table 29) in the construction of the plants is also within acceptable limits. With no decrease in materials requirements per kilowatt nor increase in the efficiency of materials production, the *direct* energy payback time for STEC and solar

T	AB	LE	29

			kg/kW(e)		
	Heliostat	Absorber	Storage	Total	kWh(th)/kW(e)
Steel	121.0	5.3	17.6	143.9	1958.
Cement	456.0			456.0	1277.
Aggregate	569.0	_	639.0	1208.0	24.
Glass	77.0	_	_	77.0	431.
					3690.

Net Energy	Analysis f	for McDonnell	Douglas 15	MW(e) STEC	
------------	------------	---------------	-------------------	------------	--

Time to repay primary energy displaced by solar power plant (load factor 0.27) = 0.5 years

1				
Material	1100 Mwe LWR ^d	STEC"	<i>R</i> ₁	<i>R</i> ₂
Concrete	483	456	0.94	2.8
Steel	15"	121 ^c	8.00	24.0
Rebar	11	5	0.45	1.3
Glass	-	77		

Materials Requirements for Fission and Solar Power Plants (kg/kwe)

^a McDonnell Douglas 15-MW(e) solar thermal electric plant.

^b Stainless steels.

^c Low-carbon steel.

^d Data from Bechtel Corporation.

 ${}^{e}R_{1}$ = Solar: nuclear materials ratio based on nameplate capacity.

 ${}^{f}R_{2}$ = Solar: nuclear materials ratio adjusted for 0.8 load factor for McDonnell STEC design (STEC includes only heliostat materials).

thermal hydrogen units located in high-insolation environments is 6 months. Indirect requirements for the energy for all industrial activities required for production of the facilities, including materials requirements, is estimated at approximately 18 months. Conventional silicon solar cells, by contrast, would require roughly 20 years to repay the energy consumed in their production, but detailed calculations [50] indicate that EFG silicon cells would have a payback time of 2 years (Table 32), including all activities related to material and cell production. Similarly, OTEC plants are estimated to have a payback time of approximately one to two years [53, 75].

Operation of solar energy systems and the industrial infrastructure required for their construction and replacement will have environmental consequences, in spite of some widely prevailing myths that solar technologies will be relatively benign. We know that new technology, when used on a large scale, will often have unexpected and sometimes unwanted consequences [10]. Davidson and Grether [16] have estimated some of the impacts associated with construction of STEC central receiver plants of present design. Fragile desert ecosystems would be severely impacted during construction, with the fine desert crust broken, leading to erosion and dust. The habitats of burrowing animals would

TA	B	LE	31

	(a)	(b)		
Material	Mtons/year (STEC)	U.S. production	(a)/(b)	
Steel	1.44×10^{6}	1.4×10^{8}	0.01	
Cement	4.56×10^{6}	9.0×10^{7}	0.05	
Sand, gravel	12.0×10^{6}	9.5×10^{8}	0.01	
Glass	0.77×10^{6}	1.2×10^{7}	0.06	

Materials Requirements to Construct 10 GW(e) STEC Plants per Year"

^{*a*} Materials requirements for 15 MW(e) McDonnell-Douglas design; U.S. production in Mtons/year; cement + sand + gravel = concrete; U.S. production for 1973.

TABLE 32

Silicon Solar Cell Energy Payback Characteristics

Process	Energy payback time (years)
Conventional—solar cells for space vehicles	40
Conventional-improved production efficiency	15
EFG ribbon (present process)	2
EFG ribbon (improved process)	1

Source: Mobil-Tyco Solar Energy Corporation, 1977.

be destroyed and the ecology of the region permanently altered. While on the national scale, additional air pollution resulting from production of glass, concrete, and steel for the solar plants would not be substantial, the *local impact* of these emissions would constitute an environmental charge against the facilities.

Because the systems will require energy transport and storage, other environmental impacts, such as the flooding of valleys to provide pumped hydrostorage units, and the esthetic impacts of long-distance high-voltage transmission lines will arise, often at long distances from the solar conversion facilities themselves.

Potential climatic effects exist with many of the solar technologies. For example, STEC, PV, and solar hydrogen systems will modify (Fig. 19) both the boundary conditions and energetics of the climatic system [74]. Surface albedo (Fig. 20) and surface roughness will be altered, as will surface hydrology in nonarid regions. Solar radiation may be converted to latent heat through evaporative cooling (especially for solar electric facilities located in coastal desert regions). Ocean thermal electric conversion systems will decrease the surface temperature of the tropical oceans by as much as a few tenths of a degree Celsius, sufficient to cause large climatic changes on the synoptic scale [77] and may also change the ocean/atmosphere equilibration dynamics of carbon dioxide leading to an increased atmospheric carbon-dioxide burden. All of this deserves close attention. The potential climatic effects of these physical changes, especially when modification of as much as one million square kilometers may be involved, are virtually unknown, and there has been little effort to investigate them.

Solar energy systems will also be important because of what they *do not do*. There is rapidly growing agreement [3, 59] that the increasing atmospheric carbon-dioxide levels associated with fossil-fuel combustion presents a potentially severe threat to mankind via massive changes in the climatic system within a century, if present trends in fossil-fuel use are not modified. It may prove necessary to consider the large scale use of both fission and solar energy systems in order to minimize the risks associated with these severe climatic changes.

MARKET PENETRATION

Many scenarios and projections for the contribution of solar energy in the United States have been made. Some of these are shown in Fig. 21. These show enormous dispersion, as do current forecasts of total energy demand. For other countries also beginning an assessment of the potential role of solar energy conversion, the situation is similar. Something better is needed. The history of the energy marketplace in the industri-

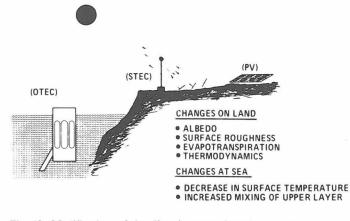


Fig. 19. Modifications of the climatic system by solar energy conversion machines.

alized world demonstrates that four to five decades are required before new energy technologies can command a substantial fraction (30-50%) of total primary energy use. Although the future of solar technologies can hardly be predicted, it *is* possible to estimate the maximum contribution they would have if technical feasibility, economic competitiveness and social and environmental acceptability were high.

Marchetti [47], following the discovery of Fisher and Pry [24] that many competitive market substitutions are logistic, has found that the energy marketplace of most industrialized nations, and of the world, is also logistic. This means that both the rise and fall of market share of wood, coal, oil, and natural gas are both accurately described *over the long term* by

$$f/(1-f) = \exp A(t-T),$$

where f is the fraction of the total energy captured by a specific primary source and T and A are constants that differ for the various primary energy sources and for the period of concern (entry or exit).

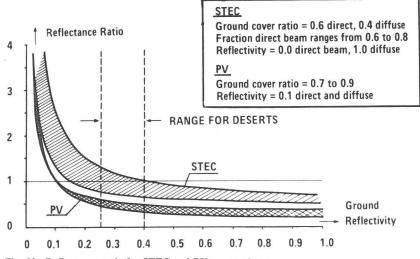
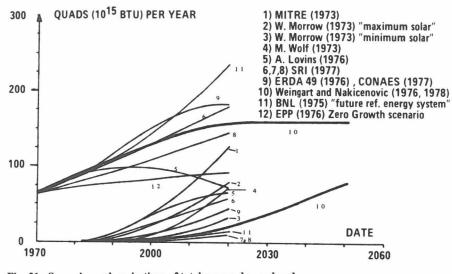
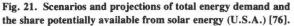


Fig. 20. Reflectance ratio for STEC and PV power plants.





This remarkable behavior is shown in Fig. 22 for the United States and in Fig. 23 for the world. The multidecade time constants presumably reflect the inertia in large, complex social systems (national economies or the world economy). The logistic structure probably is a manifestation of a complex learning process, in which a society "learns" to make use of a new technology on a substantial scale. I believe that we can expect the penetration of solar and nuclear technologies also to follow this behavior. Assuming (optimistically) that some mix of solar technologies were to provide 1% of U.S. energy needs by 1985 and that subsequent energy market penetration could proceed at a rate somewhat greater than has already occurred with oil and natural gas, it would still require 65 years before solar energy could displace 50% of national energy use. On the global scale, assuming 1% solar energy by the year 2000 and a logistic behavior consistent with the dynamics of the world energy market place over the past 130 years, it would require somewhat more than a century before a 50% displacement was reached. This means that large scale use of this option under the best (and by no means certain) of technical, economic, social, and institutional conditions will take a long time to be realized. Similar considerations are true for fission and will also be true for fusion.

A careful review and analysis [76] of virtually all available solar energy market penetration scenarios for the United States suggests that most current projections including federal goals for the years 2000 and 2020 are ahistorically optimistic (i.e., unrealistic). On the positive side, the evidence suggests that if development of a mix of solar technologies suitable for use at the global scale is strongly supported during the next several decades, sunlight could be providing the majority of world energy needs by the time fossil fuels are largely depleted. In this perspective, fission power systems, which for political and other reasons may be used on a very large scale over the coming century, may only be a transitional energy option on the way to a global solar economy.

Conclusions

The time available to make the transition from traditional fossil fuels to primary sources capable of sustained support of the human ecosystem is roughly coincident with

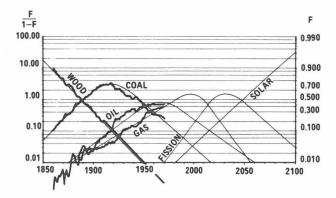


Fig. 22. Market penetration history and projection for the U.S.A.

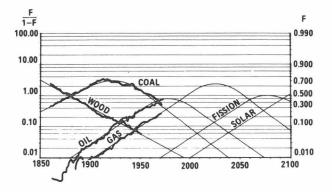


Fig. 23. Energy Market penetration history and projection for the world.

the period required for new energy technologies to take over. The uncertainties surrounding the large-scale future energy options make it imperative that we develop in parallel a multiplicity of options. Solar energy, through direct conversion in high-efficiency systems, can be used, in principle, as the source of necessary secondary energy at the scale of 100 TW(th). This potential demands that we support the development of a large menu of solar options as vigorously as we did the fission technologies. Fortunately, this is beginning to occur internationally, but insufficient emphasis has been placed on fuel and electricity production options, and there has been almost no attention to the possibility of large-scale strategies. Detailed regional and international systems studies should be initiated (including a "WAES for sunlight"), to set the stage for-rational programs of technical development that could lead to new possibilities for mankind, to provide the metabolic basis for a stable, sustainable world.

References

- 1. Aerospace Corporation, Penetration Analysis and Margin Requirements Associated with Large-Scale Utilization of Solar Power Plants, ER-198, 1976.
- 2. Ahlich, J. A., Jr. and Hinman, R. E., *Effective Utilization of Solar Energy to Produce Clean Fuel*, report to the National Science Foundation, Stanford Research Institute, Menlo Park, Calif.
- Baes, C. F., Jr., *The Global Carbon Dioxide Problem*, Oak Ridge National Laboratory, Tenn., ORNL-5194, 1976.
- Basile, P. S., Ed., Energy Demand Studies: Major Consuming Countries, Analysis of 1972 Demand and Projects of 1985 Demand, First Technical Report of the Workshop on Alternative Energy Strategies, The MIT Press, Cambridge, Mass., 1976.
- 5. Beghi, G., Hydrogen, Oxygen and Natural Gas by Pipelines: Comparative Transport Costs, Materials Division, Euratom, Ispra, Italy, 1973.
- Bender, R., A Crack in the Rear-View Mirror: A View of Industrialized Building, Van Nostrand-Reinhold, New York, 1973.
- Beller, M., Ed., A Sourcebook For Energy Assessment, Brookhaven National Laboratory Report BNL 50483, Upton, New York, 1975.
- Bockris, J. O'M., *Energy: The Solar-Hydrogen Alternative*, Institute of Solar and Electrochemical Energy Conversion of the Flinders University of South Australia, Adelaide, 1975.
- 9. Brown, H., Energy in Our Future, Ann. Rev. Energy 1 (1976).).
- 10. Budnitz R. J. and Holdren, J. P., Social and Environmental Costs of Energy Systems, *Ann. Rev. Energy* 1 (1976).
- 11. Calvin, M., Hydrocarbons via Photosynthesis, LBL (Lawrence Berkeley Laboratory) Report 5387, University of California, Berkeley, 1976a.
- 12. Calvin, M., Photosynthesis as a Resource for Energy and Materials, Am. Sci. 64, 270-278 (1976b).
- 13. Caputo, R. and Truscello, V. C., Solar Thermal Electric Power Plants—Their Performance Characteristics and Total Social Costs, *Proc. 11th IECEC (USA)*, 1976.
- Caputo, R., An Initial Comparative Assessment of Orbital and Terrestrial Central Power Systems, Report 900-780, Jet Propulsion Laboratory, California Institute of Technology, 1977.
- CONAES, Report of the Solar Resource Group, Committee on Nuclear and Alternative Energy Systems, U.S. National Academy of Sciences, 1977.
- Davidson, M. and Grether, D., *The Central Receiver Power Plant: An Environmental, Ecological, and Socioeconomic Analysis*, Lawrence Berkeley Laboratory Report LBL-6329, University of California, Berkeley, 1977.
- 17. Davis, K., The Evolution of Western Industrial Cities, in *Cities: Their Origin, Growth and Human Impact,* W. H. Freeman, San Francisco, 1973, pp. 100-105.
- 18. deWinter F. and deWinter, J. W., Eds., *Description of the Solar Energy R & D Programs in Many Nations*, Altas Corporation, 2060 Walsh Avenue, Santa Clara, California, 1976.
- 19. Dickson, E., The Hydrogen Energy Economy, Praeger, New York, 1977.
- Doxiadis, C. A. and Papaionannou, J. G., Ecumenopolis: the Inevitable City of the Future, Norton, New York, 1974.
- 21. Eckholm, E., The Other Energy Crisis: Firewood. Worldwatch Paper No. 1, Worldwatch Institute, Washington, D.C., 1976.
- 22. EPP, *A Time to Choose—America's Energy Future*, Final Report of the Energy Policy Project of the Ford Foundation, Ballinger Publishing Co., Cambridge, Mass., 1974.
- Farbman, G. H. The Conceptual Design of an Integrated Nuclear-Hydrogen Production Plant Using the Sulfur Cycle Water Decomposition System, Westinghouse Electric Corporation, Pittsburgh, Pa., Westinghouse Astronuclear Laboratory Report N76-23689, 1976. Prepared for NASA (also available as NASA Report CR-134976, from NTIS).
- Fisher, J. C. and Pry, R. H., A Simple Substitution Model of Technological Change, *Technol. Forecast.* Soc. Change 3 (1) (1971).
- Gerlach, L. P., Technological Innovation and Social Exploration in Economic Growth and Energy Development, *Proceedings of the Third Princeton/AIAA Conference on Space Manufacturing Facilities*, American Institute of Aeronautics and Astronautics, 1290 Avenue of the Americas, New York, 1977.
- 26. Gerlach, L. P., Citizen Resistance to Energy Development in the Upper Midwest and Northern Tier States, paper presented at Annual Manager's Conference of the National Rural Electric Cooperative Association, Galt House, Louisville, Kentucky, 24 August, 1976. Available from the author, Department of Anthropology, University of Minnesota, Minneapolis, Minnesota 55455.

- 27. Goldstein, D. and Rosenfeld, A. H., Conservation and Peak Power: Cost and Demand, Report LBL-4438, Lawrence Berkeley Laboratory, 1976.
- 28. Gregory, D. P. and Pangborn, J. B., Hydrogen Energy, Ann. Rev. Energy (1976).
- Grenon, M., Ed., First IIASA Conference on Energy Resources, CP-76-4, International Institute for Applied Systems Analysis, Laxenburg, Austria, 1976.
- Haefele, W., Second Status Report of the IIASA Project on Energy Systems, 1975. RR-76-1, International Institute for Applied Systems Analysis, Laxenburg, Austria, 1976.
- 31. Haefele, W., Holdren, J. P., Kessler, G., and Kulcinski, G. L., Fusion and Fast Breeder Reactors, RR-77-008. The International Institute for Applied Systems Analysis, Laxenburg, Austria, 1977.
- Haefele, W., Energy Options Open to Mankind Beyond the Turn of the Century, International Conference on Nuclear Power and its Fuel Cycle, Salzburg, Austria, May, 1977. (Available from author at IIASA.)
- 33. Hayes, D., Rays of Hope: The Transition to a Post-Petroleum World, Norton, New York, 1977.
- 34. Hayes, E., Energy Implications of Materials Processing, Science 191 (4227). 663 (1976).
- 35. Holdren, J. P., Energy and Prosperity: Some Elements of a Global Perspective, *Bull. Atom. Sci.* 30 (1) (1975).
- 36. Holdren, J. P. and Ehrlich, P. R., Human Population and the Global Environment, Am. Sci. 62 (3) (1974).
- Holdren, J. P., Costs of Energy as Potential Limits to Growth, in *The Sustainable Society*, Praeger, New York, 1977.
- 38. Holdren, J. P., Hazards of the Nuclear Fuel Cycle, Bull. Atom. Sci. 30 (8) (1974).
- Holling, C. S., Myths of Ecology and Energy, paper presented at the Symposium on Future Strategies of Energy Development, Oak Ridge, Tenn., October 20–21, 1976.
- Jet Propulsion Laboratory, Hydrogen Tomorrow—Demands and Technology Requirements, Jet Propulsion Laboratory, California Institute of Technology, Pasadena, Calif., 1976.
- Lockheed Missles and Space Co., Inc., Ocean Thermal Energy Conversion (OTEC) Technical and Economic Feasibility. NSF/RANN/SE/GI-C-937/FR/75/1 (Vol. 1), NTIS, Washington, D.C., 1975.
- 42. Lonnroth, Mans, Energy in Transition: A Report on Energy Policy and Future Options, The Swedish Institute, Secretariat for Future Studies, 1977.
- 43. Lovins, A. B., Energy Strategy: The Road not Taken?, Foreign Affairs 55 (1), 65-96 (1976a).
- 44. Lovins, A. B., Scale, Centralization, and Electrification in Energy Systems, paper presented at the Symposium on Future Strategies of Energy Development, Oak Ridge, Tenn., 1976b.
- 45. Makhijani, A. and Poole, A., *Energy and Agriculture in the Third World*, report to the Energy Policy Project of the Ford Foundation, Ballinger Publishing Co., Cambridge, Mass., 1975.
- Manassen, J., Photoelectrochemical Energy Conversion and Storage—The Polycrystalline CdSe Cell with Different Storage Modes, *Electrochem. Sci. Technol.* 124, 4 (1977).
- Marchetti, C., Hydrogen and Energy, *Chem. Econ. Engin. Rev. (Japan)* (January 1973). Also published as Primary Energy Substitution Models: On the Interaction between Energy and Society, *Technol. Forecast.* Soc. Change 10, 345–356 (1977).
- 48. Marchetti, C., Transport and Storage of Energy, RR-75-38, International Institute for Applied Systems Analysis, Laxenburg, Austria, 1975.
- 49. Mesarovic, Mihajlo and Pestel, Eduard, Mankind At The Turning Point, Dutton, New York, 1974.
- 50. Mlavsky, A. I., Private communication, Mobil-Tyco Solar Energy Corporation, Waltham, Mass., 1976.
- 51. Morrow, W. E., Jr., Solar Energy-Its Time is Near, Technol. Rev. 76 (2) (1973).
- Olgyay, V., Design With Climate: A Bioclimatic Approach to Architectural Regionalism, Princeton University Press, 1963.
- Perry, A. M., Net Energy Analysis of an Ocean Thermal Energy Conversion (OTEC) System, ORAU/ IEA(M)-77-1 Research Memorandum, Oak Ridge: Institute for Energy Analysis, Oak Ridge, Tenn., 1977.
- 54. Pimentel, D., Land Degradation: Effects on Food and Energy Resources, Science 194 (4261) 149-55 (1976).
- Poole, A. D., Energy From Biomass: Some General Reflections, paper presented at the Institute of Gas Technology Conference on Clean Fuels from Biomass in Orlando, Florida, January 1977.
- 56. Reuyl, J. S., Solar Energy in America's Future: A Preliminary Assessment, Stanford Research Institute, 1977.
- 57. Rogers, E. M., Communication in Development, Devel. Digest (October 1974).
- 58. Rogers, E. M., Communication of Innovation, Free Press, New York, 1972.
- Schneider, S., Climate Change and the World Predicament: A Case Study for Interdisciplinary Research," Climatic Change 1 (1977).

- Schoen, R. and Weingart, J., Integrating Solar Technologies and Systems Building—New Constraints and Opportunities, National Invitational Conference on Systems Building, Columbia, Maryland, 1 August 1973.
- Schulze, W. D., *The Economics of Solar Home Heating*, Joint Economic Committee of the Congress of the United States, Document 85-329 O., Superintendent of Documents, U.S. Government Printing Office, Washington, D.C., 1977.
- 62. SRI (1977); see Reuyl [56].
- 63. Starr, C., The Role of Advanced Energy Systems in Meeting Our Long-Term Energy Needs. Paper presented at Second ANS (American Nuclear Society) Topical Meeting on the Technology of Controlled Thermonuclear Fusion, Richland, Washington, 22 September 1976.
- 64. Steinberg, M. and Baron, S., Synthetic Carbonaceous Fuel and Feedstock Using Nuclear Power, Air and Water, Int. J. Hydrogen Energy 2, 189 (1977).
- 65. Tarnizhevskii, B. V. and Smirnova, A. N., Generation of Electric Power at High Reliability Levels Using a Group of Solar Power Plants in an Energy System, *Geliotekhnika*, 10, 5 (1974).
- 66. TRW Systems Group, Ocean Thermal Energy Conversion: Final Report, 1975.
- United Nations, Global Review of Human Settlements. United Nations Conference on Human Settlements, Pergamon Press, Oxford, 1976.
- Veziroglu, T. N., Ed., Proceedings of the Hydrogen Energy Economy Conference (held at the University of Miami, Coral Gables, Florida, March 1974), Plenum Press, New York: 1974.
- 69. Wade, N., New Alchemy Institute: Search for an Alternative Agriculture, Science 187, 727-728 (1975a).
- 70. Wade, N., Third World: Science and Technology Contribute Feebly to Development, *Science* 189, 770 (1975b).
- 71. WAES (1977); see Wilson [78].
- 72. Weinberg, A. M., Can We Do Without Uranium?, paper presented at the Oak Ridge Associated Universities Conference on Future Strategies for Energy Development, Oak Ridge, Tenn., 21 October 1976. Published by Institute for Energy Analysis, Oak Ridge Associated Universities, 1976.
- Weingart, J., Systems Aspects of Large-Scale Solar Energy Conversion, RM-77-23, International Institute for Applied Systems Analysis, Laxenburg, Austria, 1977.
- 74. Weingart, J., Local Energy Balance Effects of Solar Thermal Electric and Photovoltaic Power Plants, in Williams [77].
- 75. Weingart, J. and Laitone, J., Energy Payback Characteristics of Selected Solar Energy Conversion Systems, Austria: International Institute for Applied Systems Analysis, Laxenburg, Austria (in preparation).
- 76. Weingart, J. and Nakicenovic, N., *Market Penetration Dynamics and the Large-Scale Use of Solar Energy*. Austria: International Institute for Applied Systems Analysis, Laxenburg, Austria (in preparation).
- 77. Williams, J., Kroemer G., and Weingart, J., eds., Solar Energy and Climate, Proceedings of International Workshop on the Potential Impacts of Large-Scale Solar Energy Conversion on Climate. International Institute for Applied Systems Analysis, Laxenburg, Austria, 1977.
- Wilson, C. L., *Energy: Global Prospects 1985-2000*, Report of the Workshop on Alternative Energy Strategies, sponsored by the Massachusetts Institute of Technology, New York, 1977.
- 79. Wolf, M., Solar Energy Utilization By Physical Methods, Science (1973).
- Gintz, J. et al., Closed Cycle, High Temperature Central Receiver Concept for Solar Electric Power. EPRI No. ER183.
- 81. Devey, E., The Human Population, Sci. Am., 1960.

Received 4 October 1977; revised 14 February 1978

SELECTED ENERGY-RELATED PUBLICATIONS BY IIASA -

ENERGY IN A FINITE WORLD: PATHS TO A SUSTAINABLE FUTURE Report by the Energy Systems Program Group of IIASA, Wolf Häfele, *Program Leader.* 225 pp. \$16.50.

Written by Jeanne Anderer with Alan McDonald and Nebojša Nakićenović

ENERGY IN A FINITE WORLD: A GLOBAL SYSTEMS ANALYSIS Report by the Energy Systems Program Group of IIASA, Wolf Häfele, *Program Leader*. 837 pp. \$45.00.

Both of the above volumes are available from Ballinger Publishing Company, 17 Dunster Street, Cambridge, Massachusetts 02138, USA.

The other publications listed here are divided into five subject areas:

- Global, regional, and sectoral energy models whether for energy demand, energy supply and conversion, or for economic, resource, or environmental impacts of energy technologies.
- 2 The analysis of different energy sources -i.e., fossil fuels, nuclear power, solar power and other renewables - and the conversion, storage, and transportation technologies associated with them.
- 3 The analysis of energy demand patterns.
- 4 Environmental and safety risks of energy technologies.
- 5 The analysis of total energy systems and energy strategies including all the dimensions of the first four categories taken together.

1. Energy Models

RR-80-31. The IIASA Set of Energy Models: Its Design and Application. P.S. Basile. December 1980. 65 pp. \$7.00

RR-78-17. MEDEE-2: A Model for Long-Term Energy Demand Evaluation. B. Lapillonne. November 1978. 45 pp. \$6.00

RR-79-8. The Economic IMPACT Model. Yu.D. Kononov, A. Por. October 1979. 72 pp. \$8.50

The Energy Supply Model MESSAGE, L. Schrattenholzer. 1981. (Forthcoming Research Report.)

A Long-Term Macroeconomic Equilibrium Model for the European Community. H.H. Rogner. 1981. (Forthcoming Research Report.)

Modeling of Large-Scale Energy Systems. Proceedings of the IIASA-IFAC Symposium on Modeling of Large-Scale Energy Systems. W. Häfele, Editor, L.K. Kirchmayer, Associate Editor. 1981. 462 pp. (Available from Pergamon Press.) \$72.00

CP-74-3. Proceedings of IIASA Working Seminar on Energy Modeling, May 28-29, 1974. May 1974, 342 pp. \$13.00

RR-74-10. A Review of Energy Models: No. 1 – May 1974. J.-P. Charpentier, Editor. July 1974. 102 pp. \$8.50

RR-75-35. A Review of Energy Models: No. 2 – July 1975. J.-P. Charpentier, Editor. October 1975. 133 pp. \$10.00

RR-76-18. A Review of Energy Models: No. 3 (Special Issue on Soviet Models). J.-M. Beaujean, J.-P. Charpentier, Editors. December 1976. 33 pp. \$4.00

RR-78-12. A Review of Energy Models: No. 4 – July 1978. J.-M. Beaujean, J.-P. Charpentier, Editors. July 1978. 48 pp. \$6.00

CP-77-2. Methods of Systems Analysis for Long-Term Energy Development. Yu.D. Kononov, Editor. March 1977. 38 pp. \$5.00

RR-76-11. Modeling of the Influence of Energy Development on Different Branches of the National Economy. Yu.D. Kononov. October 1976. 15 pp. (Microfiche only.) \$4.00

RR-79-13. The Dynamics of Energy Systems and the Logistic Substitution Model. C. Marchetti, N. Nakićenović, December 1979. 73 pp. \$8.50

RR-79-12. Software Package for the Logistic Substitution Model. N. Nakićenović. December 1979. 69 pp. \$7.00

RR-77-22. Macrodynamics of Technological Change: Market Penetration by New Technologies. V. Peterka. November 1977. 128 pp. (Microfiche only.)

RR-30-28. Market Substitution Models and Economic Parameters. B.I. Spinrad. July 1980. 26 pp. \$4.00

Economic Evolutions and Their Resilience: A Model. M. Breitenecker, H.R. Grümm. 1981. (Forthcoming Research Report.)

Dynamic Linear Programming Models of Energy, Resources, and Economy Development Systems. A Propoi, I. Zimin. 1981. (Forthcoming Research Report.)

2. Energy Sources

North Sea Oil. Resource Requirements for Development of the U.K. Sector. J.K. Klitz. 1980. 260 pp. (Available from Pergamon Press.) \$36.00

Future Supply of Nature-Made Petroleum and Gas. R. Meyer, Editor. IIASA, UNITAR. 1977. 1046 pp. (Available from Pergamon Press.) Hard cover \$60.00, soft cover \$40.00

Conventional and Unconventional World Gas Resources. M. Grenon, C. Delahaye, Editors. 1981. (Forthcoming from Pergamon Press.)

Future Coal Supply for the World Energy Balance. M. Grenon, Editor. 1979. 720 pp. (Available from Pergamon Press.) \$90.00

RR-80-20. Energy and Entropy Fluxes in Coal Gasification and Liquefaction Processes. H. Voigt. April 1980. 25 pp. \$4.00

CP-77-5. Medium-Term Aspects of a Coal Revival: Two Case Studies. Report of the IIASA Coal Task Force. W. Sassin, F. Hoffmann, M. Sadnicki, Editors. August 1977. 90 pp. \$8.50

Methods and Models for Assessing Energy Resources. M. Grenon, Editor. 1979. 605 pp. (Available from Pergamon Press.) \$75.00

RM-78-35. On Fossil Fuel Reserves and Resources. M. Grenon. June 1978. 37 pp. \$5.00

RR-75-2. Studies on Energy Resources in the IIASA Energy Project. M. Grenon. January 1975. 42 pp. (Microfiche only.) \$4.00

RR-75-38. Transport and Storage of Energy. C. Marchetti. November 1975. 33 pp. \$5.00

RR-77-8. Fusion and Fast Breeder Reactors. W. Häfele, J.P. Holdren, G. Kessler, G.L. Kulcinksi. July 1977. 506 pp. \$24.00

RR-75-36. Considerations on the Large-Scale Development of Nuclear Fuel Cycles. R. Avenhaus, W. Häfele, P.E. McGrath. October 1975. 98 pp. \$8.50

RR-75-40. Application of Nuclear Power Other Than for Electricity Generation.W. Häfele, W. Sassin. November 1975. 120 pp. (Microfiche only.) \$6.00

RR-73-14. Hypotheticality and the New Challenges: The Pathfinder Role of Nuclear Energy. W. Häfele. December 1973. 20 pp. \$4.00

RR-73-5. The Fast Breeder as a Cornerstone for Future Large Supplies of Energy. W. Häfele. September 1973. 60 pp. \$7.00

The Possible Share of Soft, Decentralized Renewables in Meeting the Future Energy Demands of Developing Regions. A.M. Khan. 1981. (Forthcoming Research Report.)

RM-77-26. Mobilization and Impacts of Bio-Gas Technologies. J.K. Parikh, K.S. Parikh. November 1977. 19 pp. \$3.00

RR-81-5. The Helios Strategy: A Heretical View of the Potential Role of Solar Energy in the Future of a Small Planet. J.M. Weingart. Reprinted from Technological Forecasting and Social Change, Volume 12 (4), pp. 273–315 (1978)

RR-77-20. Power from Glaciers: The Hydropower Potential of Greenland's Glacial Waters. R. Partl. November 1977. 52 pp. \$7.00

RR-76-7. On Hydrogen and Energy Systems. C. Marchetti. March 1976. 10 pp. (Microfiche only.) \$4.00

RM-78-62. Genetic Engineering and the Energy System: How to Make Ends Meet. C. Marchetti. December 1978. 11 pp. \$4.00

3. Energy Demand

Evolution of Future Energy Demand Till 2030 in Different World Regions: An Assessment Made for the Two IIASA Scenarios. A.M. Khan, A. Hölzl. 1981. (Forthcoming Research Report.)

RR-79-15. Simulation of Macroeconomic Scenarios to Assess the Energy Demand for India (SIMA). J.K. Parikh, K.S. Parikh. December 1979. 59 pp. \$7.00

The growth of Energy Consumption and Prices in the USA, FRG, France and the UK, 1950–1979. C.P. Doblin. 1981. (Forthcoming Research Report.)

RM-78-46. Energy Demand by US Manufacturing Industries. C.P. Doblin. September 1978. 43 pp. \$6.00

RM-76-43. German Democratic Republic: Energy Demand Data. C.P. Doblin. June 1976. 29 pp. (Microfiche only.) \$4.00

CP-76-1. Proceedings of the Workshop on Energy Demand. W.D. Nordhaus, Editor. January 1976. 880 pp. (Microfiche only.) \$16.00

RM-76-18. Data Provided for W.D. Nordhaus Study: The Demand for Energy: An International Perspective. C.P. Doblin. March 1976. 72 pp. \$8.50

4. Environmental and Safety Risks

Climate and Energy Systems. J. Jäger. 1981. (Forthcoming.)

Climatic Constraints and Human Activities. Task Force on the Nature of Climate and Society Research, February 4–6, 1980. J. H. Ausubel, A.K. Biswas, Editors. 1980. 214 pp. (Available from Pergamon Press.) \$30.00

CP-77-9. Climate and Solar Energy Conversion: Proceedings of a IIASA Workshop, December 8–10, 1976. J. Williams, G. Krömer, J.M. Weingart, Editors. December 1977. \$9.50

Carbon Dioxide, Climate and Society. J. Williams, Editor. 1978. 332 pp. (Available from Pergamon Press.) \$30.00

RM-76-17. On Geoengineering and the CO₂ Problem. C. Marchetti. March 1976. 13 pp. \$4.00

RR-75-45. The Carbon Cycle of the Earth – A Material Balance Approach. R. Avenhaus, G. Hartmann. December 1975. 27 pp. \$4.00

RR-80-30. Possible Climatic Consequences of a Man-Made Global Warming. H. Flohn. December 1980. 92 pp. \$8.50

RR-80-21. The Impact of Waste Heat Release on Climate: Experiments with a General Circulation Model. J. Williams, G. Krömer, A. Gilchrist. Reprinted from Journal of Applied Meteorology, Volume 18, pp. 1501–1511 (1979)

RR-80-15. A Comparative Study of Public Beliefs About Five Energy Systems. K. Thomas, D. Mauer, M. Fishbein, H.J. Otway, R. Hinkle, D. Simpson. April 1980. 32 pp. \$5.00

RR-80-25. The Value of Human Life: A Review of the Models. J. Linnerooth. Reprinted from Economic Enquiry, Volume 17, pp. 52–74 (1979)

RM-78-69. What Are We Talking About When We Talk About "Risk"? A Critical Survey of Risk and Risk Preference Theories. R.E. Schaefer. December 1978. 54 pp. \$7.00

RR-75-14. Avoidance Response to the Risk Environment: A Cross-Cultural Comparison. H.J. Otway, R. Maderthaner, G. Guttmann. June 1975. 29 pp. (Microfiche only.) \$4.00

RR-80-18. Nuclear Energy: The Accuracy of Policy Makers' Perceptions of Public Beliefs. K. Thomas, E. Swaton, M. Fishbein, H.J. Otway. April 1980. 37 pp. \$5.00

Material Accountability: Theory, Verification, and Applications. R. Avenhaus. 1977. 188 pp. (Available from John Wiley and Sons Ltd.) \$32.85

RR-76-19. The WELMM Approach to Energy Strategies and Options. M. Grenon, B. Lapillone. December 1976. 41 pp. \$6.00

RR-76-13. Environmental Impacts of Electrical Generation: A Systemwide Approach. W.K. Foell, W.A. Buehring. April 1976. 32 pp. (Microfiche only.) \$4.00

5. Energy Systems and Energy Strategies

RM-78-18. Energy Systems - The Broader Context. C. Marchetti. April 1978. 14 pp. \$4.00

CP-76-7. Energy Systems: Global Options and Strategies. W. Häfele, 1976, in IIASA Conference '76. 574 pp. \$10.00

RR-76-8. Energy Strategies. W. Häfele, W. Sassin. March 1976. 37 pp. (Microfiche only.) \$4.00

RR-73-1. Energy Systems. W. Häfele. July 1973. 45 pp. (Microfiche only.) \$4.00

RR-78-7. On 10¹²: A Check on Earth Carrying Capacity for Man. C. Marchetti. May 1978. 11 pp. \$4.00

RR-76-5. Definitions of Resilience. H.R. Grümm. March 1976. 20 pp. (Microfiche only.) \$4.00

Management of Energy/Environment Systems: Methods and Case Studies. W.K. Foell, Editor. 1979. 488 pp. (Available from John Wiley and Sons Ltd.) \$39.50

RR-79-10. On Energy and Agriculture: From Hunting–Gathering to Landless Farming. C. Marchetti. December 1979. 13 pp. \$4.00

RR-74-20. Future Energy Resources. W. Häfele. November 1974. 28 pp. (Microfiche only.) \$4.00

The Nuclear Apple and the Solar Orange. Alternatives in World Energy. M. Grenon. 1981. 156 pp. (Available from Pergamon Press.) \$36.00

RR-76-10. Energy Strategies and the Case of Nuclear Power. W. Häfele. May 1976. 30 pp. \$3.00

RR-74-7. Strategies for a Transition from Fossil to Nuclear Fuels. W. Häfele, A.S. Manne. June 1974. 70 pp. (Microfiche only.) \$4.00

RR-75-47. An Extension of the Häfele-Manne Model for Assessing Strategies for a Transition from Fossil to Nuclear and Solar Alternatives. A. Suzuki. December 1975. 179 pp. (Microfiche only.) \$6.00

RR-80-27. Effects of Accounting Rules on Utility Choices of Energy Technologies in the United States. B.I. Spinrad. July 1980. 32 pp. \$5.00

RR-76-6. A Systems Approach to Development Planning of the Fuel Power Industry of a Planned-Economy Country. L.S. Belyaev. March 1976. 23 pp. (Microfiche only.) \$4.00

CP-76-12. Systems Studies of Nuclear Energy Development in the USSR. L.A. Melentiev, A.A. Makarov, A. Belostotsky. December 1976. 40 pp. \$5.00

RR-74-6. Energy Choices that Europe Faces: A European View of Energy. W. Häfele. March 1974. 37 pp. (Microfiche only.) \$4.00

Books in the International Series on Applied Systems Analysis (Wiley) can be ordered from John Wiley & Sons Ltd., Baffins Lane, Chichester, Sussex PO19 2UD, United Kingdom.

Books published by Pergamon Press can be ordered from Pergamon Press Ltd., Headington Hill Hall, Oxford OX3 0BW, United Kingdom, or Pergamon Press, Inc., Fairview Park, Elmsford, N.Y. 10523, USA.

All other publications can be ordered from the Publications Department, IIASA, A-2361 Laxenburg, Austria.

