# 13

# **Europe**

**Coordinating Lead Authors:** Birgit Bednar-Friedl (Austria), Robbert Biesbroek (The Netherlands), Daniela N. Schmidt (UK/Germany)

Lead Authors: Peter Alexander (UK), Knut Yngve Børsheim (Norway), Jofre Carnicer (Spain), Elena Georgopoulou (Greece), Marjolijn Haasnoot (The Netherlands), Gonéri Le Cozannet (France), Piero Lionello (Italy), Oksana Lipka (Russian Federation), Christian Möllmann (Germany), Veruska Muccione (Switzerland/Italy), Tero Mustonen (Finland), Dieter Piepenburg (Germany), Lorraine Whitmarsh (UK)

**Contributing Authors:** Magnus Benzie (Sweden), Pam Berry (UK), Sara Burbi (UK), Erika Coppola (Italy), Mladen Domazet (Croatia), Frank Ewert (Germany), Federica Gasbarro (Italy), Matthias Gauly (Italy), François Gemenne (Belgium), Peter Greve (Austria/Germany), Ana Iglesias (Spain), Elizabeth Kendon (UK), Heidi Kreibich (Germany), Nikos Koutsias (Greece), Anna Laine-Petäjäkangas (Finland), Dimitris Lalas (Greece), Cristina Linares Gil (Spain), Danijela Markovic (Germany), Sadie McEvoy (The Netherlands/Ireland), Ana Mijic (UK), Raya Muttarak (Austria/Thailand), Rita Nogherotto (Italy), Hans Orru (Estonia), Mark Parrington (UK), Jeff Price (UK), Kaisa Raitio (Sweden), Marta Guadalupe Rivera Ferre (Spain), Jan C. Semenza (Switzerland), Rubén Valbuena (UK), Michelle van Vliet (The Netherlands), Heidi Webber (Germany), Laura Wendling (Finland), Katherine Yates (UK), Monika Zurek (UK)

Chapter Scientists: Sadie McEvoy (The Netherlands/Ireland), Phoebe O'Brien (UK/Sweden)

Review Editors: Georg Kaser (Austria/Italy), Jose Manuel Moreno (Spain)

#### This chapter should be cited as:

Bednar-Friedl, B., R. Biesbroek, D.N. Schmidt, P. Alexander, K.Y. Børsheim, J. Carnicer, E. Georgopoulou, M. Haasnoot, G. Le Cozannet, P. Lionello, O. Lipka, C. Möllmann, V. Muccione, T. Mustonen, D. Piepenburg, and L. Whitmarsh, 2022: Europe. In: *Climate Change 2022: Impacts, Adaptation and Vulnerability.* Contribution of Working Group II to the Sixth Assessment Report of the Intergovernmental Panel on Climate Change [H.-O. Pörtner, D.C. Roberts, M. Tignor, E.S. Poloczanska, K. Mintenbeck, A. Alegría, M. Craig, S. Langsdorf, S. Löschke, V. Möller, A. Okem, B. Rama (eds.)]. Cambridge University Press, Cambridge, UK and New York, NY, USA, pp. 1817–1927, doi:10.1017/9781009325844.015.

# **Table of Contents**

Exe	ecuti	ve S	ummary	1819
13.	1	Poi	nt of Departure	1822
13.1.1		.1	Introduction and Geographical Scope	1822
	13.1	.2	Socioeconomic Boundary Conditions	1823
	13.1	.3	Impact Assessment of Climate Change Based on Previous Reports	1823
	13.1	.4	European Climate: Main Conclusions of WGI AR6	1824
13.	2	Wa	ter	1827
	13.2	.1	Observed Impacts and Projected Risks	1827
	Box	13.1	I   Venice and Its Lagoon	1828
	13.2	.2	Solution Space and Adaptation Options	1830
	13.2	.3	Knowledge Gaps	1833
13.	3		restrial and Freshwater Ecosystems and ir Services	1834
	13.3		Observed Impacts and Projected Risks	
	13.3		Solution Space and Adaptation Options	
	13.3		Knowledge Gaps	
13.	4		ean and Coastal Ecosystems and Their vices	1839
	13.4	.1	Observed Impacts and Projected Risks	1839
	13.4	.2	Solution Space and Adaptation Options	1841
	13.4	.3	Knowledge Gaps	1843
13.	5	Foo	d, Fibre and Other Ecosystem Products	1843
	13.5	.1	Observed Impacts and Projected Risks	1843
	13.5	.2	Solution Space and Adaptation Options	1847
	13.5	.3	Knowledge Gaps	1849
13.	6	Citi	es, Settlements and Key Infrastructures	1850
	13.6	.1	Observed Impacts and Projected Risks	1850
	13.6	.2	Solution Space and Adaptation Options	1856
	13.6	.3	Knowledge Gaps	1859
13.	7		alth, Well-Being and the Changing Structure Communities	1860
	13.7		Observed Impacts and Projected Risks	
	13.7		Solution Space and Adaptation Options	
	15.7	.∠	Solution space and Adaptation options	1003
	13.7	R	Knowledge Gaps	1865

13.	8	Vul	nerable Livelihoods and Social Inequality	1865
	13.8.	1	Observed Impacts and Projected Risks	1865
	Box	13.2	2   Sámi Reindeer Herding in Sweden	1868
	13.8.	2	Solution Space and Adaptation Options	1870
	13.8.	3	Knowledge Gaps	1870
13.	9	Inte	er-regional Impacts, Risks and Adaptation	1870
	13.9.	1	Consequences of Climate-Change-Driven Impac Risks and Adaptation Emerging in Other Parts of World for Europe	of the
	13.9.	2	Inter-regional Consequences of Climate Risks and Adaptation Emerging from Europe	
	13.9.	3	European Territories Outside Europe	
	13.9.	4	Solution Space and Adaptation Options	1872
13.			ection and Attribution, Key Risks and aptation Pathways	1873
	13.10	).1	Detection and Attribution of Impacts	1873
	13.10	).2	Key Risks Assessment for Europe	1875
	13.10	).3	Consequences of Multiple Climate Risks for Europe	1880
	13.10	).4	Knowledge Gaps	
13.	11		ietal Adaptation to Climate Change Across jions, Sectors and Scales	1881
	13.11	1.1	Policy Responses, Options and Pathways	1882
	Box	13.3	3   Climate Resilient Development Pathways ean Cities	1883
	13.11			
	13.11		Adaptation, Transformation and Sustainable Development Goals	1887
<b>F</b>		41.	•	1007
	· ·		Asked Questions	
			1   How can climate change affect social ty in Europe?	1889
			2   What are the limits of adaptation for ems in Europe?	1890
			3   How can people adapt at individual and ity level to heatwaves in Europe?	1891
			What opportunities does climate change e for human and natural systems in Europe?	1892

References		1893
------------	--	------

# **Executive Summary**

# Where Are We Now?

**Our current 1.1°C warmer world is already affecting natural and human systems in Europe (very high confidence**<sup>1</sup>). Since AR5, there has been a substantial increase in detected or attributed impacts of climate change in Europe, including extreme events (*high confidence*). Impacts of compound hazards of warming and precipitation have become more frequent (*medium confidence*). Climate change has resulted in losses of, and damages to, people, ecosystems, food systems, infrastructure, energy and water availability, public health and the economy (*very high confidence*) {13.1.4;13.2.1;13.3.1;13.4.1; 13.5.1;13.6.1;13.7.1;13.8.1;13.10.1}.

As impacts vary both across and within European regions, sectors, and societal groups (*high confidence*), inequalities have deepened (*medium confidence*). Southern regions tend to be more negatively affected, while some benefits have been observed, alongside negative impacts in northern and central regions. Traditional lifestyles, for example in the European Arctic, are threatened already (*high confidence*). Poor households have lower capacity to adapt to, and recover from, impacts (*medium confidence*) {13.5.1;13.6.1;13.7.1;13.8.1;13.8.2;13.10.1;Box 13.2}.

The range of options available to deal with climate-change impacts has increased in most of Europe since AR5 (*high confidence*). Growing public perception and adaptation knowledge in public and private sectors, the increasing number of policy and legal frameworks, and dedicated spending on adaptation are all clear indications that the availability of options has expanded (*high confidence*). Information provision, technical measures and government policies are the most common adaptation actions implemented. Nature-based Solutions (NbS) that restore or recreate ecosystems, build resilience and produce synergies with adaptation and mitigation are increasingly used. Many cities are taking adaptation action, but with large differences in level of ambition and implementation (*high confidence*) {13.2.2;13.3.2;13.4.2;13.5.2;13.6.2;13.7.2;13.8.2;13.10.2; 13.11.1;13.11.2;13.11.3}.

Observed adaptation actions are largely incremental with only a few examples of local transformative action; adaptation actions have demonstrated different degrees of effectiveness in reducing impacts and feasibility of implementation (*high confidence*). For example, adaptation actions such as flood defences and early warning systems have reduced flood damages and heatrelated mortality in parts of Europe. Despite progress in adaptation, impacts are observed. Adaptation actions in the private sector are limited, with many businesses and regions remaining under-prepared. A gap remains between planning and implementation of adaptation action (*high confidence*) {13.2.2;13.5.2;13.6.2;13.7.2;13.11}.

# What Are the Future Risks?

Warming in Europe will continue to rise faster than the global mean, widening risk disparities across Europe in the 21st century (*high confidence*). Largely negative impacts are projected for southern regions (e.g., increased cooling needs and water demand, losses in agricultural production and water scarcity) and some short-term benefits are anticipated in the north (e.g., increased crop yields and forest growth) {13.1.4;13.2.1;13.3.1;13.4.1;13.5.1;13.6;13.7.1;13.10.2}.

Four key risks (KR) have been identified for Europe, with most becoming more severe at 2°C global warming levels (GWL) compared with 1.5°C GWL in scenarios with low to medium adaptation (*high confidence*). From 3°C GWL and even with high adaptation, severe risks remain for many sectors in Europe (*high confidence*). Key risks are: mortality and morbidity of people and ecosystems disruptions due to heat (KR1: heat); loss in agricultural production due to combined heat and droughts (KR2: agriculture); water scarcity across sectors (KR3: water scarcity); impacts of floods on people, economies and infrastructure (KR4: flooding) {13.10.2}.

KR1: The number of deaths and people at risk of heat stress will increase two- to threefold at 3°C compared with 1.5°C GWL (*high confidence*). Risk consequences will become severe more rapidly in Southern and Western Central Europe and urban areas (*high confidence*). Thermal comfort hours during summer will decrease significantly (*high confidence*), by as much as 74% in Southern Europe at 3°C GWL. Above 3°C GWL, there are limits to the adaptation potential of people and existing health systems, particularly in Southern Europe, Eastern Europe and areas where health systems are under pressure (*high confidence*) {13.6.1;13.6.2;13.7.1;13.7.2;13.8.1;13.10.2.1}.

KR1: Warming will decrease suitable habitat space for current terrestrial and marine ecosystems and irreversibly change their composition, increasing in severity above 2°C GWL (very high confidence). Fire-prone areas are projected to expand across Europe, threatening biodiversity and carbon sinks (medium confidence). Adaptation actions (e.g., habitat restoration and protection, fire and forest management, and agroecology) can increase the resilience of ecosystems and their services. Trade-offs between adaptation and mitigation options (e.g., coastal infrastructure and NbS) will result in risks for the integrity and function of ecosystems (medium confidence) {13.3.1;13.3.2;13.4.1;13.4.2;13.10.2.1; Cross-Chapter Box SLR in Chapter 3; Cross-Chapter Box NATURAL in Chapter 2}.

KR2: Due to a combination of heat and drought, substantive agricultural production losses are projected for most European areas over the 21st century, which will not be offset by gains in Northern Europe (*high confidence*). Yield losses for maize will reach 50% in response to 3°C GWL, especially in Southern Europe. Yields of some crops (e.g., wheat) may increase in Northern Europe if warming does not exceed 2°C (*medium confidence*).

<sup>1</sup> In this Report, the following summary terms are used to describe the available evidence: limited, medium or robust; and for the degree of agreement: low, medium or high. A level of confidence is expressed using five qualifiers: very low, low, medium, high and very high, and is typeset in italics (e.g., *medium confidence*). For a given evidence and agreement statement, different confidence levels can be assigned, but increasing levels of evidence and degrees of agreement are correlated with increasing confidence.

While irrigation is an effective adaptation option for agriculture, the ability to adapt using irrigation will be increasingly limited by water availability, especially in response to GWL above 3°C (*high confidence*) {13.5.1;13.5.2;13.10.2.2}.

KR3: Risk of water scarcity will become high at 1.5°C and very high at 3°C GWL in Southern Europe (*high confidence*), and increase from moderate to high in Western Central Europe (*medium confidence*). In Southern Europe, more than a third of the population will be exposed to water scarcity at 2°C GWL; under 3°C GWL, this risk will double, and significant economic losses in water- and energy-dependent sectors may arise (*medium confidence*). For Western Central and Southern Europe, and for many cities, the risk of water scarcity will be strongly increasing under 3°C GWL. Adaptation becomes increasingly difficult at 3°C GWL and above, due to geophysical and technological limits; hard limits are *likely*<sup>2</sup> first reached in parts of Southern Europe {13.2.1;13.2.2;13.6.1;13.10.2.3}.

KR4: Due to warming, changes in precipitation and sea level rise (SLR), risks to people and infrastructures from coastal, riverine and pluvial flooding will increase in Europe (*high confidence*). Risks of inundation and extreme flooding will increase with the accelerating pace of SLR along Europe's coasts (*high confidence*). Above 3°C GWL, damage costs and people affected by precipitation and river flooding may double. Coastal flood damage is projected to increase at least tenfold by the end of the 21st century, and even more or earlier with current adaptation and mitigation (*high confidence*). Sea level rise represents an existential threat for coastal communities and their cultural heritage, particularly beyond 2100 {13.2.1;13.2.2;13.6.2;13.10.2.4;Box 13.1; Cross-Chapter Box SLR in Chapter 3).

**European cities are hotspots for multiple risks of increasing temperatures and extreme heat, floods and droughts (high confidence).** Warming beyond 2°C GWL is projected to result in widespread impacts on infrastructure and businesses (high confidence). These impacts include increased risks for energy supply (high confidence) and transport infrastructure (medium confidence), increases in air conditioning needs (very high confidence) and high water demand (high confidence) {13.2.2;13.6.1;13.7.1;13.10.2}.

European regions are affected by multiple key risks, with more severe consequences in the south than in the north (*high confidence*). These risks may co-occur and amplify each other, but there is uncertainty about their interactions and their quantifications. There is *high confidence* that consequences for socioeconomic and natural systems will be substantial: the number of people exposed to KRs and economic losses are projected to at least double at 3°C GWL compared with 1.5°C GWL (*medium confidence*); and increased risks are also projected for biodiversity and ecosystem services, such as carbon regulation. The risks resulting from changes in climatic and non-climatic drivers in many sectors is a key gap in knowledge (*high confidence*). This gap prevents the precise assessment of systemic risks, socio-ecological tipping points and limits to adaptation {13.10.2;13.10.3;13.10.4}.

Climate risks from outside Europe are emerging due to a combination of the position of European countries in the global supply chain and shared resources (*high confidence*). There is emerging evidence that climate risks in Europe may also impact financial markets, food production and marine resources beyond Europe. Exposure of European countries to inter-regional risks can be reduced by international governance and collaboration on adaptation in other regions (*medium confidence*) {13.5.2;13.9.1;13.9.2;13.11; Cross-Chapter Box INTEREG in Chapter16}.

#### What Are the Solutions, Limits and Opportunities of Adaptation?

There are a growing range of adaptation options available today to deal with future climate risks (high confidence). Examples of adaptation to the key risks include: behavioural change combined with building interventions, space cooling and urban planning to manage heat risks (KR1); restoration, expansion and connection of protected areas for ecosystems, while generating adaptation and mitigation benefits for people (KR1: heat); irrigation, vegetation cover, changes in farming practices, crop and animal species, and shifting planting (KR2: agriculture); efficiency improvements, water storage, water reuse, early warning systems and land-use change (KR3: water scarcity); early warning systems, reserving space for water and ecosystembased adaptation, sediment or engineering-based options, land-use change and managed retreat (KR4: flooding). Nature-based Solutions for flood protection and heat alleviation are themselves under threat from warming, extreme heat, drought and SLR (high confidence) {13.2.2;13.3.2;13.4.2;13.5.2;13.6.2;13.7.2;13.8.2;13.9.4;13.10.2;13.11}.

In many parts of Europe, existing and planned adaptation measures are not sufficient to avoid the residual risk, especially beyond 1.5°C GWL (*high confidence*). Residual risk can result in losses of habitat and ecosystem services, heat related deaths (KR1), crop failures (KR2), water rationing during droughts in Southern Europe (KR3) and loss of land (KR4) (*medium confidence*). At 3°C GWL and beyond, a combination of many, maybe even all, adaptation options are needed, including transformational changes, to reduce residual risk (*medium confidence*). {13.2.2;13.3.2;13.4.2;13.5.2;13.6.2;13.7.2;13.8.2;13.9.4;13.10.2;13.11}.

Although adaptation is happening across Europe, it is not implemented at the scale, depth and speed needed to avoid the risks (high confidence). Many sectors and systems, such as flood risk management, critical infrastructure and reforestation, are on self-reinforcing development paths that can result in lock-ins and prevent changes needed to reduce risks in the long term and achieve adaptation targets. Forward-looking and adaptive planning can prevent path dependencies and maladaptation, and ensure timely action (*high confidence*). Monitoring climate change, socioeconomic developments and progress on implementation is critical in assessing if and when further actions are needed, and evaluating whether adaptation is successful {13.2.2;13.10.2;13.11.1;13.11.2;13.11.3; Cross-Chapter Box DEEP in Chapter 17}.

<sup>2</sup> In this Report, the following terms are used to indicate the assessed likelihood of an outcome or a result: virtually certain 99–100% probability, very likely 90–100%, likely 66–100%, about as likely as not 33–66%, unlikely 0–33%, very unlikely 0–10% and exceptionally unlikely 0–1%. Additional terms (extremely likely 95–100%, more likely than not >50–100% and extremely unlikely 0–5%) may also be used when appropriate. Assessed likelihood is typeset in italics (e.g., very likely).

Systemic barriers constrain the implementation of adaptation options in vulnerable sectors, regions and societal groups (*high confidence*). Key barriers are limited resources, lack of private-sector and citizen engagement, insufficient mobilisation of finance, lack of political leadership and low sense of urgency. Most of the adaptation options to the key risks depend on limited water and land resources, creating competition and trade-offs, also with mitigation options and socioeconomic developments (*high confidence*). Europe will face difficult decisions balancing these trade-offs. Novel adaptation options are pilot tested across Europe, but upscaling remains challenging. Prioritisation of options and transitions from incremental to transformational adaptation are limited due to vested interests, economic lock-ins, institutional path dependencies and prevalent practices, cultures, norms and belief systems {13.11.1;13.11.2;13.11.3}.

Several windows of opportunity emerge to accelerate climate resilient development (CRD) (medium confidence). Such windows are either institutionalised (e.g., budget cycles, policy reforms and evaluations, infrastructure investment cycles) or open unexpectedly (e.g., extreme events, COVID-19 recovery programmes). These windows can be used to accelerate action through mainstreaming and transformational actions (medium confidence). This CRD is visible in European cities, particularly in green infrastructure, energy-efficient buildings and construction, and where co-benefits (e.g., to health, biodiversity) have been identified. Private-sector adaptation takes place mostly in response to extreme events or regulatory, shareholder or consumer pressures and incentives (medium confidence) {13.11.3; Box 13.3; Cross-Chapter Box COVID in Chapter 7}.

Closing the adaptation gap requires moving beyond short-term planning and ensuring timely and adequate implementation (*high confidence*). Inclusive, equitable and just adaptation pathways are critical for CRD. Such pathways require consideration of SDGs, gender and Indigenous knowledge and local knowledge (IKLK) and practices. The success of adaptation will depend on our understanding of which adaptation options are feasible and effective in their local context (high confidence). Long lead times for nature-based and infrastructure solutions or planned relocation require implementation in the coming decade to reduce risks in time. To close the adaptation gap, political commitment, persistence and consistent action across scales of government, and upfront mobilisation of human and financial capital, is key (high confidence), even when the benefits are not immediately visible {13.2.2;13.8;13.11; Cross-Chapter Box GENDER in Chapter 18}.

# 13.1 Point of Departure

# 13.1.1 Introduction and Geographical Scope

This regional chapter on climate-change impacts, vulnerabilities and adaptations in Europe examines the impacts on the sectors, regions and vulnerable populations of Europe, assesses the causes of vulnerability and analyses ways to adapt, thereby considering socioeconomic developments, land-use change and other non-climatic drivers. Compared with AR5 and in the context of the Paris Agreement (2015), we place emphasis on the planned and implemented solutions, assess their feasibility and effectiveness, and consider the Sustainable Development Goals (SDG) and shared socioeconomic pathways (SSPs). Global warming level (GWL) refers to global climate-change emissions relative to pre-industrial levels, expressed as global surface air temperature (Section 1.6.2; Chen et al., 2021).

The chapter generally follows the overall structure of AR6 WGII. We first present our point of departure (the present section) followed by the key sectors, starting with water, as water is interconnected and of fundamental importance to subsequent sections (Sections 13.2–13.8). For each section, we assess the observed impacts and projected risks, solution space and adaptation options, and knowledge gaps. The

solution space is defined as the space within which opportunities and constraints determine why, how, when and who adapts to climate risks (Haasnoot et al., 2020a). Section 13.9 discusses impacts and adaptation beyond Europe, followed by the key risks for Europe (Section 13.10). The chapter ends with an assessment of the adaptation solution space, CRD pathways and SDGs (13.11), although recognising that scientific literature on these aspects is only slowly beginning to emerge.

With the rapidly growing body of scientific literature since WGII AR5 (Callaghan et al., 2020), our assessment prioritises systematic reviews, meta-analyses, and synthesis papers and reports. Feasibility and effectiveness assessments use revised methods developed for the Special Report of Global warming of 1.5°C (de Coninck et al., 2018; Singh et al., 2020). Protocols, as well as supporting material for figures and tables, can be found in the Supplementary Material.

The geographical scope and subdivision of European land, coastal and ocean regions is largely the same as in WGII AR5 Chapter 23 (Kovats et al., 2014): Southern Europe (SEU), Western Central Europe (WCE), Eastern Europe (EEU) and Northern Europe (NEU). Note that WGI assesses a larger region for the Mediterranean (MED) which includes North Africa and the Middle East compared with the assessment in this chapter (SEU). The European part of the Arctic region is not

# Geographical subdivision of land and ocean regions of Europe

Polygon delineations represent the boundaries used for the regional synthesis of historical trends and future climate change projections used in the Assessment Reports of the IPCC WGI.

- (a) Northern Europe (NEU)
- (b) Eastern Europe (EEU)
- (c) Western and Central Europe (WCE)
- (d) Southern Europe (SEU) \*

#### European marine sub-regions

(i) Northern European Seas (NEUS)

- (ii)Temperate European Seas (TEUS)
- (iii) Southern European Seas (SEUS)

13

\* Different from the WGI Mediterranean (MED) which includes also the eastern and southern countries bordering the Mediterranean.

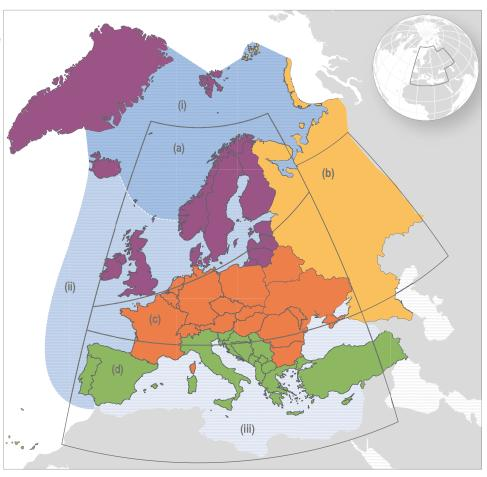


Figure 13.1 | Geographical subdivision of land (a,b,c,d) and ocean (i,ii,iii) regions of Europe. The overlay represents the WGI AR6 (IPCC, 2021) subdivisions for climate-change projections of land, while the colour coding indicates the European countries (or, in case of the Russian Federation, the European part of the country, EEU, used for this chapter). Note that in the WGI AR6 report, MED includes both Southern Europe and Northern Africa, while this chapter includes only the northern (European) part of the MED region. To distinguish between the two the region is called SEU here.

systematically assessed here, as it is extensively captured in Cross-Chapter Paper 6. Information relevant to Europe is also synthesised in the CCPs (Cross-Chapter Papers), including European biodiversity hotspots (Cross-Chapter Paper 1), coastal cities and settlements (Cross-Chapter Paper 2), Mediterranean regions (Cross-Chapter Paper 4) and mountains (Cross-Chapter Paper 5). European seas are broadly divided by latitude into (i) European Arctic waters (NEUS), (ii) European temperate seas (TEUS) and (iii) southern seas with the Mediterranean and the Black Sea (SEUS) (Figure 13.1).

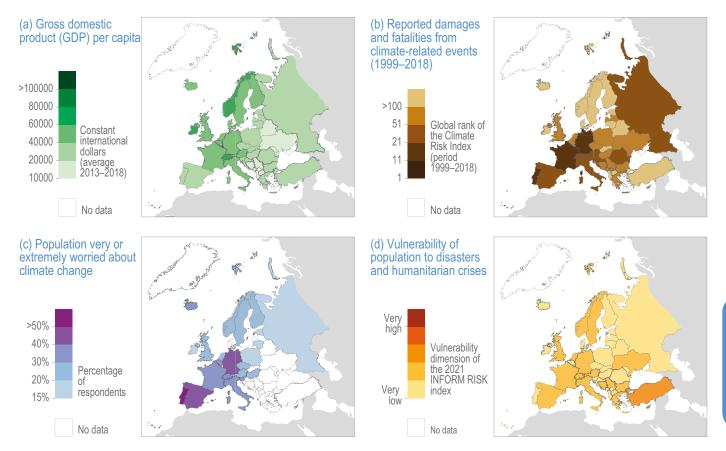
# 13.1.2 Socioeconomic Boundary Conditions

The adaptive capacity, as measured by the GDP per capita, tends to be higher in northern and western parts of Europe (Figure 13.2a). In recent decades, climate change has led to substantial losses and damages to people and assets across Europe, mostly from riverine flooding, heatwaves and storms (Figure 13.2b). Public concern about climate change, which is an indicator of the intention to mitigate and adapt, is particularly high in parts of SEU and WCE (Figure 13.2c). Current vulnerability to extreme weather and climatic events in European countries is low to moderate compared with the rest of the world (Figure 13.2d).

# 13.1.3 Impact Assessment of Climate Change Based on Previous Reports

The main findings of previous reports, particularly the WGII AR5 (Kovats et al., 2014) and the IPCC Special Report on 1.5°C (Hoegh-Guldberg et al., 2018), highlighted the impacts of warming and rainfall variations and their extremes on Europe, particularly SEU and mountainous areas. At 2°C GWL, 9% of Europe's population was projected to be exposed to aggravated water scarcity, and 8% of the territory of Europe were characterised to have a high or very high sensitivity to desertification (UNEP/UNECE, 2016). These impacts are driven by changes in temperature, precipitation, irrigation developments, population growth, agricultural policies and markets (EEA, 2017a). Heat is a main hazard for high-latitude ecosystems (Kovats et al., 2014; Jacob et al., 2018; Hock et al., 2019). The majority of mountain glaciers lost mass during the past two decades, and permafrost in the European Alps and Scandinavia

# Damages to people and assets, vulnerability and adaptive capacity across Europe



#### Figure 13.2 | Indicators of reported damages to people and assets, vulnerability and adaptive capacity across European countries:

(a) GDP per capita (average 2013-2018), in constant 2011 international dollars (World Bank, 2020);

(b) exposure as measured by the global rank of the Climate Risk index, which is based on economic damages and fatalities due to climate-related extreme weather events between 1999 and 2018 (Germanwatch, 2020);

(c) level of climate-change concern among a representative weighted sample of residents 15 years and older in private households (European Social Survey, 2020); and

(d) vulnerability to disasters and humanitarian crisis in 2021. The index is based on socioeconomic factors (development, inequality and aid dependency) and vulnerable groups (DRMKC, 2020).

is decreasing (Hock et al., 2019). In Central Europe, Scandinavia and Caucasus, mountain glaciers were projected to lose 60–80% of their mass by the end of the 21st century (Hock et al., 2019). The combined impacts on tourism, agriculture, forestry, energy, health and infrastructure were suggested to make SEU highly vulnerable and increase the risks of failures and vulnerability for urban areas (Kovats et al., 2014). Previous reports stated that the adaptive capacity in Europe is high compared with other regions of the world, but that there are also limits to adaptation from physical, social, economic and technological factors. Evidence suggested that staying within 1.5°C GWL would strongly increase Europe's ability to adapt to climate change (de Coninck et al., 2018).

#### 13.1.4 European Climate: Main Conclusions of WGI AR6

Changes in several climatic-impact drivers have already emerged in all regions of Europe: increases in mean temperature and extreme heat, and decreases in cold spells (Ranasinghe et al., 2021; Seneviratne et al., 2021). Lake and river ice has decreased in NEU, WCE and MED, and sea ice in NEUS (Fox-Kemper et al., 2021; Ranasinghe et al., 2021). With increasing warming, confidence in projections is increasing

# **Observed and projected climate impact drivers for Europe** Observations from 1970–2019, Projected changes based on warming levels

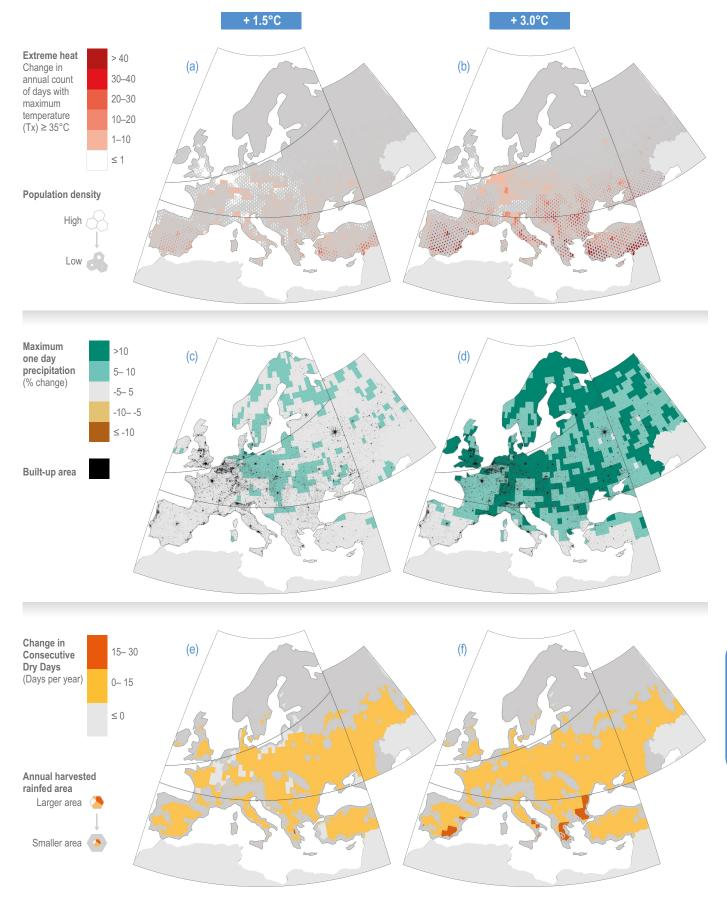
for more drivers (Figure 13.3). Mean and maximum temperatures, frequencies of warm days and nights, and heatwaves have increased since 1950, while the corresponding cold indices have decreased (*high confidence*) (Ranasinghe et al., 2021; Seneviratne et al., 2021). Average warming will be larger than the global mean in all of Europe, with largest winter warming in NEU and EEU and largest summer warming in MED (*high confidence*) (Gutiérrez et al., 2021; Ranasinghe et al., 2021). An increase in hot days and a decrease in cold days are *very likely* (Figure 13.4a,b). Projections suggest a substantial reduction in European ice glacier volumes and in snow cover below elevations of 1500–2000 m, as well as further permafrost thawing and degradation, during the 21st century, even at a low GWL (*high confidence*) (Ranasinghe et al., 2021).

The assessment of climate change in WGI AR6 concludes that during recent decades mean precipitation has increased over NEU, WCE and EEU, while magnitude and sign of observed trends depend substantially on time period and study region in MED (*medium confidence*) (Douville et al., 2021; Gutiérrez et al., 2021; Ranasinghe et al., 2021). Precipitation extremes have increased in NEU and EEU (*high confidence*) (Seneviratne et al., 2021), vary spatially in WCE

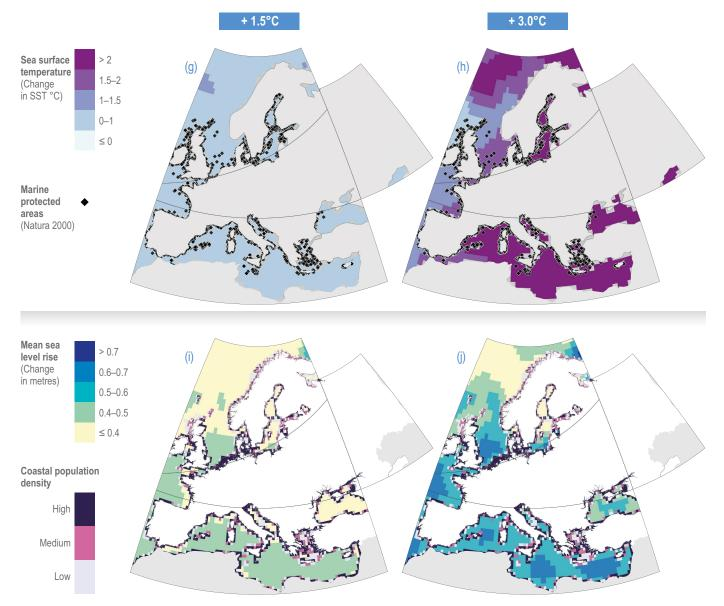


Figure 13.3 | Observed and projected direction of change in climate-impact drivers at 1.5°C and 4°C GWL for European sub-regions and European seas. (Assessment from Gutiérrez et al., 2021; Ranasinghe et al., 2021; Seneviratne et al., 2021).

# Climate impacts drivers and socio-ecological vulnerabilities







the baseline period 1995–2014, combined with information on present exposure or vulnerability:
 (a,b) number of days with temperature maximum above 35°C (TX35) and population density (European Comission, 2019);
 (c,d) daily precipitation maximum (R × 1 d) and built-up area (JRCdatacatalogue, 2021);

- (e,f) consecutive dry days and annual harvested rain-fed area (Portmann et al., 2010);
- $(\mathbf{g},\mathbf{h})$  sea surface temperature and marine protected areas (EEA, 2021b); and
- (k,I) sea level rise (SLR) and coastal population (Merkens et al., 2016). The SLR data consider the long-term period (2081–2100) and SSP1–2.6 for (i) and SSP3–7.0 for (j).

Figure 13.4 | Changes in climate hazards for global warming levels of 1.5°C and 3°C based on the CMIP6 ensemble (Gutiérrez et al., 2021) with respect to

(medium confidence) and have not changed in MED (low confidence). For >2°C GWL, of mean precipitation in NEU in winter is increasing and decreasing in MED in summer (high confidence). A widespread increase of precipitation extremes is projected for >2°C GWL for all sub-regions (high confidence), except for MED where no change or decrease is projected in some areas (Figure 13.4c,d; Gutiérrez et al., 2021; Ranasinghe et al., 2021). WGI assessed projections for meteorological, agricultural/ecological and hydrological drought (Ranasinghe et al., 2021) with *low confidence* in the direction of change in NEU, WCE and EEU at 1.5°C GWL. MED is projected to be most affected within Europe with all types of droughts increasing for 1.5°C (*medium confidence*) and 4°C GWL (*high confidence*). At 4°C GWL, hydrological droughts in NEU, WCE and EEU will increase (*medium confidence*). Projections for the 21st century show increases in storms across all of Europe (*medium confidence*) for >2°C GWL with a decrease in their frequency in the MED (Ranasinghe et al., 2021).

Sea surface warming between 0.25°C and 1°C has been observed in all regions over recent decades (*high confidence*) (Ranasinghe et al., 2021) and are projected to continue increasing (*high confidence*), particularly in the SEUS and at the NEUS (Figure 13.4g,h; Gutiérrez et al., 2021). Salinity has increased in the SEUS and decreased in NEUS and is projected to continue (*medium confidence*) (Fox-Kemper et al., 2021). European waters have been, and will continue, acidifying (*virtually certain*) (Eyring et al., 2021; Szopa et al., 2021), resulting in a mean decrease of surface pH of about 0.1 and 0.3 pH units at 1.5°C and 3°C GWL with the largest changes at high latitudes (Gutiérrez et al., 2021).

Relative sea level has risen along the European coastlines (Ranasinghe et al., 2021), regionally mitigated by post-glacial rise of land masses in Scandinavia (Fox-Kemper et al., 2021). This SLR will *very likely* continue to increase during the 21st century (Figure 13.4k,l) (*high confidence*), with regional deviations from global mean SLR (*low confidence*). Extreme water levels, coastal floods and sandy coastline recession are projected to increase along many European coastlines (*high confidence*) (Ranasinghe et al., 2021).

# 13.2 Water

# 13.2.1 Observed Impacts and Projected Risks

#### 13.2.1.1 Risk of Coastal Flooding and Erosion

Almost 50 million Europeans live within 10 m above mean sea level (Vousdoukas et al., 2020; McEvoy et al., 2021). Without further adaptation (Section 13.2.2), flood risks along Europe's low-lying coasts and estuaries will increase due to SLR compounded by storm surges, rainfall and river runoff (high confidence) (Mokrech et al., 2015; Arns et al., 2017; Sayol and Marcos, 2018; Vousdoukas et al., 2018a; Bevacqua et al., 2019; Couasnon et al., 2020). The population at risk of a 100-year flood event starts to rapidly increase beyond 2040 (Vousdoukas et al., 2018a) reaching 10 million people under RCP8.5 by 2100, but it stays just below 10 million people under RCP2.6 by 2150 (Figure 13.5; Haasnoot et al., 2021b) assuming present population and protection. The number of people at risk is projected to increase and risk to materialise earlier especially in response to increasing population under SSP5 (Vousdoukas et al., 2018a; Haasnoot et al., 2021b). Under high rates of SLR resulting from rapid ice sheet loss from Antarctica, risks may increase by a third by 2150 (Haasnoot et al., 2021b). Expected annual (direct) damages due to coastal flooding are projected to rise from 1.3 billion EUR today to 13-39 billion EUR by 2050 between 2°C and 2.5°C GWL and 93-960 billion EUR by 2100 between 2.5° and 4.4°C GWL, largely depending on socioeconomic developments (Cross-Chapter Box SLR in Chapter 3; Vousdoukas et al., 2018a) (high confidence in the sign; low confidence in the numbers). UNESCO World Heritage sites in the coastal zone are at risk due to SLR, coastal erosion and flooding (Section 13.8.1.3; Cross-Chapter Paper 4; Marzeion and Levermann, 2014; Reimann et al., 2018b) as are coastal landfills and other key infrastructures in Europe (AR6/ SROCC; Brand et al., 2018; Beaven et al., 2020).

Observations indicate that soft cliffs and beaches are most affected by erosion in Europe with, for example, 27–40% of Europe's sandy coast eroding today, without climate change being identified as the main

driver so far (Pranzini et al., 2015; Luijendijk et al., 2018; Mentaschi et al., 2018; Oppenheimer et al., 2019). SLR will increase coastal erosion of sandy shorelines (*high confidence*) (Ranasinghe et al., 2021), but there is *low confidence* in quantitative values assessment of erosion rates and amounts (Athanasiou et al., 2019; Le Cozannet et al., 2019; Thieblemont et al., 2019). Without nourishment or other natural or artificial barriers to erosion, sandy shorelines could retreat by about 100 m in Europe at 4°C GWL; limiting warming to 3°C GWL could reduce this value by one-third (Vousdoukas et al., 2020).

# 13.2.1.2 Risks Related to Inland Water

# 13.2.1.2.1 Riverine and pluvial flooding

Precipitation has raised river flood hazards in WCE and the UK by 11% per decade from 1960 to 2010 and decreased in EEU and SEU by 23% per decade (Douville et al., 2021; Ranasinghe et al., 2021). The most recent three decades had the highest number of floods in the past 500 years with increases in summer (Blöschl et al., 2020). Economic flood damages increased strongly, reflecting increasing exposure of people and assets (Visser et al., 2014; Hoegh-Guldberg et al., 2018; Merz et al., 2021).

Projections indicate a continuation of the observed trends of river flood hazards in WCE (high confidence) of 10% at 2°C GWL and 18% at 4.4°C GWL, and a decrease in NEU and SEU (medium confidence) with, respectively, 5 and 11% in NEU and SEU for a 100-year peak flow, making Europe one of the regions with the largest projected increase in flood risk (Di Sante et al., 2021; Ranasinghe et al., 2021). While there is disagreement on the magnitude of economic losses and people affected, there is *high agreement* on direction of change, particularly in WCE (Alfieri et al., 2018). New research increases confidence in AR5 statements that without adaptation measures, increases in extreme rainfall will substantially increase direct flood damages (e.g., Madsen et al., 2014; Alfieri et al., 2015a; Alfieri et al., 2015b; Blöschl et al., 2017; Dottori et al., 2020; Mentaschi et al., 2020). With low adaptation, damages from river flooding are projected to be three times higher at 1.5°C GWL, four times at 2°C GWL and six times at 3°C GWL (Alfieri et al., 2018; Dottori et al., 2020). At 2°C GWL, the incidence of summer floods is expected to decrease across the whole alpine region, whereas winter and spring floods will increase due to extreme precipitation (Gobiet et al., 2014) and snowmelt-driven runoff (Coppola et al., 2018).

Pluvial flooding and flash floods due to intense rainfall constitute most flood events in SEU and a substantial risk in other European regions (Cross-Chapter Paper 4; Llasat et al., 2016; Rudd et al., 2020). The majority (56%) of flood events between 1860 and 2016 were flash floods (Paprotny et al., 2018a). These floods had considerable impacts including danger to human lives, for example, causing total economic damage of 1 billion USD in Copenhagen (Denmark) in 2011 (Wójcik et al., 2013), damage to private households of more than 70 million EUR in Münster (Germany) in 2014 (Spekkers et al., 2017) and during the 2021 floods in Belgium, Germany and the Netherlands over 200 deaths, damage to thousands of homes and disrupted water and electricity supply (Kreienkamp et al., 2021). The intensity and frequency of heavy rainfall events is projected to increase (*high confidence*) (Figure 13.3; Ranasinghe et al., 2021). Combined with

increasing urbanisation, the risk of pluvial flooding is projected to increase (Westra et al., 2014; Rosenzweig et al., 2018; Papalexiou and Montanari, 2019). Small catchments, steep river channels and cities are particularly vulnerable due to large areas of impermeable surfaces where water cannot penetrate (Section 13.6).

#### 13.2.1.2.2 Low Flows and Water Scarcity

The frequency and severity of low flows are projected to increase, making streamflow drought and water scarcity more severe and persistent in SEU and WCE (medium confidence) (Figure 13.3; Ranasinghe et al., 2021), but decreases are projected in most of NEU except the southern UK (Forzieri et al., 2014; Prudhomme et al., 2014; Schewe et al., 2014; Roudier et al., 2016; Ranasinghe et al., 2021). In EEU, uncertainty about changes in water scarcity pose distinct challenges for adaptation (Greve et al., 2018). At 1.5°C GWL, the number of days with water scarcity (water availability as opposed to water demand) and drought will increase slightly in SEU (Schleussner et al., 2016; Naumann et al., 2018), resulting in 18% of the population exposed to at least moderate water scarcity, increasing to 54% at 2°C GWL (Byers et al., 2018). Moderate water scarcity is emerging in some parts of WCE (Bisselink et al., 2018) increasing to16% of the population under 2°C GWL and SSP2 (Byers et al., 2018). Under 4°C GWL, areas in WCE experience water scarcity, especially in summer and autumn. Future intensive water use can aggravate the situation, in particular in SEU (Sections 13.5.1, 13.10.3).

Groundwater abstraction rates reach up to 100 million m<sup>3</sup> yr<sup>-1</sup> across WCE and SEU, and exceed 100 million m<sup>3</sup> yr<sup>-1</sup> in parts of SEU (Wada, 2016). Low recharge rates lead to a depletion of groundwater resources in parts of SEU and WCE (Doll et al., 2014; Wada, 2016; de Graaf et al., 2017), increasing the impacts on water scarcity in SEU. Groundwater pumping and declines in groundwater discharge already threaten environmental flow limits in many European catchments, especially in SEU, extending to almost all basins and sub-basins within the next 30–50 years (de Graaf et al., 2019).

The combined effect of increasing water demand and successive dry climatic conditions further exacerbates groundwater depletion and lowers groundwater levels in SEU but also WCE (Goderniaux et al., 2015). Declines in groundwater recharge of up to 30% further increase groundwater depletion (Aeschbach-Hertig and Gleeson, 2012) especially in SEU and semiarid to arid regions (Moutahir et al., 2017). Even in WCE and NEU, projected increases in groundwater abstraction will impact groundwater discharge, threatening sustaining environmental flows under dry conditions (de Graaf et al., 2019).

The risks for soil moisture drought are projected to increase in WCE and SEU for all climate scenarios (Grillakis, 2019; Tramblay et al., 2020; Ranasinghe et al., 2021). At 3°C GWL compared with 1.5°C GWL, the drought area will increase by 40% and the population under drought by up to 42%, especially affecting SEU, and to a lesser extent in WCE (Samaniego et al., 2018).

# Box 13.1 | Venice and Its Lagoon

Venice and its lagoon are a UNESCO World Heritage Site. This socio-ecological system is the result of millennia of interactions between people and the natural environment. It is exposed to climatic and non-climatic hazards: more frequent floods, warming, pollution, invasive species, reduction of salt marshes, hydrodynamic and bathymetric changes, and waves generated by cruise ships and boat traffic.

The elevation of the average city pedestrian level and of its inner historic area are, respectively, 105 and 55 cm above the present relative mean sea level (RMSL). Consequently, even small surges and compound events cause floods when they coincide with high tide (Lionello et al., 2021a). During the 20th century, RMSL rose at about 2.5 mm yr<sup>-1</sup> due to SLR and land subsidence (Zanchettin et al., 2021). The frequency of floods affecting the city has increased from once per decade in the first half of the 20th century to 40 times per decade in the period 2010–2019 (Figure Box 13.1.1a).

In 1973, the Italian government established a legal framework for safeguarding Venice and its lagoon. Construction of the flood protection system started in 2003 and was used for the first time in October 2020 (Lionello et al., 2021b). This system of mobile barriers (MoSE) closes the lagoon inlets to avoid floods when needed, while under normal conditions they lay on the seabed, thus allowing ship traffic and the exchange between the lagoon and the sea (Molinaroli et al., 2019). To prevent flooding of the central monument area, additional measures have been proposed including inlets, expansion of salt marshes and pumping seawater into deep brackish aquifers to raise the city's level (Umgiesser, 1999; Umgiesser, 2004; Teatini et al., 2011).

Without adaptation, potential economic damages between 7 and 17 billion EUR have been estimated for the next 50 years (Caporin and Fontini, 2016). Additionally, the ecosystem is vulnerable to warming (Solidoro et al., 2010) and SLR (Day Jr et al., 1999; Marani et al., 2007). The duration of the closure of the lagoon inlets is expected to increase from 2 to 3 weeks yr<sup>-1</sup> for RMSL rises of 30 cm, to 2 months yr<sup>-1</sup> for 50 cm and 6 months yr<sup>-1</sup> for 75 cm (Figure Box 13.1.1b; Umgiesser, 2020; Lionello et al., 2021b), resulting in disconnection from the sea for most of the time for RMSL rise exceeding 75 cm. Frequent closures of the inlets would prevent ship traffic and in/outflow of water. For Venice, adaptation pathways considering the full range of plausible RMSL (Figure Box 13.1.1c) levels are not available, indicating a long-term adaptation gap. As planning and implementation of adaptation of this extent can take several decades (Haasnoot et al., 2020b; Cross-Chapter Box SLR in Chapter 3), this increases the risk that the city will not be prepared in case of rapid SLR.

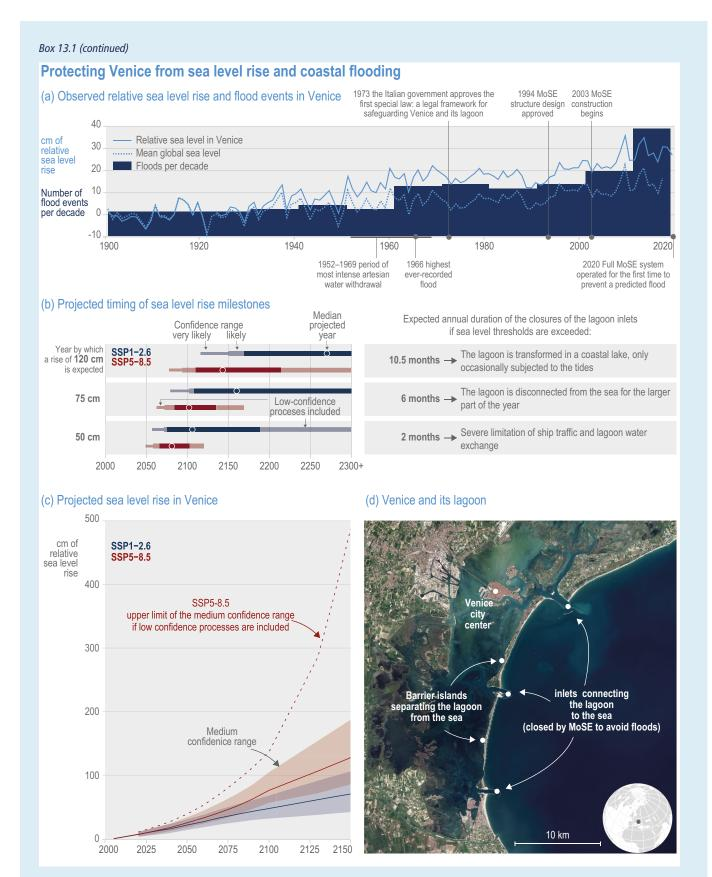


Figure Box 13.1.1 | Venice sea level rise (SLR) and coastal flooding: (a) evolution of relative and mean sea level in Venice and decadal frequency of floods above the safeguard level in the city centre (Frederikse et al., 2020; Lionello et al., 2021a; Lionello et al., 2021b; Zanchettin et al., 2021); (b) projected relative SLR at the Venetian coast (Fox-Kemper et al., 2021); "very likely" corresponds to 5–95th percentile range, "likely" to 17–83rd percentile range; (c) timing when critical relative sea level thresholds will be reached depending on scenarios and confidence level (Lionello, 2012; Umgiesser, 2020; Lionello et al., 2021a), the upper limit of the medium confidence range under SSP5–8.5 represents a low-likelihood, high-impact storyline, low confidence processes include ice sheet instability; (d) Landsat view of Venice and its lagoon with the three inlets connecting it to the Adriatic Sea.

# 13.2.1.2.3 Water Temperature and Quality

Water temperatures in rivers and lakes have increased over the past century by ~1–3°C in major European rivers (CBS, 2014; EEA, 2017a; Woolway et al., 2017). Warming is accelerating for all European river basins (Wanders et al., 2019) increasing by 0.8°C in response to 1.5°C GWL and 1.2°C for 3°C GWL relative to 1971–2000 (van Vliet et al., 2016a) aggravated by declines in summer river flow.

(Ground)water extractions or drainage have caused saltwater intrusions (Rasmussen et al., 2013; Ketabchi et al., 2016). During summer, seawater will also penetrate estuaries further upstream in response to reduced river flow and SLR, resulting in more frequent closure of water inlets in the downstream part of the rivers in a period when water is most needed (*high agreement, low evidence*) (e.g., Haasnoot et al., 2020b).

# 13.2.2 Solution Space and Adaptation Options

In recent decades water management in Europe has increasingly shifted towards integrated and adaptive strategies, with the most noticeable shifts in WCE (high confidence) (e.g., Kreibich et al., 2015; Bubeck et al., 2017). While adaptive strategies are increasingly considered as an approach to strengthen flexibility and implement climate-change adaptation actions, given deep uncertainty about the future (Ranger et al., 2013; Klijn et al., 2015; Bloemen et al., 2019; Hall et al., 2019; Pot et al., 2019), more traditional water management approaches still dominate across Europe (OECD, 2013; OECD, 2015; Wiering et al., 2017). Current measures focus on structural flood protection and water resources supply and play an important role to preserve present land use and development patterns. The long-term effectiveness of such measures is increasingly challenged by their reinforcing path dependency (e.g., flood defence and water supply attract developments which require further protection and supply). This path dependency limits the solution space and may hamper implementation of transformative measures, such as land-use change, to accommodate the water system (medium confidence) (Cross-Chapter Paper 2; Di Baldassarre et al., 2015; Kreibich et al., 2015; Alfieri et al., 2016; Gralepois et al., 2016; Welch et al., 2017; Di Baldassarre et al., 2018; Haer et al., 2020).

Water laws, policies and guidance documents increasingly mainstream climate impacts and adaptation options (Runhaar et al., 2018; Mehryar and Surminski, 2021), though not everywhere. Differences are apparent, for example, in coastal adaptation where most, but not all, countries are planning for SLR (Figure 13.5; McEvoy et al., 2021). Although the planning horizon of 2100 and 1-m SLR are most common (adjusted for local conditions), there are significant differences between countries (e.g., the high-end SLR value in 2100 ranges from 0.3 to 3 m), which may lead to unequal impacts over time (McEvoy et al., 2021).

#### 13.2.2.1 Flood Risk Management

Across Europe a range of measures have been implemented to address flood risk (Figure 13.6), with protection as the most used strategy (*high confidence*). Early warning and flood protection have been successful in

reducing vulnerability to coastal and riverine flooding (Jongman et al., 2015; Kreibich et al., 2015; Bouwer and Jonkman, 2018). Consequently, fatalities due to river flooding have decreased in Europe, despite similar numbers of people exposed (1990–2010 compared with 1980–1989) (Jongman et al., 2015; Paprotny et al., 2018a).

## 13.2.2.1.1 Coastal flood risk management

Further protection against coastal flooding is considered economically beneficial for densely populated areas (Lincke and Hinkel, 2018; Tiggeloven et al., 2020). At least 83% of flood damages due to coastal flooding could be avoided by elevating dykes along ~23–32% of Europe's coastline by 2100 (RCP4.5-SSP1, RCP8.5-SSP5) (Vousdoukas et al., 2020). Limitations of building flood defences include cost–benefit considerations in rural areas, available land and social acceptability in densely populated areas (Haasnoot et al., 2018; Hinkel et al., 2018; Meyerhoff et al., 2021).

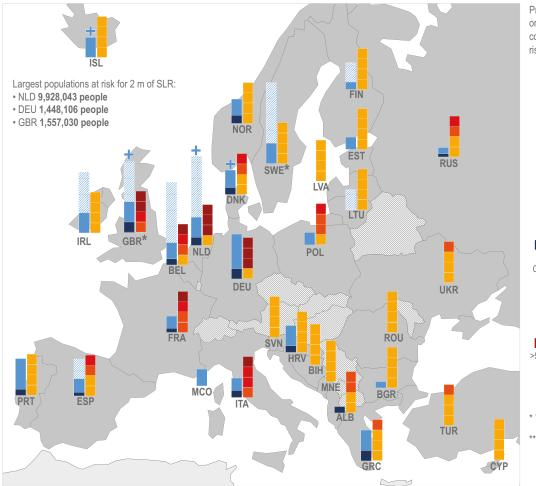
Nature-based Solutions (NbS) (e.g., wetlands) and sediment-based solutions (e.g., sand nourishment) are increasingly considered for environmental, economic and/or societal reasons (Cross-Chapter Box NATURAL in Chapter 2; Stive et al., 2013; Pranzini et al., 2015; Pinto et al., 2020; de Schipper et al., 2021). Coastal wetlands can be effective to reduce wave height and form habitats, but their feasibility and effectiveness is limited for densely populated areas with competing land use, runoff of pollution, sediment-starved deltas like the Rhine Delta (Edmonds et al., 2020) and rapid SLR (Kirwan et al., 2016; Oppenheimer et al., 2019; Haasnoot et al., 2020b). While losses of wetlands could be minor if warming stays below 1.7°C GWL, at high warming or SLR above 0.5 m large-scale losses of these habitats will impact their ecological importance, ecosystem function (Section 13.4; KR 1, Section 13.10.2) and their ability to protect coastlines (Roebeling et al., 2013; van der Spek, 2018; Wang et al., 2018; Xi et al., 2021). A combination with structural defences could reduce risk in urbanised coastal regions (high confidence). Accommodation through elevated or floating houses have been implemented and proposed locally within cities as part of a hybrid strategy together with protection and as a way of innovative urban development (Section 13.6.2; Cross-Chapter Paper 2; Penning-Rowsell, 2020; Storbjörk and Hjerpe, 2021).

Avoidance through restricting new developments in flood prone areas is applied along the coast of WCE and SEU (Harman et al., 2015; Lincke et al., 2020) and is considered a low-cost alternative to coastal defence at lower SLR. In SEU, an integrated coastal zone management (ICZM) protocol has been developed which requires a setback zone of 100 m from the coast in unprotected areas. Setback zones are projected to reduce impacts considerably in urbanised regions (Lincke et al., 2020). Planned relocation is increasingly considered as a realistic adaptation option in cases of extreme SLR (Haasnoot et al., 2021a; Lincke and Hinkel, 2021; Mach and Siders, 2021), for example, UK Shoreline Management Plans (Nicholls et al., 2013; Buser, 2020). Retreat is rarely applied in Europe (medium confidence), though it can have greater benefit-to-cost outcomes than protection, particularly in less populated parts of Europe (Lincke and Hinkel, 2021). Along parts of the coast in the UK (e.g., The Wash), Germany (e.g., Langeoog Island) and the Netherlands (e.g.,

# Risk and national adaptation planning to sea level rise in Europe

# (a) Amount of sea level rise used in national level planning per country and population at risk by amount of sea level rise per country

Grey = Coastal European Countries Hashed = Non-coastal European countries



Preparation for sea level rise (SLR) is ongoing, but the amount of SLR considered and the amount of people at risk varies by country.\*\*

Metres of Sea Level Rise

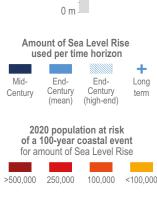
(Height of the bar)

4 m

3 m

2 m

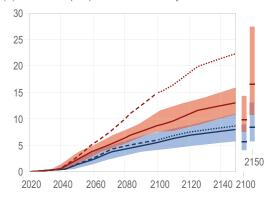
1 m



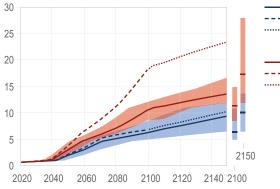
\* Typical values (large variation in values are used for GBR and SWE)

\*\*SLR guidance is used differently depending on the country considred (e.g., enforcing avoidance in land use planning, engineering guidance, long term planning of adaptation)

(b) Millions of people at risk of a 10-year flood event



#### (c) Millions of people at risk of a 100-year flood event



SSP1-2.6 population 2020
 SSP1-2.6 population change SSP1
 SSP1-2.6 constant population
 beyond 2100

SSP5-8.5 population 2020 ----SSP5-8.5 population change SSP5 SSP5-8.5 constant population beyond 2100

Figure 13.5 | Sea level rise (SLR) vulnerability and national planning in Europe:

(a) map of countries in Europe summarising the amount of SLR each country is planning for, at different time horizons (blue bars), and the present population (2020) at risk of a 100-year coastal flood event (orange bars) (Haasnoot et al., 2021b). The amounts of SLR and time horizons reflect national guidance or planning (local or project-based levels may differ) (McEvoy et al., 2021);

(b) projected population at risk to experience a 1-in-10-year coastal flood event under RCP2.6-SSP1 and RCP8.5-SSP5 assuming present protection and population levels, as well as population change according to, respectively, SSP1 and SSP5, based on Merkens (2016);

(c) projected population at risk to experience a 1-in-100-year coastal flood event under RCP2.6-SSP1 and RCP8.5-SSP5, assuming the present protection and population levels, as well as population change according to, respectively, SSP1 and SSP5, based on Merkens (2016) (based on Haasnoot et al., 2021b).

Confidence

Feasibility

<del>ത</del>

22 VI 💧 👬

g

# Effectiveness and feasibility of adaptation options for water-related climate impacts and risk in Europe

Impact type	Adaptation option	Effectiveness	- Economic	<ul> <li>Technologics</li> </ul>	<ul> <li>Institutional</li> </ul>	<ul> <li>Socio-cultura</li> </ul>	- Ecological	- Geophysical	- Evidence - Agreement	>
	Flood defenses (Protect)					) /	•			
	Flood preparedness and early warning plans (Protect/Accommodate)	• 2		Ó		/		/		)
Flooding - Coast/River	Planned relocation (Retreat)					•				
	No-build zone, restrict new developments (Avoidance)					/	/	/		
	Flood insurance (Supporting)	٠						/		
	Ecosystem based (e.g. wetlands, oyster reefs) (Protect)				/	/		1		
Flooding - Coast	Sediment based (e.g. nourishment) (Protect)					/		3		
	Wet and dry proofing (Accommodate)	•		/				/	• •	
	Ecosystem based (e.g. floodplain restoration, widening riverbed) (Protect)				/	/				
Flooding - River	Retention and diversion (Accommodate)				/	/	/	/	•	
	Wet and dry proofing (Accommodate)							/		)
	Retention: green roofs (Accommodate)	•	/	/	/	/				
Flooding - Pluvial	Retention: parks (Accommodate)		/		/	/				
	Update drainage systems and pumps (Accommodate)	/	•	/	/	/	/			
	Supply: Storage (reservoirs)		•				•			)
	Supply: Water diversion and transfer	• 4	•					/		
	Supply: Desalinization	5	•				) •			
	Supply: Water reuse					٠		/		
Water scarcity	Demand: Water saving and efficiency	•								
	Demand: Regulate distribution					/	/	/		
	Demand: Economic instruments						/	/		)
	Demand: Land management and cover change					/			•	
	Monitoring and operational management, drought early warning systems	•	0	•		/		/	• •	
Assessement score	<ul> <li>1 = Physically hampered in highly urbanized regions.</li> <li>2 = Low on preventing damage, medium on preventing fatalities.</li> <li>3 = Availability of sand can hamper feasibility in Southern Europe.</li> </ul>									

Medium High / = no/limited evidence

Low

4 = In Southern Europe, no evidence for other parts of Europe.

5 = Medium in Southern Europe and high in Western and Central Europe/Northern Europe.

Figure 13.6 | Effectiveness and feasibility of water-related adaptation options to achieve objectives under increasing climate hazards (Section SM13.9; Table SM13.1)

Westerschelde) retreat has been applied to restore salt marshes and to aid coastal defence (Haasnoot et al., 2019; Kiesel et al., 2020; Lincke and Hinkel, 2021).

# 13.2.2.1.2 Riverine and pluvial flood risk management

Structural flood protection (e.g., levees) is considered economically beneficial in densely populated areas (Alfieri et al., 2016; Dottori et al., 2020) and could reduce flood damage by ~45% as estimated under 1.5°C GWL and ~70% under 3°C GWL (Dottori et al., 2020).

Providing more room for water through NbS is increasingly considered (Kreibich et al., 2015) as they can reduce risk effectively at lower costs, except in places with limited space or in areas with large protection. Such measures include (forest) restoration for upstream retention, restoration of river channels and widening riverbeds for natural flood retention (Kreibich et al., 2015; Barth and Döll, 2016; Wyżga et al., 2018). Natural retention areas are estimated to be the most effective option to reduce riverine flood risk across Europe in the 21st century, followed by protection (*low evidence*) (Dottori et al., 2020).

Wet and dry proofing of buildings can be applied at household level. While measures taken at household level can reduce the risk of flooding, there is often insufficient investment (medium confidence) (Bamberg et al., 2017; Aerts et al., 2018). Reasons include low awareness or under-estimation of the risk (Kellens et al., 2013), low perceived efficacy of adaptation measures (van Valkengoed and Steg, 2019) and lack of financial support (Kreibich, 2011). In the long term, risk reduction

measures by governments are projected to outweigh floodproofing at household level, in particular in WCE, while for near-term household adaptation or regionally in SEU this could reduce risk more effectively (Haer et al., 2019). Relocation of households has occurred in response to river flood events (e.g., the 2013 flood events along the Danube River in Austria), with financial compensation playing a crucial role (Mayr et al., 2020; Thaler and Fuchs, 2020; Thaler, 2021).

Urban drainage infrastructure is designed based on historical rainfall intensities, and thus may not have sufficient capacity for increased future intensities (Dale et al., 2018). Adaptation options to pluvial flooding include large retention ponds, local green spaces and green roofs within cities (Zölch et al., 2017; Maragno et al., 2018; Babovic and Mijic, 2019; Ribas et al., 2020).

Early warning systems, insurance and behaviour change can complement protect and accommodate measures to limit residual risk (high confidence). Early warning systems have high monetary benefits (Pappenberger et al., 2015). Behavioural adaptation to flooding relies on recognition of the threat and capacity to respond, both of which are often lacking (Section 13.11.2.2; Bamberg et al., 2017; Haer et al., 2019). Flood risk insurance and compensation systems vary across European countries, ranging from post-disaster payments by governments and compulsory flood insurance, to public-private partnerships where the state acts as reinsurer (Keskitalo et al., 2014; Surminski et al., 2015; Hanger et al., 2018). Risk-based insurance premiums can induce riskaverting behaviour but may become unaffordable to poor households and some households in high-risk zones (Hudson, 2018; Surminski, 2018). Increasing future flood risks due to both climatic and socioeconomic change could overburden government budgets (medium confidence) (Section 13.11.2; Paudel et al., 2015; Mysiak and Perez-Blanco, 2016; Schinko et al., 2017; Mochizuki et al., 2018), resulting in unavailable or unaffordable insurance for private customers (Section 13.8.3; Hudson et al., 2016; Surminski, 2018), and underfunding and insufficient solvency of insurance companies (Section 13.6.2.5; Lamond and Penning-Rowsell, 2014). Local knowledge about disastrous flood events in the past can be lost across generations, leading to (re)-settlement in flood-prone areas (Fanta et al., 2019).

Limits to adaptation to extremely high SLR scenarios have been identified for coastal defences, such as the Venice MoSE barrier (see Box 13.1), Thames Barrier in the UK (Ranger et al., 2013) and the Maeslant Barrier in the Netherlands (Kwadijk et al., 2010; Haasnoot et al., 2020b). However, the scale and pace of adaptation required to face high-end SLR scenarios along all coasts of Europe has been poorly studied. Given the lead and long lifetime of large critical infrastructures, there is a growing need to look beyond 2100 to support the design of new infrastructures (Cross-Chapter Box SLR in Chapter 3).

#### 13.2.2.2 Water Resources Management

Planning adaptation to water scarcity has centred on increasing the availability and supply of freshwater through water storage, diversification of sources and water diversion and transfer (*high confidence*). Reservoirs are costly, have negative environmental impacts and will not be sufficient under higher warming levels in every place (Papadaskalopoulou et al., 2015a; Di Baldassarre et al., 2018; Garnier and Holman, 2019). Wastewater reuse is considered a low-cost and effective measure where wastewater is available (Lavrnic et al., 2017; De Roo et al., 2020), but public acceptance for domestic reuse is presently limited (*high confidence*) (Papadaskalopoulou et al., 2015b; Morote et al., 2019). Increasing desalination capacity is used particularly in SEU but has high energy demands and produces brine waste (Garnier and Holman, 2019; Jones et al., 2019; Morote et al., 2019).

Adaptation measures on the demand side include monitoring (e.g., water meters, early warning systems of drought) and regulating demand, for example, water restrictions, water pricing, water saving and efficiency measures, and land management and cover change (Papadaskalopoulou et al., 2015b; Varela-Ortega et al., 2016; Manouseli et al., 2018; Garnier and Holman, 2019). Prolonged water restrictions and prioritising sectoral supply could result in economic losses (e.g., for irrigated agriculture) (Section 13.5.2; Wimmer et al., 2014; Salmoral et al., 2019). Economic instruments, such as water pricing, can be effective when combined with incentives for water saving and efficiency (Kayaga and Smout, 2014; Esteve et al., 2018; Crespo et al., 2019). Water saving and efficiency measures, such as leakage repair, education and improved irrigation, could limit conflicts across sectors but necessitate technological advances and changes in practice together with a willingness to cooperate (Garnier and Holman, 2019; Papadimitriou et al., 2019; Teotónio et al., 2020). Increased irrigation efficiency has reduced water scarcity, particularly in SEU (Section 13.5; De Roo et al., 2020), and occur at farm level in WCE and NEU (Papadaskalopoulou et al., 2015b; van Duinen et al., 2015; Rey et al., 2017) but come with increasing path dependency on supply and trade-offs which may not be sustainable in the long term (high confidence) (Di Baldassarre et al., 2018).

The assessment of the effectiveness and feasibility of adaptation options shows that a portfolio of supply-and-demand measures is needed to reduce water scarcity (Key Risk 3, Section 13.10.3), although locally demand-side measures could be sufficient (Kingsborough et al., 2016). Under high warming levels, adaptation to drought and low flows by water saving and efficiency measures may not be sufficient to counteract reduced availability (*medium agreement, low evidence*) (Collet et al., 2015; De Roo et al., 2020). Successful adaptation in the water sector depends on integrating water considerations into sectoral policies (Collet et al., 2015; Papadaskalopoulou et al., 2016). Inclusive and participatory approaches where (local) stakeholders are actively involved in the initiation and execution of water management can enhance problem ownership, the quality and democratic legitimacy of processes and decisions, enhance support and accelerate decisions (Edelenbos et al., 2017; Begg, 2018).

# 13.2.3 Knowledge Gaps

An assessment of the full solution space of adaptation options and pathways under low to high GWL, including the long term, is lacking. A quantification of the effectiveness of measures in reducing risk is limited in the scientific literature. The available assessments consider adaptation by incremental measures. Transformative options, such as land-use changes, planned relocation from exposed areas or restricting future development, are rarely considered. While high-end scenarios describing *low confidence* processes and scenarios beyond 2100 are considered to be useful for risk-averse decision making, in particular coastal adaptation (Hinkel et al., 2019; Haasnoot et al., 2020b), they are rarely considered in practice.

# 13.3 Terrestrial and Freshwater Ecosystems and Their Services

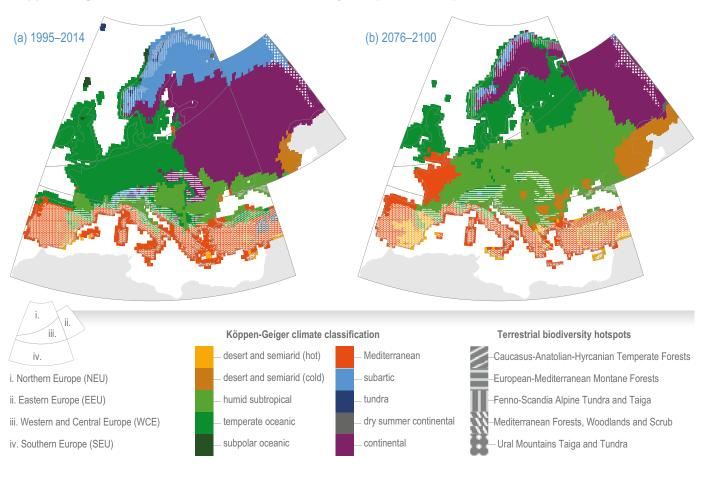
# 13.3.1 Observed Impacts and Projected Risks

# 13.3.1.1 Observed Impacts on Terrestrial and Freshwater Ecosystems

European land and freshwater ecosystems (Figure 13.7) are already strongly impacted by a range of anthropogenic drivers (*very high confidence*), particularly habitats at the southern and northern margins, along the coasts, up mountains and in freshwater systems (Cross-Chapter Paper 1). Interacting with climate change are non-climatic hazards, such as habitat loss and fragmentation, overexploitation, water abstraction, nutrient enrichment and pollution, all of which reduce resilience of biotas and ecosystems (*very high confidence*). Peatlands in NEU and EEU and other historically important cultural landscapes in Europe are overexploited for forestry, agriculture and peat mining (Page and Baird, 2016; Tanneberger et al., 2017; Ojanen and Minkkinen, 2020). Inland wetland RAMSAR convention sites in Europe, which constitute 47% of the global sites have lost area in WCE and gained in SEU from 1980 to 2014 (Xi et al., 2021). Forests in WCE were impacted by the extreme heat and drought event of 2018, with effects lasting into 2019 (Schuldt et al., 2020) and losses in conifer timber sales in Europe (Hlásny et al., 2021).

Extirpation (e.g., local losses of species) have been observed in response to climate change in Europe (*medium confidence*) (Wiens, 2016; EEA, 2017a; Soroye et al., 2020). Strong climate-induced declines have been detected in thermosensitive taxa (Hellmann et al., 2016), including many freshwater groups, insects (Habel et al., 2019; Harris et al., 2019; Seibold et al., 2019; Soroye et al., 2020), amphibians, reptiles (Falaschi et al., 2019), birds (Lehikoinen et al., 2019) and fishes (Myers et al., 2017a; Jarić et al., 2019). The loss of native species, especially specialised taxa,

# Köppen-Geiger climate classification and biodiversity hotspots in Europe



# Figure 13.7 | Köppen-Geiger climate classification and biodiversity hotspots in Europe. Boundaries are of the

- (a) Northern European (NEU),
- (b) Western–Central European (WCE),
- (c) Southern European (SEU) and
- (d) Eastern European (EEU) regions for 1985–2014 (left) and 2076–2100 (right, A1FI scenario, ~4°C GWL), based on Rubel and Kottek (2010).

is changing biodiversity; however, overall biodiversity could remain stable because losses may be offset by range shifts of native, and the establishment of non-native, species (Dornelas et al., 2014; McGill et al., 2015; Hillebrand et al., 2018; Outhwaite et al., 2020).

Range shifts are leading to northward and upwards expansions of warm-adapted taxa (*very high confidence*) (Figure 13.8; Chapter 2). These shifts have altered species living in the boreal and alpine tundra (Elmhagen et al., 2015; Post et al., 2019; Mekonnen et al., 2021) and are greening the high Arctic tundra with shrubs and trees (Myers-Smith et al., 2020). Plants display more stable distributions at low than at higher mountain altitudes (Rumpf et al., 2018). Microclimatic variability in some locations can buffer warming impacts (*medium confidence*) (Suggitt et al., 2018; Zellweger et al., 2020; Carnicer et al., 2021). Northward shifts of tree species distributions is documented in north-western Europe (Bryn and Potthoff, 2018; Mamet et al., 2019) but not consistently detected (Cudlín et al., 2017; Vilà-Cabrera et al., 2019).

The timing of many processes, including spring leaf unfolding, autumn senescence and flight rhythms, have changed in response to changes in seasonal temperatures, water and light availability (*very high confidence*) (Chapter 2; Szabó et al., 2016; Asse et al., 2018; Peaucelle et al., 2019; Menzel et al., 2020; Rosbakh et al., 2021), resulting, for example, in earlier arrival dates for many birds and butterflies (Karlsson, 2014; Bobretsov et al., 2019; Lehikoinen et al., 2019). The largest increase in length of growing season in plants has been detected in WCE, NEU and EEU, but shortening in parts of SEU driven by later senescence (Garonna et al., 2014), increasing population growth for butterflies and moths (Macgregor et al., 2019) and birds (Halupka and Halupka, 2017), and residence time for migrant birds (Newson et al., 2016).

# 13.3.1.2 Projected Risks for Terrestrial and Freshwater Ecosystems

Risks for terrestrial ecosystems will increase with warming (*very high confidence*) with high impacts at >2.4°C GWL and very high impacts >3.5°C GWL (*medium confidence*) (Section 13.10.3.1). Land-use changes will increase extirpation and extinction risk (*very high confidence*) (Vermaat et al., 2017). In NEU, biodiversity vulnerability is projected to be lower as new climate and habitat space is becoming available (Warren et al., 2018; Harrison et al., 2019). Warming <1.5°C GWL would limit risks to biodiversity, while 4°C GWL and intensive land use could lead to a loss of suitable climate and habitat space for most species (*low confidence*) (Warren et al., 2018; Harrison et al., 2019).

Disruption of habitat connectivity reduces resilience and is projected to impact 30% of lake and river catchments in Europe by 2030, through drought and reduced river flows (*medium evidence*) (Markovic et al., 2017). Average wetland area is not projected to change at  $1.7^{\circ}C$  GWL across Europe, while for >4°C GWL expanding sites in NEU are not sufficient to balance losses in SEU and WCE (*high confidence*) (Xi et al., 2021). At 3°C GWL the alpine tundra habitat and its associated species are projected to be lost in the Pyrenees and shrink dramatically in NEU, WCE and EEU (Anisimov et al., 2017; Barredo et al., 2020).

Population range shifts (Figures 13.7, 13.10) are projected to continue (medium confidence at 1.5° GWL, high confidence at 3.0°C GWL)

(Figure 13.8). The largest losses of suitable climatic conditions are projected for plants and insects, with different taxon-specific regions of highest risk, while proportions of species projected to lose suitable climates are lower for other groups (medium confidence) (Figure Box 13.1.1; Table SM13.3; Warren et al., 2018). Temperatures >1.5°C GWL will lead to a progressive subtropicalisation in SEU, expanding into WCE at >3°C GWL, a northward shift in the temperate domain into NEU (medium confidence) (Feyen et al., 2020) and an expansion of desert biomes in EEU (Sergienko and Konstantinov, 2016), Changes in distribution are projected for major tree species in all European regions at 1.7°C GWL (Dyderski et al., 2018; Leskinen et al., 2020), with economic implications for managed forests (Section 13.5.1.4). The longer growth season in NEU and WCE will support the establishment of invasive species (Cross-Chapter Paper 1). Temperatures <1.5°C GWL would limit expansion and novel appearances of pests, while >3.4°C GWL would make large parts of SEU and WCE suitable for pests, for example, wood beetles (Urvois et al., 2021), and increase economic losses due to lower harvest quality of timber (Toth et al., 2020).

Risks emerging from climate change for phenology are uncertain, given asynchrony between species, taxa and trophic responses (Thackeray et al., 2016; Posledovich et al., 2018; Keogan et al., 2021) and the complexity of phenological events and their cues (*medium confidence*) (Delgado et al., 2020; Ettinger et al., 2020). Spring events may continue to occur earlier (Gaüzère et al., 2016), but reduced chilling may decrease this temporal shift (Wang et al., 2020). Projections for autumn are mixed, with continuing delays (Prislan et al., 2019) or earlier onset of leaf senescence (Wu et al., 2018), but reduced chilling may also decrease these developments (Wang et al., 2020). Advancement, combined with longer autumn growth, may extend the growing season of trees by two days per decade in SEU (Prislan et al., 2019). Warming to >3°C GWL will impact forest planning in NEU (Caffarra et al., 2014).

# 13.3.1.3 Observed Impacts and Projected Risks of Wildfires

Fires affect over 400,000 ha every year in the EU (San-Miguel-Ayanz et al., 2019), with 85% of the area located in SEU (Khabarov et al., 2016; de Rigo et al., 2017; Gomes Da Costa et al., 2020), where 'fire weather' conditions (determined by temperature, precipitation, wind speed and relative humidity) are most pronounced (Figure 13.10). Fire hazard conditions, including heatwaves (Boer et al., 2017), increased throughout Europe from 1980 to 2019 (Figure 13.10), with substantive increases in SEU and WCE (*high confidence*) (Urbieta et al., 2019; Di Giuseppe et al., 2020; Fargeon et al., 2020). Extreme wildfires have been observed in recent years, including 2017 in Portugal, 2018 in Sweden (Krikken et al., 2021) and 2021 in south-eastern Europe. In SEU, WCE and NEU human activities have caused more than 90–95% of the fires, while natural ignition accounts for a substantial portion of burned areas in EEU (Wu et al., 2015; Filipchuk et al., 2018).

Except for Portugal, burned area in SEU has shown a slightly decreasing trend since 1980, with high interannual variability (Cross-Chapter Paper 4; Turco et al., 2016; de Rigo et al., 2017). In SEU, burned terrestrial biomass declined from 2003 to 2019 (Turco et al., 2016), despite increasing fire risks. This trend is parallel to increasing fire management measures implemented (Fernandez-Anez et al., 2021). The slight increase in burned biomass in WCE and NEU is associated

# Impacts and risks for terrestrial and freshwater ecosystems and their services Observed and projected for two different warming levels: 1.5°C and 3.0°C

	H	azards	on / to Affected systems		Di	irection of	f change by	/ regions	
Impact/Risk	Climatic hazards	non-climatic hazard	3		Europe	SEU	WCE	EEU	NEU
Reduction in habitat availability of cold-adapted groups	Warming, heatwaves, drought	Land-use change, habitat fragmentation	Rare, cold-adapted, endemic species, low dispersal capacity groups	Observed Proj. +1.5°C Proj. +3.0°C				* *	* *
Reduction in biodiversity of cold-adapted groups	Warming, heatwaves, drought	Land-use change, habitat fragmentation	Rare, cold-adapted, thermosensiti					* *	* * *
Range shifts	Warming, change in precipitation	Land-use change, habitat fragmentation	Northward shifts and altitudinal movements of species and populations.	Observed Proj. +1.5°C Proj. +3.0°C				* * *	* * *
Changes in phenology	Warming		Species and populations	Observed Proj. +1.5°C Proj. +3.0°C					
Decrease in ecosystem production	Warming, heatwaves, drought	Land-use change	Ecosystem productivity, and nutrient and carbon cycling	Observed Proj. +1.5°C Proj. +3.0°C	* *		* *	* *	* *
Rising incidence of fire	Warming, heatwaves, drought	Land-use change, management	Ecosystems	Observed Proj. +1.5°C Proj. +3.0°C					
Reduced pollination services	Warming, heatwaves, drought	Land-use change, management	Pollination and crop yields	Observed Proj. +1.5°C Proj. +3.0°C	* *	* *	•	* * *	* *
Increased soil erosion	Warming, heatwaves, drought, precipitation	Land-use change, management	Soil erosion	Observed Proj. +1.5°C Proj. +3.0°C	* * *	<ul> <li></li> <li></li> <li></li> </ul>		♠ na na	
Direction of changeI Confidence leve Observations	ncrease Decri Low Medium	ease ⊘Both ● High	na = no evidence Confidence level: Projections Low Medium	High	• E • \	Eastern Eu Western ar	Europe (NEL Irope (EEU) nd Central E Europe (SEL	Europe (WC	E)

Figure 13.8 | Summary of major impacts on, and risks for, terrestrial and freshwater ecosystems in Europe for 1.5°C and 3°C GWL (Table SM13.2)

with more hazardous landscape configurations and warming in recent decades (Turco et al., 2016; Urbieta et al., 2019).

13 Projections of wildfire risks are uncertain due to multiple factors, including compound events, fire–vegetation interaction and social factors (Thompson and Calkin, 2011; San-Miguel-Ayanz et al., 2019). Wildfire risks could increase across all regions of Europe at 1.5°C and 3°C GWL (*medium to high confidence*) (Figure 13.8). In SEU, the frequency of heat-induced fire weather is projected to increase by 14% at 2.5°C GWL and rise to 30% at 4.4°C GWL (Turco et al., 2018; Gomes Da Costa et al., 2020; Ruffault et al., 2020). In the European Arctic, the extent and duration of extreme fire seasons will increase because of increasing extreme fire weather, increased lightning activity, and

drier vegetation and ground fuel conditions due to prolonged droughts (McCarty et al., 2021). Projections suggest that new fire-prone regions in Europe could emerge, particularly in WCE and NEU where wildfires have been uncommon and fire management capacity is slowly increasing (Wu et al., 2015; Forzieri et al., 2021).

# 13.3.1.4 Observed Impacts and Projected Risks on Ecosystem Functions and Regulating Services

European temperate and boreal forests, wetlands and peatlands hold important carbon stocks (Bukvareva and Zamolodchikov, 2016; Yousefpour et al., 2018). Effects of warming and increasing droughts on soil moisture, respiration and carbon sequestration have been



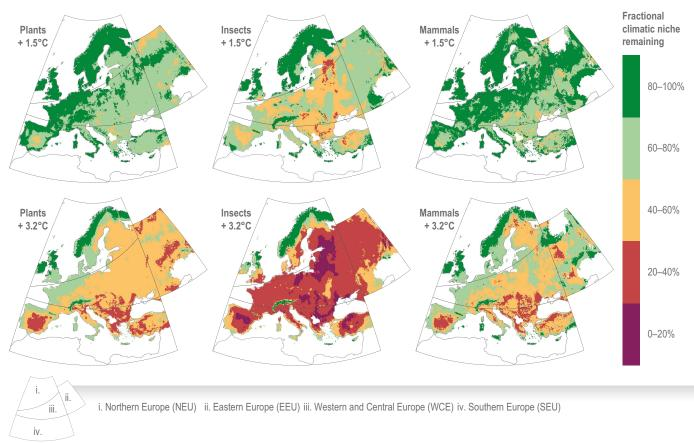


Figure 13.9 | Species projected to remain within their suitable climate conditions at increasing levels of climate change. Colour shading represents the proportion of species projected to remain within their suitable climates averaged over 21 CMIP5 climate models (Warren et al., 2018). Areas shaded in green retain a large number of species with suitable climate conditions, while those in purple represent areas where climates become unsuitable for more than 80% of species without dispersal (Table SM13.3).

detected across European regions (high confidence) (Figure 13.8; Sanginés de Cárcer et al., 2018; Carnicer et al., 2019; Green et al., 2019; Schuldt et al., 2020). Forest expansion in boreal regions results in net warming (Bright et al., 2017), possibly influencing cloud formation and rainfall patterns (medium confidence) (Teuling et al., 2017). These changes are affecting climate, pollination and soil protection services (Figure 13.8; Verhagen et al., 2018). If not managed through increased reforestation and/or revegetation or peatland restoration, future climate-change impacts will progressively limit the climate regulation capacity of European terrestrial ecosystems (medium confidence) (Figure 13.8), especially in SEU (Peñuelas et al., 2018; Xu et al., 2019). Predominantly positive CO<sub>2</sub> fertilisation effects at current warming will change into increasingly negative effects of warming and drought on forests at higher temperatures (medium confidence) (Peñuelas et al., 2017; Green et al., 2019; Ito et al., 2020; Wang 2020; Yu et al., 2021). In NEU and EEU, peatlands are projected to shrink with 1.7°C GWL, and become carbon sources at 3°C GWL (Qiu et al., 2020), peat bogs to lose 50% carbon at 2°C GWL, and blanket peatland to shrink or regionally disappear (Gallego-Sala et al., 2010; Ferretto et al., 2019).

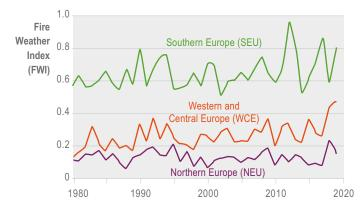
Declines in pollinator ranges in response to climate change are occurring for many groups in Europe (*high confidence*) (Figure Box 13.1.1; Figure 13.8; Kerr et al., 2015; Soroye et al., 2020; Zattara and Aizen, 2020), with observed shifts to higher elevations in southern

and lower elevation in northern species (Kerr et al., 2015) resulting in higher pollinator richness in NEU (Franzén and Öckinger, 2012). Lags in responses to climate change suggest that current impacts on pollination have not been fully realised (IPBES, 2018). Pollinators are also declining due to lack of suitable habitat, pollution, pesticides, pathogens and competing invasive alien species (Settele et al., 2016; Steele et al., 2019).

Projected climate impacts on pollinators show mixed responses across Europe but are greater under 3°C GWL (*medium confidence*) (Rasmont et al., 2015). Increasing homogenisation of populations may increase vulnerability to extreme events (Vasiliev and Greenwood, 2021). Geographical changes to the climatic niche of pollinators are similar to those of insects, with mixed trends, depending on group and location (Figure 13.9; Kaloveloni et al., 2015; Rasmont et al., 2015; Radenković et al., 2017). In NEU, species richness may increase for some groups (Rasmont et al., 2015), with unclear trends for bumblebees (Fourcade et al., 2019; Soroye et al., 2020). Future land use will have important effects on pollinator distribution (Marshall, 2018) as habitat fragmentation in densely populated Europe decreases opportunities for range shifts and microclimatic buffering (Vasiliev and Greenwood, 2021).

Soil erosion varies across Europe, with higher rates in parts of SEU and WCE, but lower rates in NEU (*high confidence*) (Figure 13.8; Petz et al.,





2016; Polce et al., 2016; Borrelli et al., 2020), related to vegetation type and amount of cover, slope and soil type (Panagos et al., 2015a). Shortterm land-use change and management may impact soil erosion more than climate (Verhagen et al., 2018). Where conservation agriculture is practised or vegetation cover increasing, erosion is slightly decreasing (Panagos et al., 2015b; Guerra et al., 2016). Reduced soil loss due to reduced spring snowmelt has been observed in EEU (Golosov et al., 2018), while fire exacerbates soil loss especially in SEU (Borrelli et al., 2016; Borrelli et al., 2017).

Projected increase in rainfall could increase soil erosion, while warming enhances vegetation cover, leading to overall mixed responses (*medium confidence*) (Berberoglu et al., 2020; Ciampalini et al., 2020). In Europe, rainfall erosion could increase by >81% (Panagos et al., 2017) at 2°C GWL, especially in NEU (Borrelli et al., 2020) where risks can be limited by soil erosion control (Polce et al., 2016). Decreased rainfall projected for parts of SEU could reduce erosion, although increases in rainfall intensity could offset this (Serpa et al., 2015). Soil losses from fire will increase in SEU in response to 2°C GWL (Pastor et al., 2019), especially if combined with extreme rainfall (Morán-Ordóñez et al., 2020). In northern regions, reduced soil losses are projected during spring snowmelt (Svetlitchnyi, 2020).

## 13.3.2 Solution Space and Adaptation Options

Autonomous species adaptation, via range shifts towards higher latitudes and altitudes and changes in phenology, but also extirpation, have been documented in all European regions (*very high confidence*) (Figure 13.8). Lowering vulnerability by reducing other anthropogenic impacts (Gillingham et al., 2015), such as land-use change, habitat fragmentation (Eigenbrod et al., 2015; Oliver et al., 2017; Wessely et al., 2017), pollution and deforestation (Chapter 2), enhances adaptation capacity and biodiversity conservation (*high confidence*) (Ockendon et al., 2018). Protected areas, such as the EU Natura 2000 network, have contributed to biodiversity protection (*medium confidence*) (Gaüzère et al., 2016; Sanderson et al., 2016; Santini et al., 2016; Hermoso et al., 2018), but 60% of terrestrial species at these sites could lose suitable climate niches at 4°C GWL (Figure Box 13.1.1; EEA, 2017a).

Most protected areas are static and thus do not take species migration into consideration (*high confidence*) (Gillingham et al., 2015; Heikkinen

Figure 13.10 | Geographical variability and dynamic changes in fire danger in Europe over recent decades. Significant increases in fire hazard at the multi-decadal scale and unprecedented years of elevated fire hazard have occurred over the past decade in Southern and Western Central Europe (SEU, WCE). The environmental conditions required for fires to spread and intensify were evaluated using fire hazard estimates (Fire Weather index, FWI, based on meteorological variables such as temperature, precipitation, wind speed and relative humidity). The FWI trends were calculated with the ECMWF ERA-5 FWI reanalysis dataset (Copernicus, 2019; Copernicus, 2020a; Copernicus, 2020b).

et al., 2020b). More dynamic areas of protection, such as networks of protected areas with corridors, buffer zones and zoning, can facilitate population shifts (Barredo et al., 2016; Nila et al., 2019; Crick et al., 2020; Keeley et al., 2021) and thereby reduce but not eliminate vulnerability (Wessely et al., 2017; Pavón-Jordán et al., 2020).

Rehabilitation and restoration of land (Prober et al., 2019), particularly abandoned agricultural areas in SEU and NEU (Terres et al., 2015), are long-term strategies to improve regulating services and enhance biodiversity conservation (Morecroft et al., 2019; Campos et al., 2021). Their success will depend on consideration of the future climate niche when restoring peatlands (Bellis et al., 2021) or long-lived species with limited mobility (*high confidence*) (Hazarika et al., 2021). The combination of supporting the resilience of species, increasing functional diversity of habitats and assisting the migration of species at the limit of their adaptive capacity (Park and Talbot, 2018) is needed to protect and restore ecosystems (e.g., forests) (Boiffin et al., 2017; Messier et al., 2019). Successful interventions consider habitat and the ecological and evolution interactions of species (Šeho et al., 2019; Diallo et al., 2021) combined with monitoring to assess their effectiveness (Casazza et al., 2021).

Fire management plans and programmes are in place in most of SEU and increasingly developed in the parts of Europe where wildfires are less common (Fernandez-Anez et al., 2021). The capacity to implement and maintain these options remains limited, however (*medium confidence*). The dominant fire management paradigm of fire suppression in some regions of SEU has been questioned, as it contributes to fuel accumulation. Approaches are advocated which combine fire-risk mitigation, prevention and preparation (Moreira et al., 2020), recovery through post-fire management (Lucas-Borja et al., 2021) and diverse fuel treatment (Mirra et al., 2017), including prescribed burning (Fernandes et al., 2013).

Ecosystem-based adaptations (EbA) and NbS that restore or recreate ecosystems, build resilience and produce synergies with adaptation and mitigation in other sectors are increasingly used in Europe (*high confidence*) (Cross-Chapter Box NATURAL in Chapter 2; Berry et al., 2015; Chausson et al., 2020). Planting trees or recreating wetlands can function as part of natural flood management (Dadson et al., 2017; Cooper et al., 2021), while urban green infrastructure can reduce flooding (Section 13.2.2) and heat stress as well as provide recreation Appropriately implemented ecosystem-based mitigation, such as reforestation with climate-resilient native species (Section 13.3.1.4), peatland and wetland restoration, and agroecology (Section 13.5.2), can enhance carbon sequestration or storage (*medium confidence*) (Seddon et al., 2020). Salt marsh protection or recreation can increase carbon storage capacity, enhance coastal flood protection and provide cultural services (Beaumont et al., 2014; Bindoff et al., 2019). Trade-offs between ecosystem protection, their services and human adaptation and mitigation needs can generate challenges, such as loss of habitats, increased emissions from restored wetlands (Günther et al., 2020) and conflicts between carbon capture services, and provisioning of bioenergy, food, timber and water (*medium confidence*) (Lee et al., 2019; Krause et al., 2020).

The solution space for responding to climate-change risks for terrestrial ecosystems has increased in parts of Europe (medium confidence). For example, EbA and NbS figure prominently in the EU Adaptation Strategy (2021a) and climate-change adaptation is mainstreamed in the EU Biodiversity Strategy for 2030 (European Comission, 2020), the EU Forest Strategy for 2030 (European Comission, 2021b), the EU Green Infrastructure Strategy (European Comission, 2013), as well as several national and regional policies. Yet, in the northern parts of EEU and NEU (e.g., Greenland, Iceland, northwest Russian Arctic), areas which are often sites of pronounced biodiversity shifts and changes, solutions are lacking or slow in emergence, due to remoteness, lack of resources and sparse populations (Canosa et al., 2020). In the EU, innovative financing schemes, such as the Natural Capital Financing Facility, are being explored by the European Investment Bank and the European Commission which supports projects delivering on biodiversity and climate adaptation through tailored loans and investments. Multiple EU-level service platforms have been promoted to track climate-change impacts on land ecosystems and adaptation (e.g., Climate-Adapt, Copernicus Land and Fire Monitoring Service, Forest Information System of Europe) (Section 13.11.1).

Despite an expanding solution space, widespread implementation and monitoring of natural and planned adaptation across Europe is currently limited, due to high management costs, undervaluation of nature, and conservation laws and regulations that do not consider species shifts under future socioeconomic and climatic changes (high confidence) (Kabisch et al., 2016; Prober et al., 2019; Fernandez-Anez et al., 2021). Climate risks are not perceived as urgent due to a continuing perception of the high adaptive capacity of ecosystems (Uggla and Lidskog, 2016; Esteve et al., 2018; Vulturius et al., 2018). Limited financial resources prevent widespread implementation of large-scale and connected conservation areas (high confidence) (Hermoso et al., 2017; Lee et al., 2019; Krause et al., 2020). Particularly in WCE, competition for land use with other functions, including mitigation options, is a critical barrier to implementation of adaptation. Risks to terrestrial and freshwater ecosystems are rarely integrated into regional and local land-use planning, land development plans, and agro-system management (medium confidence) (Nila et al., 2019; Heikkinen et al., 2020a).

# 13.3.3 Knowledge Gaps

Despite growing evidence of climate-change impacts and risks, including attributed changes to terrestrial ecosystems (Section 13.10.1), this information is geographically not equally distributed, leaving clear gaps for some processes or regions (*high confidence*). For processes such as wildfire, the Fire Weather index (Section 13.3.1.3) suggests increasing risk of fires in Europe, but robust projections on incidents and magnitudes of wildfire and their impacts on ecosystems and other sectors is currently limited, particularly for NEU, EEU and WCE (*high confidence*).

Many studies consider only individual climate drivers, though new research shows strong interactions between hazards such as warming and drought (Section 13.3.1), as well as non-climatic drivers (Chapter 2). This creates uncertainty about the emergence of extinctions and the magnitudes of impacts for European ecosystems and the services they provide (*high confidence*), such as pollination on food production. RCP-SSP combinations to assess risks are only just emerging (Harrison et al., 2019).

Assessments of the long-term effectiveness of adaptation actions are missing, due to the time lag in determining the effectiveness of an action and attributing risk reduction (Morecroft et al., 2019). For example, many landscape restoration actions have been discussed, but it is unclear which would bring the greatest benefits and which species should be used for the restoration (Ockendon et al., 2018). Furthermore, adaptation actions will depend on local implementation and benefit from being assessed using cultural and Indigenous knowledge where applicable, but this is hardly studied (*medium confidence*).

# 13.4 Ocean and Coastal Ecosystems and Their Services

# 13.4.1 Observed Impacts and Projected Risks

#### 13.4.1.1 Observed Impacts

Warming continues to be the key climate hazard for European seas (Figure 13.1). Interacting with other climatic and non-climatic drivers, it has detectable and attributable impacts at a wide range of biological and ecological organisational levels (Figure 13.11).

Particularly habitat loss in shallow coastal waters and at the coasts themselves, and northward distribution shifts of populations and communities, are evident across all European marine sub-regions (*high confidence*) (Figure 13.11; Chapter 3). Marine heatwaves have had severe ecological impacts in SEUS (*high confidence*) (Cross-Chapter Paper 4), threatening sessile benthic biotas and coastal habitats (Munari, 2011; Kersting et al., 2013; Rivetti et al., 2014; Garrabou et al., 2019). Range contractions, extirpations (*medium confidence*) (Smale, 2020) and species redistributions have been observed (*high confidence*) in TEUS (Cottier-Cook et al., 2017) and SEUS (Castellanos-Galindo et al., 2020). Habitat losses, range shifts, species invasions and species thermal preferences have altered community compositions (Vasilakopoulos et al., 2017), resulting in the 'subtropicalisation' of TEUS and 'tropicalisation' of SEUS (Chapter

# Impacts and risks for marine and coastal ecosystems and their services

# Observed and projected for two different warming levels: 1.5°C and 3.0°C

	Η	lazards	on / to		Direc	tion of cha	ange by re	gions
Impact/Risk	Climatic hazards	Interacting non-climatic hazards	Affected systems and processes		Europe	SEUS	TEUS	NEUS
(a) Loss of	Warming,	Fishing,	Ecosystems	Observed			/	
habitat availability	Heatwave, Sea-level rise,	Eutrophication, Coastline modification,		Proj. +1.5°C				
availability	Sea-ice decline	Pollution		Proj. +3.0°C				
(b) Shifts in ranges incl. invasions), compositions (taxonomic, functional), phenologies	Warming,	Shipping	Populations,	Observed				
	Acidification		Species, Communities,	Proj. +1.5°C				
			Biomes	Proj. +3.0°C				
(c) Reduction in	Warming,		Species	Observed	•	٠	٠	٠
growth and reproductive success	Acidification			Proj. +1.5°C	•	/	•	/
				Proj. +3.0°C				/
(d) Loss in biodiversity	Warming, Fishing, Heatwaves, Eutrophication, Sea-ice decline Coastline modification, Pollution		Populations, Species, n, Communities	Observed	•	•	٠	•
		Coastline modification,		Proj. +1.5°C	•		•	•
				Proj. +3.0°C				
(e) Decline in	Warming	Eutrophication	Ecosystems: Production	Observed	•	/		
production				Proj. +1.5°C	•	•		
				Proj. +3.0°C	•	•		
(f) Emergence	Warming,	Eutrophication	Species,	Observed	*	*	*	/
of harmful algal blooms and	Acidification, Deoxygenation		Communities, Ecosystems	Proj. +1.5°C				
pathogens	Beexygenation		Loodyotomo	Proj. +3.0°C				
(g) Reduction	Warming,	Fishing,	Ecosystems:	Observed	•			/
in ecosystem	Acidification, Deoxygenation,	Eutrophication, Coastline modification,	Regulating, Provisioning,	Proj. +1.5°C	•			
services	Deexygenation,	Pollution	Coastal protection	Proj. +3.0°C	•		•	<b>_</b>

Figure 13.11 | Major impacts and risks for marine and coastal ecosystems in Europe for observed and projected 1.5°C and 3.0°C GWL (Table SM13.4)

3; Cross-Chapter Paper 4) and temperature-dependent timing of abundance and reproduction cycles (Hjerne et al., 2019; Polte et al., 2021; Uriarte et al., 2021).

Reductions in growth and reproductive success of calcifying species are not yet unambiguously detected and attributed in European seas (*medium confidence*) (Figure 13.11), as many show resilience (Kroeker et al., 2010; Wall et al., 2015). However, fish population sizes are shrinking (Queirós et al., 2018; Ikpewe et al., 2021), and growth, reproduction and recruitment are negatively impacted (Lindegren et al., 2018; Goldberg et al., 2019; Hidalgo et al., 2019; Vieira et al., 2019; Denechaud et al., 2020; Maynou et al., 2020; Polte et al., 2021), though positive effects also occur (Sguotti et al., 2019; Tanner et al., 2019). Biodiversity changes depend on region, habitat and taxon (*medium confidence*) (Figure 13.11) overall resulting in the redistribution of biodiversity in Europe (García Molinos et al., 2016), and biodiversity declines in some sub-regions (*high confidence*) (IPBES, 2018). Biological and ecological impacts have cascading effects for marine ecosystem functioning (Chivers et al., 2017; Baird et al., 2019) and biogeochemical cycling (Huete-Stauffer et al., 2011; Munari, 2011; Kersting et al., 2013; Rivetti et al., 2014; Garrabou et al., 2019). In TEUS, increased water-column stratification (Section 13.1) and decreasing eutrophication, result in reduced primary production (high confidence) (Figure 13.11; Capuzzo et al., 2018) and productivity at higher trophic levels (high confidence) (Free et al., 2019), while in NEUS sea ice decline has resulted in primary production increase by 40-60% (high confidence) (Figure 13.11; Arrigo and van Dijken, 2015; Borsheim, 2017; Lewis et al., 2020). Climate-related deoxygenation impacts are small in most European waters (medium confidence) (Figure 13.11), expect for semi-enclosed seas such as the Baltic and Black seas (Frolov et al., 2014; Jacob et al., 2014; Reusch et al., 2018). Here warming and eutrophication have altered ecosystem functioning (high confidence), reduced potential fish yield and increased harmful algal blooms (Alekseev et al., 2014; Carstensen et al., 2014; Berdalet et al., 2017; Daskalov et al., 2017; Riebesell et al., 2018; Stanev et al., 2018) along with the risks of *Vibrio* pathogens and vibriosis (Section 13.7.1; Baker-Austin et al., 2017; Semenza et al., 2017). Across all European seas there is only *low confidence* of a consistent change in provisioning ecosystem services (e.g., fishing yields) (Section 13.5), because of interregional variability, but *high confidence* in the decrease in regulating services and coastal protection because of the cascading effects of ecosystem impacts (Figure 13.11).

### 13.4.1.2 Projected Risks

Risks to marine and coastal European ecosystems are very likely to intensify (Figure 13.11) in response to projected further warming. Since the capacity of natural systems for autonomous adaptation is limited (medium confidence) (Thomsen et al., 2017; Miller et al., 2018; Bindoff et al., 2019), pronounced changes in community composition and biodiversity patterns are projected by 2100 for TEUS and the eastern Mediterranean Sea (SEUS) for >3°C GWL (García Molinos et al., 2016), challenging conservation efforts (Corrales et al., 2018; Cramer et al., 2018; Kim et al., 2019). At 1.5°C GWL, particularly in winter, Mediterranean coastal fish communities are projected to lose ~10% of species, increasing to ~60% at 4°C GWL (Dahlke et al., 2020), exacerbating regime shifts linked to overexploitation (medium confidence) (Clark et al., 2020). Warming at this level will threaten many species currently living in marine protected areas (MPAs) in TEUS and NEUS (Bruno et al., 2018). Increasing marine heatwaves (MWHs), particularly in SEUS at 4°C GWL (Darmaraki et al., 2019a), elevate risks for species (Galli et al., 2017), coastal biodiversity, and ecosystem functions, goods and services (Smale et al., 2019); however, MWH-related risk levels differ among biotas (Pansch et al., 2018) and across European seas (Smale et al., 2015).

Marine primary production is projected to further decrease by 2100 in most European seas between 0.3% at 1.5°C GWL to 2.7% at 4°C GWL (high confidence) (Figure 13.11), mainly caused by stratificationdriven reductions in nutrient availability, impacting food webs (Doney et al., 2012; Laufkoetter et al., 2015; Wakelin et al., 2015; Salihoglu et al., 2017; Holt et al., 2018; Bryndum-Buchholz et al., 2019; Carozza et al., 2019; Kwiatkowski et al., 2019). In the Barents Sea, however, largely stable primary production is projected under all scenarios in response to sea ice decline (Slagstad et al., 2011) and in the eastern Mediterranean due to reduced stratification (Macias et al., 2015; Moullec et al., 2019). These changes in productivity are projected to increase fish and macroinvertebrate biomass between 5 and 22% (Moullec et al., 2019). Decreasing net primary production will impact higher trophic levels (Section 13.5.1), for example, in TEUS (Holt et al., 2016; Holt et al., 2018). Marine animal biomass is projected to likely decline in most European waters, with decreases <10% under all scenarios until the 2030s but losses growing to 25% at 2°C GWL and 50% at 4°C GWL in coastal waters of the northeast Atlantic (Lotze et al., 2019; Bryndum-Buchholz et al., 2020).

Ocean acidification and its biological and ecological risks are projected to rise in European waters by impeding growth and reproductive success of vulnerable calcifying organisms (*medium confidence*) (Figure 13.11). Coralline algae are projected to reduce skeletal performance at 3°C GWL, with negative consequences for habitat

formation (medium confidence) (Ragazzola et al., 2016). Regionally (Brodie et al., 2014), differences in species-specific vulnerability will result in community shifts from calcifying macroalgae (medium confidence) (Ragazzola et al., 2013) to non-calcifying macroalgae (high confidence) (Gordillo et al., 2016). Experimental studies demonstrated high resilience of some important habitat formers, such as the deepwater coral Lophelia pertusa (Wall et al., 2015; Morato et al., 2020), and habitat engineers, such as Mediterranean limpets (Langer et al., 2014), facilitated by energy reallocation. However, if not supported by sufficient food availability (Thomsen et al., 2013; Clements and Darrow, 2018), such energy reallocation will negatively impact growth or reproduction (medium confidence) (Thomsen et al., 2013; Büscher et al., 2017). This suggests that acidification risks will be amplified by increased stratification and reduced primary production (medium confidence). The emergence of harmful algal blooms and pathogens at higher GWLs is unclear across all European seas (low confidence) (Figure 13.11).

Risks to marine biotas and ecosystems in European seas are projected to impact important ecosystem services (Figure 13.11). Elevated CO<sub>2</sub> levels predicted at 4°C GWL will affect the C/N ratio of organic-matter export and, hence, the efficiency of the biological pump (low confidence), depending on the shifts in plankton composition and, hence, food-web structure (Taucher et al., 2020). Atlantic herring (Clupea harengus) will benefit with enhanced larval growth and survival from indirect foodweb effects (Sswat et al., 2018a), whereas Atlantic cod (Gadus morhua) will face overall negative impacts (medium confidence) (Section 13.5; Stiasny et al., 2018; Stiasny et al., 2019). Anoxic dead zones in the Black (Altieri and Gedan, 2015) and the Baltic (Jokinen et al., 2018; Reusch et al., 2018) seas are projected to increase, for example, by 5% in the Baltic Sea at 4°C GWL (Saraiva et al., 2019). Europe's coastal vegetated 'blue carbon' ecosystems (subtidal seagrass meadows and intertidal salt marshes) are highly vulnerable (Spencer et al., 2016; Schuerch et al., 2018; Spivak et al., 2019), particularly in microtidal areas such as the Baltic and Mediterranean coast. Losses are projected for Posidonia oceanica seagrass habitats in the Mediterranean by up to 75% at 2.5°C GWL (low confidence) (Chapter 3). The Wadden Sea, the world's largest system of intertidal flats, is projected to reduce in surface area and height, as the sediment transport capacity limits the possibility of growth with rapidly rising sea levels (Wang et al., 2018; Jiang et al., 2020). For the Dutch Wadden Sea, the critical rate of 6–10 mm yr<sup>-1</sup>, at which intertidal flats will start to 'drown', will be reached by 2030 at 1.5°C GWL (medium confidence), or even earlier through subsidence due to human activities (van der Spek, 2018). European coastal zones provided a total of 494 billion EUR of ecosystem services in 2018, and 4.2-5.1% of this value will be lost due to coastal erosion by 2100 at 2.5°C and 4.6°C GWL, respectively (medium confidence) (Paprotny et al., 2021).

# 13.4.2 Solution Space and Adaptation Options

Human adaptation options for marine systems encompass socioinstitutional adaptation, technology and measures supporting autonomous adaptation (Chapter 3). Integrated coastal zone management (ICZM) and marine spatial planning (MSP) are frameworks for addressing climate-change adaptation needs as well as operationalising and enforcing marine conservation; however, ICZM and MSP commonly do not explicitly take climate-change adaptation into consideration (Elliott et al., 2015). Transboundary ICZM and/or MSP (Gormley et al., 2015) will become even more important with the projected acceleration of range extensions and ecological regime shifts due to climate change (IPCC, 2019).

Many climate-change adaptation governance and implementation measures are embedded in international strategies, such as HELCOM (Baltic Marine Environment Protection Commission) (Backer et al., 2010), OSPAR (Convention for the Protection of the Marine Environment of the North-East Atlantic) (OSPAR, 2009), and the Marine Strategy Framework Directive (MSFD) and European Water Framework Directive (EWFD) of the EU. In the Russian Arctic, mainly the Barents Sea, conservation priority areas (CPA) have been identified as Ecologically and Biologically Significant Areas (EBSA) (Solovyev et al., 2017); however, plans are generally at a relatively early stage (Miller et al., 2018) and assessments of the effectiveness of these policy frameworks to accelerate climate-change adaptation are ongoing (Haasnoot et al., 2020a).

'Green' adaptations, either EbA or NbS, are part of adaptive management strategies (European Comission, 2011) that facilitate coastal flood protection (Section 13.2.2; Chapter 3; CCC SLR) and generate benefits beyond habitat creation (*medium confidence*), for example, from avoided expenditures for flood defence infrastructure and avoided loss of the built assets (Gedan et al., 2010).MPAs have been identified as adaptation options for natural areas, including permitted and non-

permitted uses (Chapter 3; Selig et al., 2014; Hopkins et al., 2016a; Roberts et al., 2017). The extent of MPAs has been increasing in Europe, albeit with strong regional variations (Figure 13.12). These MPAs provide protection from local stressors, such as commercial exploitation, and enhance the resilience of marine and coastal ecosystems, thus lessening the impacts of climate change (medium confidence) (Narayan et al., 2016; Roberts et al., 2017); however, climate-change risk reduction is only a limited MPA objective (Hopkins et al., 2016b; Rilov et al., 2019). The implementation of the legal frameworks, such as the EC Habitats Directive and EC Birds Directive, allows for enabling adaptation (Verschuuren, 2015) as does the incorporation of climate considerations in management of Natura 2000 sites (European Comission, 2014). There is evidence that better international cooperation is required to increase the effectiveness of the MSFD (Cavallo et al., 2019), and the Good Environmental Status is currently not effectively monitored (Machado et al., 2019).

The greatest benefits are obtained from large, long-established, notake MPAs (Edgar et al., 2014), yet most MPAs in Europe are partially protected or multi-use areas, and existing no-take areas tend to be very small (<50 km<sup>2</sup>). No-take areas account, in total, for less than 0.4% of the area of European waters (Figure 13.12) and are often nested within multi-use MPAs. In some partially protected MPAs, local stressors, such as fishing, are higher than adjacent unprotected areas (*medium confidence*) (Zupan et al., 2018a; Mazaris et al., 2019). Despite evidence for climate mitigation benefits of no-take zones (Roberts et al., 2017), the efficacy of partially protected MPAs is debated and dependent on local management (Zupan

# Current protection status of Marine Protected Areas (MPA) across European seas

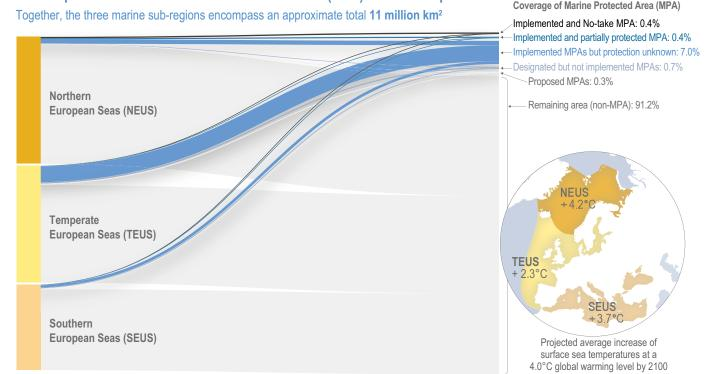


Figure 13.12 | Marine protected areas (MPAs) in European seas. Shown are proportions of designated and proposed MPAs in the total areas of northern (NEUS), temperate (TEUS) and southern (SEUS) European seas, as well as the shares of no-take, partial, unimplemented and unknown protection levels of designated MPAs (Marine Conservation Institute, 2021). Moreover, the average increase of surface sea temperatures at 4.0°C GWL by 2100 in NEUS, TEUS and SEUS is indicated.

et al., 2018b). Marine protected areas of all types require effective management to contribute to mitigating climate-change impacts, including effective monitoring and enforcement (Watson et al., 2014), yet the management effectiveness of European MPAs has repeatedly been called into question (Batista and Cabral, 2016; Amengual and Alvarez-Berastegui, 2018; Fraschetti et al., 2018; Rilov et al., 2019). Many MPAs lack management plans, and insufficient resources are frequently an issue (Álvarez-Fernández et al., 2017; Schéré et al., 2020). Thus, while substantial in potential, the current capacity of the European MPA network to reduce climate-change impacts is limited (Jones et al., 2016; Claudet et al., 2020).

Conservation approaches (e.g., MPAs, climate refugia), habitat restoration efforts (Bekkby et al., 2020) and further ecosystem-based management policies do support alleviation of, or adaptation to, climate-change impacts (medium confidence) but are themselves impacted by climate change (Chapter 3). Moreover, the interaction of adaptation and mitigation measures poses risks to marine systems. Many coastal regions of the North Sea, especially in the south, are particularly susceptible to rising sea levels because of the strong tidal regime and the effects of storm surges (Figure 13.3). Hard measures to protect human infrastructure against SLR (Section 13.2) will lead to loss of coastal habitats, with negative impacts on marine biodiversity (Cross-Chapter Box SLR in Chapter 3; Airoldi and Beck, 2007; Cooper et al., 2016). While rising sea levels will also directly threaten intertidal and beach ecosystems, coastal wetlands will benefit (medium confidence), in case lateral accommodation space and the opportunity for systems to migrate landward and upwards is provided, enhancing their ability to capture and store carbon (Lecocg et al., 2022; Rogers et al., 2019). In general, European coastal blue carbon ecosystems (e.g., seagrass meadows, kelp forests, tidal marshes) (Bekkby et al., 2020) are potentially effective as carbon sinks in climate mitigation, akin to reforestation efforts on land (Section 13.3); however, their expansion has the potential to interfere with other ecosystem services (Cadier et al., 2020) and biodiversity conservation (Howard et al., 2017; Chausson et al., 2020). The 'Blue Growth' strategy of the European Commission with the aim to increase offshore activities (European Comission, 2012) will increase the pressures on the marine environments (medium confidence). Large-scale offshore wind-park infrastructure is currently developed in European seas, mostly in the North Sea (WindEuropeBusinessIntelligence, 2019), as a major component of climate-change mitigation efforts (Clarke et al., 2022). The introduction of novel hard-substrate intertidal habitats has, and will continue to have, profound ecological ramifications for marine systems, including hydrodynamic changes, stepping stones for non-native species, noise and vibration, and changes in the food web (high confidence) (Lindeboom et al., 2011; De Mesel et al., 2015; Gill et al., 2018; Dannheim et al., 2019).

# 13.4.3 Knowledge Gaps

Major knowledge gaps are uncertainties and shortcomings in our understanding of combined, cascading and interacting impacts of climatic and non-climatic pressures on European marine and coastal socio-ecological systems (Korpinen et al., 2021). Further observational, experimental and modelling work will enhance the insight into multiple drivers, processes and their interactions, strengthen the confidence of risk projections and provide a foundation for future adaptation actions.

There is limited knowledge about the connectivity among populations, species and ecosystems which would provide new recruits, enable gene flow in MPA networks (Dubois et al., 2016; Sahyoun et al., 2016) and facilitate assisted migration. Such MPAs cover a wide range of protection status with *limited evidence* regarding which level of protection and connectivity is needed to achieve adaptations goals in response to future warming.

Although European seas and coasts are comparatively well studied on a global scale, the spatial and temporal resolution and coverage of open-access data is still limited in many regions, particularly in EEU. The detection and attribution of ongoing or emerging environmental and biological changes are therefore limited. Some efforts are in place, such as the six 'Sea-basin Checkpoints' (North Sea, Mediterranean Sea, Arctic, Atlantic, Baltic, Black Sea) that were established in 2013 under The European Marine Observation and Data Network, but high-quality observations of key ocean characteristics at the level of regional sea basins are still too scarce to support decision making for marine adaptation (Míguez et al., 2019).

# 13.5 Food, Fibre and Other Ecosystem Products

#### 13.5.1 Observed Impacts and Projected Risks

#### 13.5.1.1 Crop Production

Agriculture is the primary user of land in Europe. In 2013, Europe provided 28% of cereals, 59% of sugar beet and 60% of wine produced globally, as well as being part of a globalised food system with a third of the commodities produced and consumed in Europe traded internationally (FAOSTAT, 2019).

Observed climate change has led to a northward movement of agroclimatic zones in Europe and earlier onset of the growing season (high confidence) (Ceglar et al., 2019). Warming and precipitation changes since 1990 explain continent-wide reductions in yield of wheat and barley, as well as increases in maize and sugar beet (high confidence) (Fontana et al., 2015; Moore and Lobell, 2015; Ray et al., 2015; Ceglar et al., 2017). Heat stress has increased in SEU in spring, in summer throughout Central and Southern Europe, and recently expanded into the southern boreal zone (Fontana et al., 2015; Ceglar et al., 2019). Drought, excessive rain and the compound hazards of drought and heat (Sections 13.2.1, 13.3.1, 13.10.2) have increased costs and cause economic losses in forest productivity (Schuldt et al., 2020), annual and permanent crops, and livestock farming (Stahl et al., 2016), including losses in wheat production in the EU (van der Velde et al., 2018) and EEU (high confidence) (Ivanov et al., 2016; Loboda et al., 2017), with the severity of impacts from extreme heat and drought tripling over the past 50 years (Brás et al., 2021). Meteorological extremes due to compound effects of cold winters, excessive autumn and spring precipitation, and summer drought caused production losses (up to 30% relative to trend expectations) in 2012, 2016 and 2018 (Ben-Ari et al., 2018; van der Velde et al., 2018; Zscheischler et al., 2018; Toreti et al., 2019b) that were exceptional compared with recent decades (Webber et al., 2020). Regionally, warming caused increases in yields of field-grown fruiting vegetables, decreases in root vegetables, tomatoes and cucumbers (Potopová et al., 2017) and earlier flowering of olive trees (*high confidence*) (Garcia-Mozo et al., 2015). Delayed harvest, due to both wet conditions and earlier harvests in Central Europe in response to warming, has impacted wine quality (Cook and Wolkovich, 2016; van Leeuwen and Darriet, 2016; Di Lena et al., 2019).

Evidence for growing regional differences of projected climate risks is increasing since AR5 (high confidence). While there is high agreement of the direction of change, the absolute yield losses are uncertain due to differences in model parameterisation and whether adaptation options are represented (high confidence) (Donatelli et al., 2015; Moore and Lobell, 2015; Knox et al., 2016; Webber et al., 2018). At 1.5°C GWL, compound events which led to recent large wheat losses are projected to become 12% more frequent (Ben-Ari et al., 2018). Growing regions will shift northward or expand for melons (Bisbis et al., 2019), tomatoes and grapevines reaching NEU and EEU in 2050 under 1.5°C GWL (high confidence) (Hannah et al., 2013; Litskas et al., 2019), while warming would increase yields of onions, Chinese cabbage and French beans (Bisbis et al., 2019) (medium confidence). In response to 2°C GWL, agro-climatic zones in Europe are expected to move northward 25-135 km per decade, fastest in EEU (Ceglar et al., 2019). Negative impacts of warming and drought are counterbalanced by CO<sub>2</sub> fertilisation for crops such as winter wheat (medium confidence, *medium agreement*), resulting in some regional yield increases with climate change (Zhao et al., 2017; Webber et al., 2018).

Reductions in agricultural yields will be higher in the south at  $4^{\circ}C$  GWL, with lower losses or gains in the north (*high confidence*) (Figure 13.5; Trnka et al., 2014; Webber et al., 2016; Szewczyk et al., 2018). The largest impacts of warming are projected for maize in SEU (*high confidence*) (Deryng et al., 2014; Knox et al., 2016) with yield losses across Europe of 10–25% at 1.5°C–2°C GWL and 50–100% at 4°C GWL (Deryng et al., 2014; Webber et al., 2018; Feyen et al., 2020).

Use of longer-season varieties can compensate for heat stress on maize in WCE and lead to yield increases for NEU, but not SEU for 4°C GWL (medium confidence) (Siebert et al., 2017; Ceglar et al., 2019). Irrigation can reduces projected heat and drought stress, for example, for wheat and maize (Ruiz-Ramos et al., 2018; Feyen et al., 2020), but use is limited by water availability (KR3, Section 13.10.2). The advantages of a longer growing season in NEU and EEU are outbalanced by the increased risk of early spring and summer heatwaves (Ceglar et al., 2019).

Warming causes range expansion and alters host pathogen association of pests, diseases and weeds affecting the health of European crops (*high confidence*) (Caffarra et al., 2012; Pushnya and Shirinyan, 2015; Latchininsky, 2017) with high risk for contamination of cereals (Moretti et al., 2019). Regionally predicted reduction in rainfall (Section 13.1) can lead to carryover of herbicides (Karkanis et al., 2018).

Net yield losses will reduce economic output from agriculture in the EU, reaching a reduction of 7% for the EU and the UK combined, and 10% in SEU at 4°C GWL (Naumann et al., 2021). Farmland values are

projected to decrease by 5–9% per degree of warming in SEU (Van Passel et al., 2017). Increased heat and drought stress, and reduced irrigation water availability, will decrease profitability and cause abandonment of farmland in SEU (*limited evidence, low confidence*) (Holman et al., 2017).

#### 13.5.1.2 Livestock Production

Heat and humidity affect livestock, such as dairy cows and goats, directly exposed in open barns and outdoors (Gauly et al., 2013; Bernabucci et al., 2014; Silanikove and Koluman, 2015), and cold-adapted husbandry (*high confidence*) (see Box 13.2; Section 13.8.3). Heat impacts animal health (Sanker et al., 2013; Lambertz et al., 2014), nutrition, behaviour and welfare (Heinicke et al., 2019), performance and product quality (Gauly and Ammer, 2020). Climate change also impacts grassland production, fodder composition and quality, particularly in SEU (Dumont et al., 2015) and EEU (Bezuglova et al., 2020), as well as alters the prevalence, distribution and load of pathogens and their vectors (*high confidence*) (Section 2.4.2.7.3; Morgan et al., 2013; Charlier et al., 2016). Projected impacts on poultry and pigs are low due to temperature control in large parts of Europe, but are greater in SEU where open systems prevail (Chapter 5).

Warming increases the pasture growing season and farming period in NEU and at higher altitudes (Fuhrer et al., 2014), while longer drought periods and thunderstorms can influence abandonment of remote Alpine pastures, reducing cultural and landscape ecosystem services and losing traditional farming practices (*high confidence*) (Section 13.8.3; Herzog and Seidl, 2018). At 2–4°C GWL grassland biomass production for forage-fed animals will increase in NEU and the northern Alps, while forage production will decrease in SEU and the southern Alps due to heat and water scarcity (Gauly et al., 2013; Jäger et al., 2020), causing regional reductions of cow milk production in WCE and SEU (*high confidence*) (Silanikove and Koluman, 2015).

# 13.5.1.3 Aquatic Food Production

Seafood production in Europe provides jobs for >250,000 people, predominantly in SEU (Carvalho et al., 2017). Marine fisheries contribute 80% to European aquatic food production, while marine aquaculture provides 18% and freshwater production 3% (Blanchet et al., 2019). The Russian Federation provides 25% of seafood production in Europe (FAOSTAT, 2019).

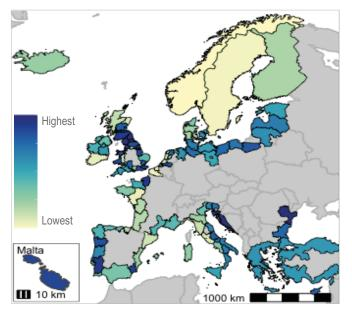
Climate change has impacted European marine food production (*high confidence*); however, extraction is still the major impact on commercially important fish stocks in Europe (Mullon et al., 2016), with 69% of stocks overfished and 51% outside safe biological limits (Froese et al., 2018). The North Sea, the Iberian Coastal Sea and the Celtic Sea–Biscay Shelf are globally among the areas most negatively affected by warming with losses of 15–35% in maximum sustainable yields (MSY) during recent decades (Free et al., 2019). Warming has caused ongoing northward movement and range expansion of Northeast Atlantic fish stocks (Section 13.4; Baudron et al., 2020). In the North Sea, cuttlefish (van der Kooij et al., 2016; Oesterwind et al., 2020) and tuna (Bennema, 2018; Faillettaz et al., 2019) have become new target species (*medium confidence*). In SEU, warm-water species

increasingly dominate fisheries landings (Fortibuoni et al., 2015; Teixeira et al., 2016; Vasilakopoulos et al., 2017).

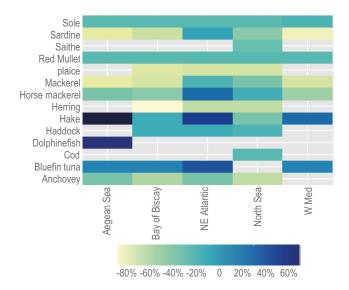
European countries are assessed to be globally among the least vulnerable to the impacts of climate change on fisheries-related food security risks (*high confidence*) due to low levels of exposure to climate hazards, low dependency of economies on fisheries and a high adaptive capacity (Barange et al., 2014; Ding et al., 2017). European freshwater production is suggested to be less vulnerable than marine sectors and marine production vulnerability increases with latitude (Blanchet et al., 2019). In the aquaculture sector, Norway is highly vulnerable due to the high sensitivity of salmon farming to warming and high per-capita production (Handisyde et al., 2017). In the fisheries sector, vulnerability for fishing communities is highest in SEU and the

# Future vulnerability and risks for aquatic food production

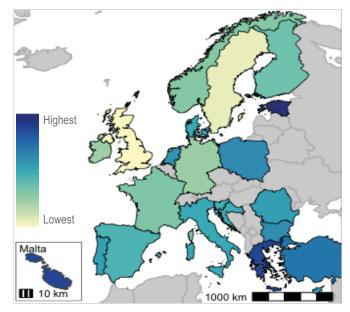
# (a) Risk to fisheries in European coastal regions



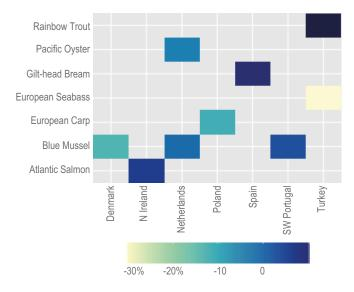
(c) Difference (%) in projected population sizes of major fisheries species between 1.5°C and 4°C global warming



# (b) Vulnerability of national European aquaculture sectors



(d) Difference (%) in projected population sizes of major aquaculture species between 1.5°C and 4°C global warming



# Figure 13.13 | Future vulnerability and risks for aquatic food production:

(a) vulnerability for fisheries in 105 coastal regions across 26 countries based on biological traits and physiological metrics of 556 resource populations (Payne et al., 2021);

(b) vulnerability of major aquaculture species in European countries on physiological attributes, farming methods and economic output (Peck et al., 2020);

(c,d) differences (%) between projected changes for 1.5°C and 4°C GWL (Peck et al., 2020), with (c) changes in abundance of major fish species by region, and (d) changes in productivity of major aquaculture species by country

UK (Figure 13.9A; Handisyde et al., 2017; Payne et al., 2021), while for aquaculture sectors, it is highest in SEU and some NEU and WCE countries (Figure 13.9B, 2020).

Future vulnerabilities, risks and opportunities are projected to strongly vary regionally and between major fisheries and aquaculture species (Figure 13.13 c,d; Peck et al., 2020). Assuming MSY management, projections suggest reduced abundance of most commercial fish stocks in European waters of 35% (up to 90% for individual stocks) between 1.5°C and 4.0°C GWL (*medium confidence*) (Figure 13.13; Peck et al., 2020; Payne et al., 2021). In response to 4°C GWL, higher trophic-level biomass is projected to increase in the SEUS mainly due to increases in small pelagic and thermophilic, often exotic, species (Moullec et al., 2019).

Ocean acidification (Section 13.4; Chapter 4) will develop into a major risk for marine food production in Europe under 4°C GWL (*high confidence*), affecting recruitment of important European fish stocks, such as those of cod in the Western Baltic and Barents Sea, by 8 and 24%, respectively (Swat et al., 2018b; Stiasny et al., 2018; Voss et al., 2019). Acidification is also projected to negatively affect marine shellfish production and aquaculture in Europe with 4°C GWL (*medium confidence*) (Fernandes et al., 2017; Narita and Rehdanz, 2017; Mangi et al., 2018).

# 13.5.1.4 Forestry and Forest Products

Climate change is altering the structure and function of European forests via changes in temperature, precipitation and atmospheric CO<sub>2</sub>, as well as through interaction with pests and fire (*high confidence*) (Section 13.3.1; Moreno et al., 2018; Morin et al., 2018; Senf et al., 2018; Orlova-Bienkowskaja et al., 2020). Species-specific responses of trees to drier summers (Vitali et al., 2018) shape regional variability in European forest productivity in response to water and nutrient availability, heatwave and evaporative demand (Reyer et al., 2014; Kellomäki et al., 2018). While warming and extended growing seasons have positive impacts on forest growth in cold areas in WCE and NEU (Pretzsch et al., 2014; Matskovsky et al., 2020), EEU (Tei et al., 2017) and higher altitude (Sedmáková et al., 2019), drought stress across Europe has been increasing (high confidence) (Primicia et al., 2015; Margués et al., 2018; Ruiz-Pérez and Vico, 2020). Combined with land use, climate change has increased large-scale forest mortality since the 1980s (Senf et al., 2018). Extreme events, such as the 2018 drought in WCE, caused widespread leaf shedding and tree mortality (Buras et al., 2020) with carryovers into 2019 (Schuldt et al., 2020), as well as bark beetle outbreaks (Netherer et al., 2019) resulting in felling and cutting of more than 1 million ha of spruce forest and disrupting timber markets (Mauser, 2021).

Effectiveness and feasibilit	Feasibility							
	mpacts and risk in Europe		9 <b>9</b> I))		ŔŧŔĬ	🗎 🐨	Confidence	
Impact type	Adaptation option	Effectiveness	- Economic Tochrological	<ul> <li>I ectilitational</li> </ul>	- Socio-cultural	<ul> <li>Ecological</li> <li>Geophysical</li> </ul>	- Evidence - Agreement	
	Irrigation				•	••		
Heat stress	Change of sowing/harvest date							
	Change of cultivars	•	0					
	Irrigation					••		
Drought	Change of sowing/harvest date							
2.003.0	Change of cultivars	•						
	Soil management		•				• •	
	Change of sowing/harvest date	•	• •			•	• •	
	Plant and livestock breeding, including GMO			•				
Flooding	Mixed use - agroecology and agroforestry		•	•	•			
Compound and extreme weather	Agricultural policy changes						•	
	Training and information	•					• •	
	Crop selection changes				•	• •	• •	
	Land cover change, including agricultural land abandonment	•			•	• •	• •	
Disease pathogen and vectors	Plant and livestock breeding, including GMO	/	/	•	•	/ /	• /	
	Management, including high frequency rotations	/	/ /		/	/ /	• /	
Combined impacts on productivity	International trade changes		•	•		• •	• •	
complete impacts on productivity	Consumer shifts in consumption	/		/	٠	/ /	• •	

Low Medium High

Assessement score

/ = no/limited evidence

Figure 13.14 | Effectiveness and feasibility of the main adaptation options for food systems in Europe (Section SM13.9, Table SM13.5)

In response to 3°C GWL, forest productivity is projected to increase in NEU and altitudes, show mixed trends in WCE and decrease in SEU (*medium confidence*) (Reyer et al., 2014). This trend is driven by increases in productivity of pine and spruce, and decreases of beech and oak, and excludes disturbances and management options (Reyer et al., 2014). Water stress exacerbates the incidence from and effects of fire and other natural disturbances (Section 13.3.1), resulting in forest productivity declines or cancelling out productivity gains from CO<sub>2</sub> (*high confidence*) (Seidl et al., 2014; Reyer et al., 2017). In response to 1.7°C GLW, managed forest and unmanaged woodland areas are projected to decrease only minimally, while at GWL >2.5°C losses are increasing for managed forest and unmanaged woodland (Harrison et al., 2019). Reducing warming from 4°C GLW to below 1.7°C GLW would reduce the Europe-wide impacts on managed forest by 34% (Harrison et al., 2019).

# 13.5.2 Solution Space and Adaptation Options

The solution space for climate-change adaption for food and timber includes production-related options (Sections 13.5.2.1–13.5.2.3) and market-based changes to consumer demand and trade (Section 13.5.2.4). The assessment of effectiveness and feasibility of options in the food system is summarised in Figure 13.14.

### 13.5.2.1 Crops and Livestock

Farm management adaptation options to climate change include changing sowing and harvest dates, changes in cultivars and irrigation, and selecting alternative crops (Figures 13.14, 13.15; Donatelli et al., 2015). Irrigation is effective at reducing yield loss from heat stress and drought, for example, for wheat and maize (Figures 13.14, 13.15), but it increases demand for water withdrawals (Siebert et al., 2017; Ruiz-Ramos et al., 2018; Feyen et al., 2020). Where sufficient water and infrastructure is available, irrigation of wheat reverses yield losses across Europe at 2°C GWL to become gains, while yield losses in maize in SEU are reduced from as much as 80 to 11% (Feyen et al., 2020). Extensive droughts during the past two decades have caused many irrigated systems in SEU to cease production (Stahl et al., 2016) indicating limited adaptive capacity to heat and drought (medium confidence). Water management for food production on land is becoming increasingly complex due to the need to satisfy other social and environmental water demands (KR3, Section 13.10) and is limited by costs and institutional coordination (Iglesias and Garrote, 2015). Agricultural water management adaptation practices include irrigation, reallocating water to other crops, improving use efficiency and soil water conservation practices (Iglesias and Garrote, 2015). Inseason forecasts of climate impacts on yield were successfully used for European wheat during the 2018 drought (van der Velde et al., 2018).

Changes to cultivars and sowing dates can reduce yield losses (Figure 13.15) but are insufficient to fully ameliorate losses projected >3°C GWL, with an increase of risk from north to south and for crops growing later in the season such as maize and wheat (*high confidence*) (Ruiz-Ramos et al., 2018; Feyen et al., 2020). Adaptations for early maturing reduce yield loss by moving the cycle towards a cooler part of year, and also constrains the increases in irrigation water demands, but

reduce the period for photosynthesis and grain filling (*high confidence*) (Ruiz-Ramos et al., 2018; Holzkämper, 2020). Crop breeding for drought and heat tolerance can improve sustainability of agricultural production under future climate (Costa et al., 2019), particularly in SEU where drought-tolerant varieties provide 30% higher yields than drought-sensitive varieties at 3°C GWL (Senapati et al., 2019). Soil management practices, such as crop residue retention or improved crop rotations, generally undertaken as a mitigation option to increase soil carbon sequestration, are not commonly evaluated for adaptation in European agriculture (Hamidov et al., 2018).

Adaptation practices for livestock systems on European farms commonly focus on controlling cooling, shade provision and management of feeding times (Gauly et al., 2013). These options are used in indoorsreared species (Gauly et al., 2013) but are limited in mountain pastures (high confidence) (Deléglise et al., 2019). Response options to insufficient amounts and quality of fodder include changing feeding strategies (Kaufman et al., 2017; Ammer et al., 2018), feed additives (Ghizzi et al., 2018), relocating livestock linked to improved pasture management, organic farming (Rojas-Downing et al., 2017; EEA, 2019c), importing fodder and reducing stock (Toreti et al., 2019b). Dairy systems that maximise the use of grazed pasture are considered more environmentally sustainable but are not fully supported by policy and markets (medium confidence) (Hennessy et al., 2020). Genetic adaptation of crops, pasture and animals could be a long-term adaptation strategy (Anzures-Olvera et al., 2019; Deléglise et al., 2019). Control strategies for pathogens and vectors include indoor or outdoor rearing and applying new diagnostic tools or drugs (Bett et al., 2017; Vercruysse et al., 2018), and regulations to ensure safe trade and reduce the risk of introducing or spreading pests (European Comission, 2016).

Agroecological systems provide adaptation options that rely on ecological process (e.g., soil organic matter recycling and functional diversification) to lower inputs without impacting productivity (Cross-Chapter Box NATURAL in Chapter 2; Aguilera et al., 2020). High-frequency rotational grazing and mixed livestock systems are agroecological strategies to control pathogens (Aguilera et al., 2020). Agroforestry, integrating trees with crops (silvoarable), livestock (silvopasture), or both (agrosilvopasture), can enhance resilience to climate change (Chapter 5), but implementation in Europe needs improved training programmes and policy support (*high confidence*) (Hernández-Morcillo et al., 2018).

Technological innovations, including 'smart farming' and knowledge training, can strengthen farmers' responses to climate impacts (Deléglise et al., 2019; Kernecker et al., 2019), although strong belief in 'technosalvation' by farmers (Ricart et al., 2019) can reduce the solution space and timing of adaptation options. Agricultural policy, market prices, new technology and socioeconomic factors play a more important role in short-term farm-level investment decisions than climate-change impacts (*high confidence*) (Juhola et al., 2016; Hamidov et al., 2018).

Effective policy guidance is needed to increase the climate resilience of agriculture (Spinoni et al., 2018; Toreti et al., 2019b). Financial measures include simplifying procedures for obtaining subsidies, and insurance premiums and interest rates that incentivise adoption of

# Projected yield changes with climate change, altered crop management and associated water demand

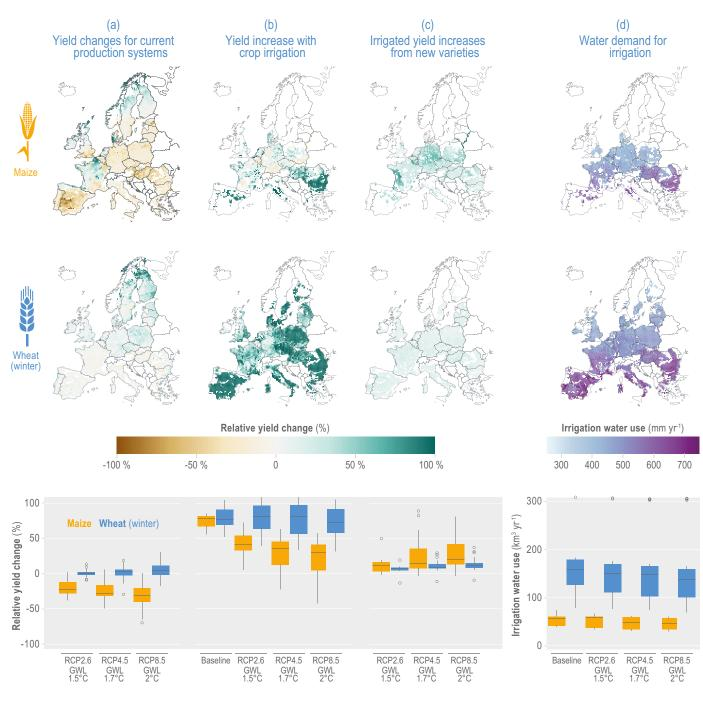


Figure 13.15 | Projected yield changes with climate change for 1.5°C (RCP2.6), 1.7°C (RCP4.5) and 2°C GWL (RCP8.5). Altered crop management and associated water demand shows:

(a) relative yield changes under climate change and elevated CO<sub>2</sub> for current production systems (i.e., rain-fed and irrigated simulations weighted by current the share of rain-fed and irrigated areas);

(b) yield increase if current predominantly rain-fed areas are fully irrigated;

(c) additional yield increases for irrigated production systems if new varieties are used to avoid losses associated with faster development and earlier maturity under climate change; and

(d) water demand for irrigated systems with current varieties in currently rain-fed areas (Webber et al., 2018). Relative yield changes to a period centred on 2055 relative to a baseline period centred on 1995. Box plots are Europe's aggregate results considering current production areas (a) or current rain-fed areas (b,c), showing uncertainty across crop models and general circulation models. The maps are for the crop model median for RCP4.5 (1.7°C GWL) with GFDL-CM3.

climate-friendly agricultural methods (Garrote et al., 2015; Iglesias and Garrote, 2015; Zakharov and Sharipova, 2017; Hamidov et al., 2018; Wiréhn, 2018). The EU's Common Agricultural Policy has increasingly focused on environmental outcomes (Alliance Environnement, 2018) but does not sufficiently provide for adaptation measures (Leventon et al., 2017; Pe'er et al., 2020). Limits to European farm-level adaptation include lack of resources for investment, political urgency to adapt, institutional capacity, access to adaptation knowledge and information from other countries (EEA, 2019c).

# 13.5.2.2 Aquatic Food

Climate-resilient fish production in Europe is the goal of the EU's Common Fisheries Policy (CFP) rebuilding fish stocks to MSY levels, but success has been variable (Froese et al., 2018; Stecf, 2019). Adaptation is largely ignored in related EU policy frameworks such as the CFP, the MSFD and the 'Strategic guidelines for the sustainable development of EU aquaculture'. (Pham et al., 2021). A major governance challenge for adaptation will be the redistribution of the fixed allocation scheme for total allowable catches (Harte et al., 2019; Baudron et al., 2020). Inflexible and non-adaptive allocation schemes can result in conflicts among European countries (*medium confidence*), as demonstrated by the case of the Northeast Atlantic mackerel (Spijkers and Boonstra, 2017).

The development of adaptation strategies for seafood production since the Paris Agreement is insufficient in Europe (*high confidence*) (Kalikoski et al., 2018; Pham et al., 2021). Concrete plans for adaptation planning towards climate-ready fisheries and aquaculture are lacking in all parts of Europe (European Comission, 2018), especially accounting for the expected reduced landings of traditional target species and in preparation for a new portfolio of resource species (Blanchet et al., 2019).

Recent scientific progress towards adaptation in European fisheries and aquaculture include conceptual guidance and demonstration cases on climate adaptation planning (Pham et al., 2021) and climate vulnerability assessments (Blanchet et al., 2019; Peck et al., 2020; Payne et al., 2021). Sociopolitical scenarios for European aquatic resources have been developed and have the potential to inform adaptation planning by European fisheries and aquaculture sectors (Kreiss et al., 2020; Hamon et al., 2021; Pinnegar et al., 2021).

# 13.5.2.3 Forests

Forest management has been adopted as a frequent strategy to cope with drought, reduce fire risk, and maintain biodiverse landscapes and rural jobs (Hlásny et al., 2014; Fernández-Manjarrés et al., 2018). Successful adaptation strategies include altering the tree species composition to enhance the resilience of European forests (*high confidence*) (Schelhaas et al., 2015; Zubizarreta-Gerendiain et al., 2017; Pukkala, 2018). Greater diversity of tree species reduces vulnerability to pests and pathogens (Felton et al., 2016), and increases resistance to natural disturbances (*high confidence*) (Jactel et al., 2017; Pukkala, 2018; Pardos et al., 2021). Depending on forest successional history (Sheil and Bongers, 2020), tree composition change can increase carbon sequestration (*high confidence*) (Liang et al., 2016), biodiversity and water quality (Felton et al., 2016).

Conservation areas can also help climate-change adaptation by keeping the forest cover intact, creating favourable microclimates and protecting biodiversity (*low confidence*) (Jantke et al., 2016).

Reforestation reduces warming rates (Zellweger et al., 2020) and extremely warm days (Sonntag et al., 2016) inside forests, reducing natural disturbances and fires (*high confidence*). Active management approaches can limit the impact of fires (Section 13.3.1) on forest productivity, including fuel reduction management, prescribed burning, changing from conifers to deciduous, less flammable species, and recreating mixed forests (Feyen et al., 2020) and agroforestry (Damianidis et al., 2020).

# 13.5.2.4 Demand and Trade

An increasing globalised food system makes European nations sensitive to supply chain disturbances in other parts of the world, but also provides capacity to adapt to production shifts within Europe through changes in international trade (Section 13.9.1) (Alexander et al., 2018; Challinor et al., 2018; Ercin et al., 2021). Consumer demand for food and timber products can adapt to productivity changes and be mediated by price (e.g., in response to production changes or policies on food-related taxation), reflect changes in preferences (e.g., towards plant-based foods motivated by environmental, ethical or health concerns) or reductions in food waste (high confidence) (Alexander et al., 2019; Willett et al., 2019). Although mitigation potentials of dietary changes have received increasing attention, evidence is lacking on potential for adaptation through changes in European food consumption and trade, despite these socioeconomic factors being a strong driver for change (medium confidence) (Harrison et al., 2019; Kebede, 2021). Calls are increasing across Europe for sustainable and resilient agri-food systems acknowledging interdependencies between producers and consumers to deliver healthy, safe and nutritional foods and services (Section 13.7) (Venghaus and Hake, 2018).

# 13.5.3 Knowledge Gaps

Aggregated projections of impacts, especially of combined hazards, are still rare despite many physiological papers on species-specific responses to warming in all food sectors (*high confidence*). This is specifically true for scenarios that consider land-use change and population growth, although Agri SSPs are currently being developed (Mitter et al., 2019). Effectiveness of adaptation options is predominantly qualitatively mentioned but not assessed, and the effectiveness of combinations of measures is rarely assessed (*high confidence*) (Ewert et al., 2015; Holman et al., 2018; Müller et al., 2020). Effective adaptation planning would be supported by better modelling and scenario development including improved coupled nature–human interactions (e.g., with more realistic representation of behaviours beyond economic rationality and 'bottom-up' autonomous farmer adaptations) as well as greater stakeholder involvement.

Coverage of impacts and adaptation options in Europe are biased towards the EU-28 and have gaps within the eastern part of WCE and EEU, despite dramatic changes in land use over recent decades in Russia and Ukraine (*high confidence*) which have the potential to A bias towards modelling of cereals, specifically wheat and maize, results in gaps in knowledge for fruit and vegetables, especially for temperate regions in Europe (Bisbis et al., 2019). The assessment of irrigation needs and the impact of  $CO_2$  and  $O_3$  tend to focus on individual species and processes hindering upscaling to multiple stressors and mixed production (*high confidence*) (Challinor et al., 2016; Webber et al., 2016).

There is a lack of actionable adaptation strategies for European fisheries and aquaculture. Knowledge gaps include adaptive capacities of local fishing communities to a new mix of target species and consumer acceptance of the product. Increased knowledge on the effects on freshwater fisheries and their resources is also needed.

# 13.6 Cities, Settlements and Key Infrastructures

Urban areas in Europe house 547 million inhabitants, corresponding to 74% of the total European population (UN/DESA, 2018). In the EU-28, 39% of the total population lives in metropolitan regions (i.e., areas with at least 1 million inhabitants) where 47% of the total GDP is generated (Eurostat, 2016). Apart from urban settlements, this section also covers energy and transport systems, as well as tourism, industrial and business sectors which are key for livelihood, economic prosperity and the well-being of residents.

#### 13.6.1 Observed Impacts and Projected Risks

#### 13.6.1.1 Energy Systems

The energy sector in Europe already faces impacts from climate extremes (*high confidence*). Significant reductions and interruptions of power supply have been observed during exceptionally dry and/or hot years of the recent 20-year period, for example, in France, Germany, Switzerland and the UK during the extremely hot summer of 2018 which led to water-cooling constraints on power plants (van Vliet et al., 2016b; Abi-Samra, 2017; Vogel et al., 2019). Heating-degree days decreased and cooling-degree days increased during 1951–2014, with clearer trends after 1980 (De Rosa et al., 2015; Spinoni et al., 2015; EEA, 2017a). Projected climate risks for energy supply are summarised in Figure 13.16.

New studies reinforce the findings of AR5 on risks for thermoelectric power and regional differences between NEU and SEU regarding risks for hydropower (Figure 13.16). In NEU and EEU, extremely high water inflows to dams are projected to increase flooding risks for plant and nearby settlements (Chernet Haregewoin et al., 2014; Porfiriev et al., 2017), while increasing temperatures could reduce the efficiency of steam and gas turbines (Porfiriev et al., 2017; Cronin et al., 2018; Klimenko et al., 2018a). Water scarcity may limit onshore carbon capture and storage in some regions (Byers et al., 2016; Murrant et al., 2017; EEA, 2019a).

Reduced surface wind speeds during 1979–2016 (Frolov et al., 2014; Perevedentsev and Aukhadeev, 2014; Tian et al., 2019) support projected trends in decreasing onshore wind energy potential. Seasonal changes may result in reductions in many areas in summer (by 8–30% in Southern Europe) and increases in most of NEU during winter. Increasing probabilities and persistence of high winds over the Aegean and Baltic seas (Weber et al., 2018a) could create new opportunities for offshore wind. The future configuration of the wind fleet will affect the spatial and temporal variability of wind power production (Tobin et al., 2016). Total backup energy needs in Europe could increase by 4–7% by 2100 (Wohland et al., 2017) with potentially larger seasonal changes (Weber et al., 2018b).

There is *low evidence* and *limited agreement* on projections of solar power potential due to differences in the integration of aerosols and the estimated cloud cover between climate models (Bartok et al., 2017; Boé et al., 2020; Gutiérrez et al., 2020). Studies on climate risks for bioenergy are also limited.

Energy demand is projected to display regional differences in response to warming beyond 2°C GWL, with a the significant southwest-tonortheast decrease of heating-degree days by 2100 (particularly in northern Scandinavia and Russia), and a smaller north-to-south increase of cooling-degree days (Porfiriev et al., 2017; Spinoni et al., 2018; Coppola et al., 2021). Under the present population numbers, total energy demand would decrease in almost all of Europe, whereas it could increase in some countries (e.g., UK, Spain, Norway) when considering Eurostat's population projections (Klimenko et al., 2018b; Spinoni et al., 2018). There is medium confidence that peak load will increase in SEU and decrease in NEU (Damm et al., 2017; Wenz et al., 2017; Bird et al., 2019). Beyond 2°C GWL, a shift of peak load from winter to summer in many countries is possible (Wenz et al., 2017). Together with water-cooling constraints for thermal power, this change in load may challenge the stability of electricity networks during heatwaves (EEA, 2019a). Technological factors, increased electricity use and adaptation influence significantly the temperature sensitivity of electricity demand and consequently risks (Damm et al., 2017; Wenz et al., 2017; Cassarino et al., 2018; Figueiredo et al., 2020). Potential power curtailments or outages during climatic extremes may increase electricity prices (Pechan and Eisenack, 2014; Steinhäuser and Eisenack, 2020).

### 13.6.1.2 Transport

Heatwaves in 2015 and 2018 in parts of WCE and NEU caused road melting, railway asset failures and speed restrictions to reduce the likelihood of track buckling (Ferranti et al., 2018; Vogel et al., 2019). Recent studies on projected risks focus mainly on infrastructure and much less on transport flows and disruptions.

Sea level rise (Section 13.2) may disrupt port operations and surrounding areas, mainly in parts of NEU and WCE (Christodoulou et al., 2018), while changes of waves agitation could increase the non-operability hours of some Mediterranean ports beyond 2°C GWL (Sierra et al., 2016; Camus et al., 2019; Izaguirre et al., 2021). Low-water-level days at some critical locations for inland navigation at the Rhine River are projected to increase beyond 2°C GWL, while

# Projected climate change risks and opportunities for energy supply in Europe

Major sources or energy supply		Northern Europe	Western and Central Europe	Eastern Europe	Southern Europe	
Wind power	Proj. +1.5°C	▼	▼	▼	<b>V</b> A	Sign and magnitud of change*
potential (onshore)	Proj. +2.0°C	▼	▼	▼		Decrease Increase
(0131010)	Proj. ≥3.0°C	<b>V</b> A	<b>VA</b>	▼		High
Wind power	Proj. +1.5°C	<b>VA</b>	The whole Baltic Sea and	The whole Black Sea is	▼▲	$\bigtriangledown$ Moderate $\triangle$
potential (off-shore)	Proj. +2.0°C	$\mathbf{\nabla} \mathbf{A}$	North Sea are allocated to	allocated to Southern		$\bigtriangledown$ Low $\bigtriangleup$
	Proj. ≥3.0°C	VA	Northern Europe	Europe		/ = no evidence
Solar power	Proj. +1.5°C	<b>VA</b>	W	V		
potential	Proj. +2.0°C	<b>VA</b>	$\mathbf{\nabla}$			
	Proj. ≥3.0°C		$\overline{\mathbf{v}}$		V	Confidence level
Hydropower	Proj. +1.5°C		<b>V</b> A	VA		• • •
potential	Proj. +2.0°C				▼	Low Medium High
	Proj. ≥3.0°C					
Bioenergy	Proj. +1.5°C	/			/	
potential	Proj. +2.0°C	/	/	/	/	*
	Proj. ≥3.0°C	/			/	High: change within <-20% and >+20% Moderate: change within +5% and +20%, -20% and -5%
Thermoelectric	Proj. +1.5°C	V	W	/	V	Low: change within -5% and +5%
power capacity (incl. nuclear)	Proj. +2.0°C		•	▼	V	
(moi. nuclear)	Proj. ≥3.0°C	•		▼		

Figure 13.16 | Projected climate-change risks for energy supply in Europe for major sources and under 1.5°C, 2°C and >3°C GWL (Tables SM13.5–13.13)

decreases at the Danube River are possible (van Slobbe et al., 2016; Christodoulou et al., 2020).

Risks of rutting and blow-ups of roads (particularly in low altitudes) due to high summer temperatures are expected to increase in WCE and EEU at 3°C GWL (medium confidence) (Frolov et al., 2014; Matulla et al., 2018; Yakubovich and Yakubovich, 2018). In EEU and northern Scandinavia, the higher number of freezing-thawing cycles of construction materials will increase risks for roads (Frolov et al., 2014; Yakubovich and Yakubovich, 2018; Nilsen et al., 2021), while warming beyond 2°C GWL could significantly reduce road maintenance costs in NEU (Lorentzen, 2020), but limit off-road overland transport in northwest Russia (Gädeke et al., 2021). Beyond 3°C GWL, more frequent hourly precipitation extremes are projected over WCE and NEU in summer (e.g., a twofold and tenfold increase, respectively, for events exceeding the present-day 99.99th percentile in Germany and the UK) but more widely across Europe in autumn and winter (an increase higher than tenfold for 99.99th percentile events in SEU in autumn (Chan et al., 2020), potentially severely damaging roads as happened in Mandra, Greece, in 2017 (Diakakis et al., 2020). Landslide risks in WCE and SEU could increase beyond a 2°C GWL, threatening road networks (Schlogl and Matulla, 2018; Rianna et al., 2020).

The current flood risk for railways could double or triple at 1.5–3°C GWL, particularly in WCE, increasing public expenditure for rail transport in Europe by 1.22 billion EUR annually under 3°C GWL and

no adaptation (Bubeck et al., 2019). Thermal discomfort in urban underground railways is expected to increase, even at a high level of carriage cooling (Jenkins et al., 2014a).

The number of airports vulnerable to inundation from SLR and storm surges may double between 2030 and 2080 without adaptation, especially close to the North Sea and Mediterranean coasts (Christodoulou and Demirel, 2018). Rising temperatures reducing lift generation could impose weight restrictions for large aircraft at 2°C GWL and beyond in airports of France, the UK and Spain (Coffel et al., 2017). There is a lack of studies quantifying the effect of future extreme events on flight arrivals at, and departures from, European airports.

#### 13.6.1.3 Business and Industry

European industrial and service sectors contribute 85% to gross value added in EU-28 (Eurostat, 2020); while their direct exposure and vulnerability is smaller compared with sectors directly reliant on weather, they are directly and indirectly affected by heat, flooding, water scarcity and drought (Weinhofer and Busch, 2013; Gasbarro and Pinkse, 2016; Meinel and Schule, 2018; Schiemann and Sakhel, 2018; TEG, 2019). Heat reduces the productivity of labour particularly in construction, agriculture and manufacturing (Section 13.7.1; García-León et al., 2021; Schleypen et al., 2021). Direct losses from floods in Europe are highest for manufacturing, utilities and transportation; indirect losses arise, for example, for manufacturing, construction, and banking and insurance (Koks et al., 2019a; Sieg et al., 2019; Mendoza–Tinoco et al., 2020). Drought and water scarcity directly affect European industries in the sectors of pulp and paper, chemical and plastic manufacturing, and food and beverages (Gasbarro et al., 2019; Teotónio et al., 2020); additionally, drought may indirectly affect sectors relying on shipping, hydropower or public water supply (Naumann et al., 2021). The European financial and insurance sector is affected by climate-change impacts via their customers and financial markets (Bank of England, 2015; Georgopoulou et al., 2015; Battiston et al., 2017; TCFD, 2017; Bank of England, 2019; de Bruin et al., 2020; Monasterolo, 2020).

The vulnerability to climate hazards varies by European region, type of risk, sector and business characteristics (Gasbarro et al., 2016; Forzieri et al., 2018; ECB, 2021a; Kouloukoui et al., 2021). Current damages are mainly related to river floods and storms, but heat and drought will become major drivers in the future (*medium confidence*). Until 2050, the probability of default of firms located in particularly exposed locations may increase to up to four times that of an average firm in all sectors (ECB, 2021a).

Many European sectors are exposed to multiple and cross-cutting risks (Gasbarro et al., 2019; Schleypen et al., 2021). Indirect effects via supply chains, transport and electricity networks can be as high as, or substantially higher than, direct effects (*medium confidence*) (Koks et al., 2019a; Koks et al., 2019b; Knittel et al., 2020).

#### 13.6.1.4 Tourism

Snow-cover duration and snow depth in the Alps has decreased since the 1960s (Klein et al., 2016; Schöner et al., 2019; Matiu et al., 2021). Despite snowmaking, the number of skiers to French resorts at low elevations during the extraordinary warm and dry winters of 2006– 2007 and 2010–2011 was 12–26% lower (Falk and Vanat, 2016).

Due to reduced snow availability and hotter summers, damages are projected for the European tourism industry, with larger losses in SEU (*high confidence*) and some smaller gains in the rest of Europe (*medium confidence*) (Ciscar Martinez et al., 2014; Roson and Sartori, 2016; Dellink et al., 2019).

At 2°C GWL, the operation of low-altitude resorts without snowmaking will *likely* be discontinued, while beyond 3°C GWL, snowmaking will be necessary, but not always sufficient, for most resorts in many European mountains and parts of NEU (Pons et al., 2015; Joly and Ungureanu, 2018; Scott et al., 2019; Spandre et al., 2019). Expanding snowmaking is capital intensive and will strongly increase water and energy consumption, particularly at 3°C GWL and beyond (Spandre et al., 2019; Morin et al., 2021), adversely affecting the financial stability of small resorts (Pons et al., 2015; Falk and Vanat, 2016; Spandre et al., 2016; Joly and Ungureanu, 2018; Moreno-Gené et al., 2018; Steiger and Scott, 2020). Permafrost degradation due to rising temperatures is expected to create stability risks for ropeway transport infrastructure at high-altitude Alpine areas (Duvillard et al., 2019).

Climatic conditions from May to October at 1.5–2°C GWL are projected to become more favourable for summer tourism in NEU and parts of WCE and EEU, while there is *medium confidence* on opposite trends for SEU from June to August (Grillakis et al., 2016; Scott et al., 2016; Jacob et al., 2018; Koutroulis et al., 2018). The amenity of European beaches may decrease as a result of SLR amplifying coastal erosion and inundation risks, although less in NEU (Section 13.2; Ebert et al., 2016; Toimil et al., 2018; Lopez-Doriga et al., 2019; Ranasinghe et al., 2021).

#### 13.6.1.5 Built Environment, Settlements and Communities

The expected shift of European residents to large cities and coastal areas will increase assets at risk (Section 13.2). The share of urban population in Europe is projected to increase from 74% in 2015 to 84% in 2050, corresponding to 77 million new urban residents (UN/ DESA, 2018), with most of this increase in SEU and WCE (particularly in Turkey and France). In the EU-28, urban residents in 2100 may increase by about 30 million under SSP1 and SSP5, and decrease by 90–110 million under SSP3 and SSP4 (Terama et al., 2019).

About 32% of 571 European cities in the GISCO Urban Audit 2014 dataset show a medium to high or relatively high vulnerability against heatwaves, droughts and floods (Tapia et al., 2017). Under current vulnerabilities, future climate hazards will augment climate risks for several cities, particularly beyond 3°C GWL (Figure 13.17). In many NEU cities, a high increase in pluvial flooding risk by the end of the century is possible, while in WCE cities may face a high increase in pluvial flooding risks, moderate to very high increase in extreme heat risk, and to some extent moderate to high increase in drought risk. Many SEU cities could face a high to very high increase in risks from extreme heat and meteorological drought.

# 13.6.1.5.1. Risks from coastal, river and pluvial flooding

New studies increase confidence in AR5 statements that flood damages will increase in coastal areas due to SLR and changing social and economic conditions (Section 13.2.1.1). Except for areas affected by land uplift, it is projected that further adaptation will be required to maintain risks at the present level for most coastal cities and settlements (Haasnoot et al., 2013; Ranger et al., 2013; Malinin et al., 2018; Hinkel et al., 2019; Umgiesser, 2020).

In many cities, the sewer system is older than 40 years, potentially reducing their capacity to deal with more intense pluvial flooding (EEA, 2020b). Apart from climate change, urbanisation is an important driver for increases in flooding risks as it results in growth of impervious surfaces. Flash floods are particularly challenging, causing the overburdening of drainage systems (Dale et al., 2018), urban transport disruptions, and health and pollution impacts due to untreated sewage discharges (Kourtis and Tsihrintzis, 2021).

More than 25% of the population in nearly 13% of EU cities live within potential river floodplains. In many of these places (e.g., 50% of UK cities), a significant increase in the 10-year high river flow is possible beyond 2°C GWL under a high-impact scenario (i.e., 90th percentile of projections) (Guerreiro et al., 2018; EEA, 2020b).

#### Europe

#### Risks of pluvial flooding, extreme heat and meteorological droughts Projected changes in risk levels across the 65 largest European cities Northern Europe Very high risk Large population size High risk • Western Central Europe ē Medium population size Moderate risk Southern Europe Low population size Low risk Mid future (2041-2060) Far future (2081-2100) Vulnerability Vulnerability Low . -High Low High 4.0 4.0 Pluvial flooding Increase in risk from pluvial flooding is expected to be high to very high in 3.0 3.0 Northern Europe and some cities in Western Central Europe 2.0 2.0 Unit: Additional events of extreme 1.0 1.0 precipitation (i.e. p>P99) per year compared to the period 1995-2014 0 0 10 20 80 90 100 90 100 30 50 10 20 40 50 80 -1.0 -1.0 -2.0 -2.0 70 70 Extreme heat In cities where heat is a risk already today, extreme heat risks increase 60 60 from mid to end century, but not for Northern Europe and some cities in 50 50 Western and Central Europe 40 40 Unit: Additional days per year when maximum temperature exceeds 35°C compared to the period 1995-2014 30 30 20 20 10 10 10 100 7Ò 80 90 100 Meteorological drought 5.0 Increase in risk from drought is expected to be high in Southern 4.0 5.0 4.0 Europe, being high by mid cetunry and very high by the end of the 3.0 3.0 century 2.0 2.0 Unit: Additional drought events per 1.0 1.0 decade compared to the period 1995 -2014 0 10 20 80 90 100 80 90 100 -1.0 -10

Figure 13.17 | Projected changes in pluvial flooding, extreme heat and meteorological drought risks for the 65 largest cities in EU-28 plus Norway and Switzerland for 2.5°C and 4.4°C GWL compared with the baseline (1995–2014) (Tapia et al., 2017). Exposure is expressed in terms of current population. Values of climatic impact drivers are derived from the Euro-CORDEX regional climate model ensemble.

-2.0 -3.0 -2.0

-3.0

# Overall climate hazard risk to critical infrastructures in Europe

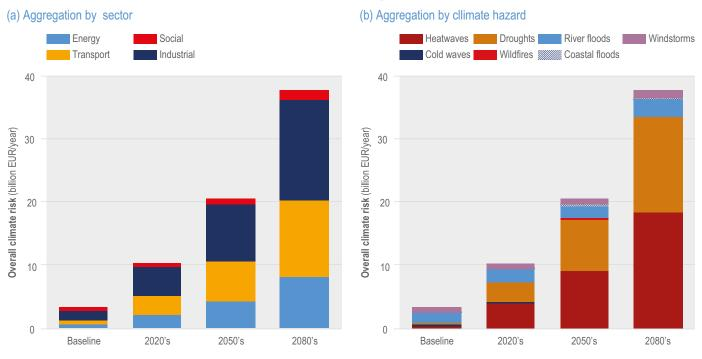


Figure 13.18 | Climate risks to critical infrastructures, aggregated at European (EU+) level under the SRES A1B scenario (Forzieri et al., 2018). Baseline: 1981–2010; 2020s: 2011–2040; 2050s: 2041–2070; 2080s: 2071–2100

#### 13.6.1.5.2 Risks from heatwaves, cold waves and drought

Heatwave days and number of long heatwaves increased in most capitals from 1998–2015 compared with 1980–1997 (Morabito et al., 2017; Seneviratne et al., 2021). In the summer of 2018, many cities suffered from heatwaves attributed to climate change (Vogel et al., 2019; Undorf et al., 2020). As a result, indoor overheating and reduced outdoor thermal comfort, often coupled with urban heat island (UHI) effect, have already impacted European cities (see also Section 13.7.1; Di Napoli et al., 2018; EEA, 2020b).

Heatwaves are likely to become a major threat, not only for SEU but also for WCE and EEU cities (Russo et al., 2015; Guerreiro et al., 2018; Lorencova et al., 2018; Smid et al., 2019). At 2°C GWL and SSP3, half of the European population will be under very high risk of heat stress in summer (Rohat et al., 2019). The UHI effect will further increase urban temperatures (Estrada et al., 2017). In many cities, hospitals and social housing tend to be located within the intense UHI, thus increasing exposure to vulnerable groups (EEA, 2020b). There is high confidence that overheating during summer in buildings with insufficient ventilation and/or solar protection will increase strongly, with thermal comfort hours potentially decreasing by 74% in SEU at 3°C GWL (Jenkins et al., 2014a; Hamdy et al., 2017; Heracleous and Michael, 2018; Dino and Meral Akgül, 2019; Shen et al., 2020). Highly insulated buildings, following present building standards, will be vulnerable to overheating, particularly under high GWL levels, unless adequate adaptation measures are applied (Williams et al., 2013; Virk et al., 2014; Mulville and Stravoravdis, 2016; Fosas et al., 2018; Ibrahim and Pelsmakers, 2018; Salem et al., 2019; Tian et al., 2020). Cities in NEU and WCE are more vulnerable due to limited solar shading and

fewer air conditioning installations (Ward et al., 2016; Thomson et al., 2019). Cooling energy demand in SEU buildings has been projected to increase by 81–104% by 2035 and 91–244% after 2065 compared with 1961–1990 depending on GWL (Cellura et al., 2018). Increases of 31–73% by 2050 and 165–323% by 2100 compared with 1996–2005 were estimated for buildings in NEU (Dodoo and Gustavsson, 2016) with risks modified by adaptation (Section 13.6.2; Viguié et al., 2020). Cold waves beyond 3°C GWL will not represent an effective threat for European cities at the end of the century, and only a marginal hazard under 2°C GWL (Smid et al., 2019).

At 2°C GWL and beyond, cities in SEU and large parts of WCE would exceed the historical maximum 12-month Drought Severity index of the past 50 years (see Section 13.2 on drought risks) and 30% will have at least 30% probability of exceeding this maximum every month (Guerreiro et al., 2018). This could adversely affect the operation of municipal water services (Kingsborough et al., 2016). For example, under 2°C GWL, the reservoir storage volume is predicted to decrease for all of England and Wales catchments, resulting in a probability of years with water-use restrictions doubling by 2050 and quadrupling by 2100 compared with 1975–2004 (Dobson et al., 2020). The combination of high temperatures, drought and extreme winds, potentially coupled with insufficient preparedness and adaptation, may amplify the damage of wildfires in peri-urban environments (Section 13.3.1.3). High fuel load combined with proximity of the built environment to wildland highly increases fire risks (EEA, 2020b).

Extreme heat and drought causes shrinking and swelling of clays, threatening the stability of small houses in peri-urban environments (Pritchard et al., 2015), with damage costs of 0.9–1 billion EUR during

Table 13.1 | Present status of planned and implemented adaptation in European cities, energy sector, tourism sector, transport and industry (Table SM13.17)

	General commitments / Adaptation I	Plans	Impleme	nted adaptation actions			
Cities	<ul> <li>An increasing number of cities acknowledge the criti adaptation in building resilience to climate change.</li> <li>Of 9609 European municipalities in the Covenant of Climate &amp; Energy (CoM), 2221 reported on adaptatic the CoM platform; 429 provided some information o goals, risk and vulnerability assessments/action plan than 300 reported adaptation goals and funds. Extre drought and forest fire were the most often reported</li> <li>Most urban adaptation plans include ecosystem-bass but often with limited baseline information and conv implementation actions.</li> <li>Adaptation to risks from climate extremes (mostly flu often addressed through municipal emergency plans</li> </ul>	Mayors for on through n adaptation s, and less me heat, l hazards. ed measures, <i>v</i> incing ooding) is	<ul> <li>process of implementing adaptation action</li> <li>Current climate policies implemented at ci</li> <li>extent adaptation. Though many cities hav</li> <li>they are not labelled as such.</li> <li>Nature-based Solutions and ecosystem-ba</li> <li>and flooding risks that are enhanced by su</li> </ul>	ity-scale are primarily addressing mitigation and, to a lesser ve implemented measures potentially supporting adaptation, used adaptation are increasingly used to address urban heat			
Energy	<ul> <li>In 2020, 29 countries had an adaptation plan for the sector. Some of them included specific adaptation ac preparatory) in their national or energy-specific risk a</li> </ul>	tions (mostly	-	n system operators and energy companies, focus on adaptation			
Tourism	<ul> <li>Consideration of tourism in national adaptation strailimited, and national tourism strategies rarely mentited.</li> <li>In some countries there is legally binding consideratic change when constructing new tourism units (e.g., the French Mountain Act).</li> <li>Many tourism operators focus on near-term coping store to not consider longer term adaptation.</li> </ul>	tegies is on adaptation. ion of climate he 2016	<ul> <li>Softwarmshow mee, neuer cooling, cearbor or drote needing (e.g. dams) and secure net suppry.</li> <li>Snow making is widely applied in the Alps and Pyrenees ski resorts; e.g. from 18% of ski slopes in Germany to 67% in Austria. Some resorts already offer nocturnal skiing (e.g., Spain) and other snow-based activities.</li> <li>There is already some transformation to year-round mountain resorts (e.g., in 70% of Spanish ski resorts).</li> </ul>				
Transport	<ul> <li>At the national level, 10 countries have started coord activities or identified adaptation measures. Some coare mainstreaming adaptation within transport plant decision-making (e.g., the 'Low-water Rhine' action p Germany).</li> <li>Some action is undertaken in the public and private revised manuals/guidelines/ protocols that consider a impacts and extreme events (e.g., Deutsche Bahn, Ne Public Roads Administration).</li> <li>An integrated, transmodal approach to transport ada lacking.</li> </ul>	ountries ning and plan, in sector, e.g., climate change orwegian	<ul> <li>Most adaptation actions are preparatory; implemented actions mostly focus on infra increasing (e.g., operational forecasts for wards)</li> </ul>	reduction, have been implemented, e.g. in hotels. 5 countries have implemented specific actions. Planned and astructure and much less on services, although the latter are water levels in rivers). funds and political priorities often influence adaptation for			
			<ul> <li>Some public and private actors are moving faster: new railway drainage standards (Network Rail/ UK), adverse weather event predictions (Spanish rail service operator), measures against coastal flooding (Copenhagen Metro), measures for sea level rise (Rotterdam port, France).</li> </ul>				
Industry and business	<ul> <li>Some businesses are following recommendations of Expert Group on Sustainable Finance, endorsed by th Commission, and implementing the guidelines provid Task Force on Climate-Related Financial Disclosure ir</li> </ul>	ne European ded by the	percentage provided specifics on sectoral in different climate scenarios. – Large national and multinational compani movers in corporate adaptation, while sma and resources to address risks and adapta	anies and central banks have developed different tools for			
	Well-established adaptation	Advan	ncing adaptation	Low adaptation			

the 2003 heatwave (Corti et al., 2011). In WCE and SEU, mean annual damage costs could increase by 50% for 2°C GWL, and by a factor of 2 for 3°C GWL (Naumann et al., 2021).

#### 13.6.1.5.3 Risks from thaw of permafrost and mudflows

Increasing temperatures in NEU and the Alps has led to accelerated degradation of permafrost, negatively affecting the stability of infrastructures (Stoffel et al., 2014; Beniston et al., 2018; Duvillard et al., 2019). In the Caucasus, glacial mudflows due to permafrost degradation and modern tectonic processes pose a significant danger to the infrastructure (Vaskov, 2016). In the past 30 years, the permafrost temperature in the European part of the Russian Arctic has increased by 0.5–2°C, resulting in damage to buildings, roads and pipelines, and to significant expenditure for stabilising soils (Porfiriev et al., 2017; Konnova and Lvova, 2019). Beyond 3°C GWL, the bearing capacity for infrastructure in the permafrost region of the European Russia could decrease by 32–75% by mid-century and by 95% by 2100, potentially affecting settlements in northern EEU (Shiklomanov et al., 2017; Streletskiy et al., 2019). The increasing number of cycles of freezing and thawing, observed in EEU, has led to accelerated ageing of building envelopes (Section 13.8.1.4; Frolov et al., 2014). Permafrost degradation due to higher temperatures could increase the potential of debris flow detachment in Alpine locations (Section 13.6.1.4; Damm and Felderer, 2013). Increased precipitation falling on local topography can increase landslide and mudflow risks, as seen in settlements at the Caucasus mountainous region (Marchenko et al., 2017; Efremov and Shulyakov, 2018; Kerimov et al., 2020). At the Umbria region in Italy, landslide events could increase by 16–53% under 2°C GWL and by 24–107% beyond 3°C GWL, mostly during winter (Ciabatta et al., 2016). Risks from shallow landslides are expected to increase in the Alps and Carpathians if no adequate risk mitigation measures are put in place (CCP5.3.2; Gariano and Guzzetti, 2016).

#### 13.6.2 Solution Space and Adaptation Options

Monetary assessments of future damages from climate extremes on critical infrastructures show an escalating sevenfold increase by 2080s (Figure 13.18) compared with the baseline (Forzieri et al., 2018), highlighting the need for adaptation.

#### 13.6.2.1 Current Status of Adaptation

There is new evidence on increasing adaptation planning in cities, settlements and key infrastructures, but less on implemented adaptation (Table 13.1; see Box 13.3; Figure 13.36), adaptation by private actors and by cities against SLR (Chapter 16; Cross-Chapter Paper 2).

Although urban adaptation is underway, many small, economically weak (i.e., with low GDP per capita) or cities facing high climate-change risks lack adaptation planning (Reckien et al., 2015; EEA, 2016). While almost all large municipalities in NEU and WCE report implemented actions at least in one sector, this is not the case for 39% of municipalities in SEU (Aguiar et al., 2018). In the UK, the legal requirement to develop urban adaptation plans has been a significant driver for their widespread adoption (Reckien et al., 2015). The availability of, and access to, funding for adaptation is also crucial for plan development (Section 13.11.1). Network membership (e.g., ICLEI, C40, Covenant of Mayors for Climate & Energy) is an important driver for city planning and transfer of best practices (Heikkinen et al., 2020a). Stakeholder engagement is key for successful adaptation (Chapter 17; Bertoldi et al., 2020).

Only 29% of local adaptation plans are mainstreamed in cities, which could reduce the effectiveness of implementing adaptation (Section 13.11.1.2; Reckien et al., 2019). Although large municipalities usually fund the implementation of their adaptation plans, smaller and less populated municipalities (particularly in SEU and EEU) often depend on intergovernmental, international and national funding.

## 13.6.2.2 Adaptation Options as a Function of Impacts

#### Examples of adaptation options in Europe are presented in Figure 13.19.

Both NbS and EbA, such as green spaces, ponds, wetlands and green roofs for urban stormwater management and vegetation for heat mitigation, represent an emerging adaptation option in cities. Combined with traditional water infrastructure, they can contribute to managing urban flood events (Kourtis and Tsihrintzis, 2021), playing a role in mitigating flood peaks (Pour et al., 2020) and protecting critical urban infrastructure (Ossa-Moreno et al., 2017). For example, in the

Augustenborg district of Malmö, Sweden, using nature to manage stormwater runoff has resulted in capturing an estimated 90% of runoff from impervious surfaces and reduced the total annual runoff volume from the district by about 20% compared with the conventional system (EEA, 2020b). Urban greening is associated with lower ambient air temperature and relatively higher thermal comfort during warm periods (Bowler et al., 2010; Oliveira et al., 2011; Cohen et al., 2012; Cameron et al., 2014). The scale and relative degree of management or integration of approaches drawing on nature with 'engineered' solutions affect their vulnerability to climate change. Small-scale urban NbS are relatively less vulnerable due to increased capacity for intervention, while the relatively greater contact between stakeholders and urban NbS (compared with larger-scale, rural approaches) provides greater opportunity for human intervention to ensure the survival of urban vegetation during droughts or heatwaves.

When selecting and combining adaptation options, challenges remain on how to address the uncertainties of climate projections and climatic extremes (Fowler et al., 2021) and to translate scientific input into practical guidance for adaptation (Section 13.11.1.3; Dale, 2021).

An assessment of the feasibility and effectiveness of the main adaptation options, based on the literature, is presented in Figure 13.20. (For adaptation to flood risk, see Figure 13.6.)

There are gaps in knowledge on the social, environmental and geophysical dimensions of feasibility for many options, and a holistic assessment of different options is largely lacking. This latter issue could reveal unintended impacts from, and synergies or trade-offs between, options, as in water and wastewater services (Dobson and Mijic, 2020).

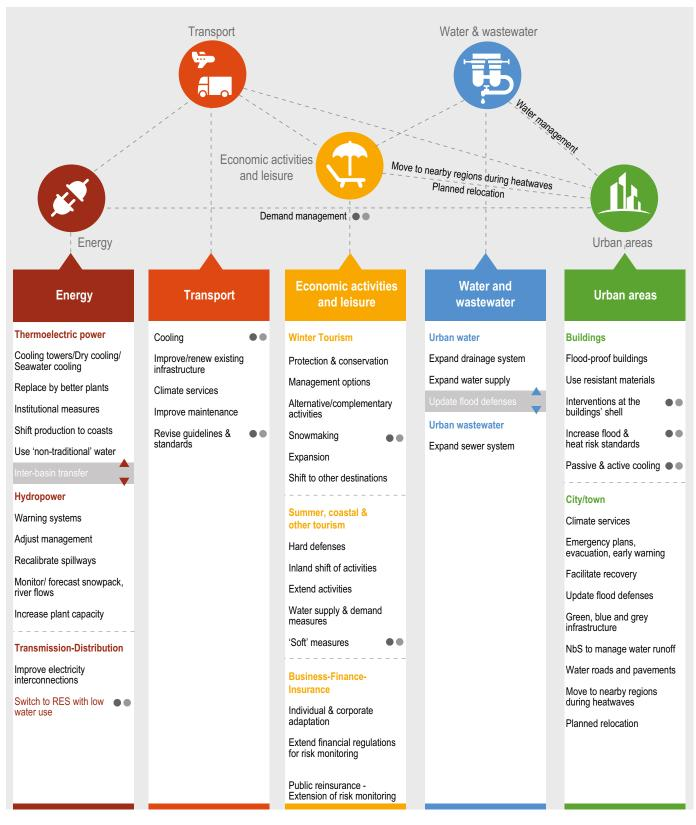
## 13.6.2.3 Adaptation Limits, Residual Risks, and Incremental and Transformative Adaptation

Adaptation in cities, settlements and key infrastructures in Europe faces technical, environmental, economic and social limits (Figure 13.21).

Adaptation options for many sectors will not be sufficient to remove residual risks, for example, regarding (a) overheating in buildings under high GWL (Tillson et al., 2013; Virk et al., 2014; Dodoo and Gustavsson, 2016; Mulville and Stravoravdis, 2016; Hamdy et al., 2017; Heracleous and Michael, 2018; Dino and Meral Akgül, 2019); (b) snowmaking beyond 3°C GWL (Scott et al., 2019; Steiger and Scott, 2020; Steiger et al., 2020); (c) hydropower (Gaudard et al., 2013; Ranzani et al., 2018); (d) electricity transmission and demand (Bollinger and Dijkema, 2016; EEA, 2019a; Palkowski et al., 2019); (e) urban subways (Jenkins et al., 2014a); and (f) flood mitigation in cities (Skougaard Kaspersen et al., 2017; Umgiesser, 2020). Some adaptation actions in a sector may also have side effects on others, increasing their vulnerability (Sections 13.2.2, 13.2.3; Pranzini et al., 2015).

Examples of transformative adaptation in urban areas have been observed (e.g., the Benthemplein water square, the Floating Pavilion in Rotterdam and the Hafencity flood proofing in Hamburg), but they often remain policy experiments and prove challenging to upscale (Jacob, 2015; Restemeyer et al., 2015; Restemeyer et al., 2018; Holscher et al., 2019). Active involvement of local stakeholders, public administration

# Adaptation options for cities, settlements and key infrastructure



Potential synergies and trade-offs with mitigation

Figure 13.19 | Adaptation options in cities, settlements and key infrastructures in Europe (Table SM13.7)

# Effectiveness and feasibility of main adaptation options to climate impacts and risk for cities, settlements and key infrastructure in F

İ	n Europe			imo	inologica	utional	o-cultural	ogical	physical	ence	ement	
	Impact type		Adaptation option	Effectiveness	- Tech	– Insti	– Soci	- Ecol	– Geo	- Evid	– Agre	
			Interventions in the building shell		•		•	/				
	Reduction of thermal comfort due to increasing temperatures	V	entilation (natural/mechanical, including night)				•	/				
			Air conditioning		/	/	•	/		•		
			Shading			•		/	•			
	and extreme heat		Green roofs, green walls	•		•						
			Interventions in the building shell Ventilation (natural/mechanical, including night) Air conditioning Shading Green roofs, green walls Urban green spaces Use of 'cool' paints and coatings Escape to nearby non-urban destinations Improvements in cooling systems Shifting production to less water-intensive plants Regulatory measures Use of heat-resilient materials Replace vulnerable infrastructure with resilient one	• •		•				٠		
			Use of 'cool' paints and coatings	•		•		/				
			Escape to nearby non-urban destinations	building shell   cluding night)   r conditioning   Shading   Shading   Shading   Shading   Shading   Image: Shading   Image								
ľ			Improvements in cooling systems				/	/				
		Interventions in the building shell Ventilation (natural/mechanical, including night) Air conditioning Green roofs, green walls Urban green spaces Use of 'cool' paints and coatings Escape to nearby non-urban destinations Improvements in cooling systems Shifting production to less water-intensive plants Shifting production to less water-intensive plants Management measures Use of heat-resilient materials Replace vulnerable infrastructure with resilient one										
	Loss of critical services		Regulatory measures	•	/		/	/	/	٠		
	due to heatwaves and drought	Interventions in the building shell Ventilation (natural/mechanical, including night Air conditioning Greatures at Urban green volts, green walls Urban green spaces Use of 'cool' paints and coatings Escape to nearby non-urban destinations Improvements in cooling systems Shifting production to less water-intensive plants Regulatory measures Use of heat-resilient materials Replace vulnerable infrastructure with resilient one pre				/	•					
	and drought		Interventions in the building shell Ventilation (natural/mechanical, including night) Air conditioning Shading Green roofs, green walls Urban green spaces Use of 'cool' paints and coatings Escape to nearby non-urban destinations Improvements in cooling systems Shifting production to less water-intensive plants Regulatory measures Management measures Use of heat-resilient materials Replace vulnerable infrastructure with resilient one	•			/	/	٠			
		Repl	ace vulnerable infrastructure with resilient one	•	1	/	/	/	/	•	Ŏ	
	Assessement score											
	low.	Madium Lligh	/ = no/limited ouidenee									
	LOW	ivieulum Figh										

Figure 13.20 | Effectiveness and feasibility of the main adaptation options for cities, settlements and key infrastructures in Europe (Section SM13.9; Table SM13.8)

and political leaders are drivers for community transformation, whereas lack of local resources and/or capacities are frequently reported barriers to change (Fünfgeld et al., 2019; Thaler et al., 2019).

#### 13.6.2.4 Governance and Insurance

Urban adaptation plans can enhance resilience, and their development is mandatory in the UK, France and Denmark (Reckien et al., 2019). There is *medium confidence* that the development of urban adaptation planning is much more influenced by a city's population size, present adaptive capacity and GDP per capita than by anticipated climate risks (Reckien et al., 2018). A high organisational capacity in a municipality may not be a necessary condition for forward-looking investment decisions on urban water infrastructure, although enablers differ for small versus medium-to-large municipalities (Pot et al., 2019). There is large in-country variation in policy mixes utilised by local governments for supporting adaptation (Lesnikowski et al., 2019). In early-adapter cities (e.g., Rotterdam), adaptation is institutionally embedded in climate, resilience and sustainability-related actions, as well as collaboration between city departments, government levels, businesses and other stakeholders (Holscher et al., 2019). In most other cities, however, adaptation planners rarely consider collaborations with citizens, and there are difficulties in departmental coordination and upscaling from pilot projects (Brink and Wamsler, 2018).

The level and type of collaboration between the public and private sectors in managing climate risks varies across Europe (Wiering et al., 2017; Alkhani, 2020). For example, in flood management (Section 13.2), the private-sector involvement in Rotterdam is much more pronounced and there are joint public-private responsibilities throughout most of the policy process due to the large share of private ownership of land and real estate (Mees et al., 2014).

In large infrastructure networks, the lack of a leading and powerful institutional body, with sufficient research resources targeted to climate-change risk assessment, may limit adaptive capacity, as for example in railways (Rotter et al., 2016).

The European insurance industry has developed tailored products for specific climate risks threatening cities, settlements and key infrastructures, such as risk-based flood insurance for homeowners and companies (Section 13.2.3). The European insurance industry is developing new services (such as risk analysis and catastrophe modelling embedding climate change, early warning and post-event recovery recommendations), and it has recently started to play a role as communicator of future risks and as institutional investor with the aim of risk reduction (Jones and Phillips, 2016; Marchal et al., 2019).

#### 13.6.2.5 Links Between Adaptation and Mitigation

Evidence from transport in Europe shows that adaptation actions do not consider enough long-term transition paths embedded in mitigation, while mitigation strategies are often not assessed under future climate scenarios (Aparicio, 2017). Without rapid decarbonisation of electricity supply, greenhouse gas emissions will increase due to the increased use of air conditioning installations in cities. This trade-off

Confidence

Feasibility

Â

titt 👬

**Europe** 

# Indicative adaptation limits in cities, settlements and key infrastructure in Europe

Economic activities and leisure	Supply of energy & water	City / town	Household / Building
Technical limits	Technical limits	Technical limits	Technical limits
Limited resources for implementing adaptation Technological limits	Technical/ management measures not possible due to plant characteristics	Limited efficacy of measures under high/ rapidly changing climate hazards	Physical characteristics of building stock
Socio-economic limits High investments needed Small size of enterprises	Socio-economic limits High installation costs for large-scale adaptation Too risky investments when in highly vulnerable locations	Socio-economic limits High investments to upgrade municipal facilities High installation cost for new infrastructure	Socio-economic limits Low probability hazards prohibi adaptation payoff Poverty Comfort and safety
Environmental & regulatory limits Limited water resources Shift to other locations is prohibited	Environmental & regulatory limits Limited water resources Competitive water uses	Environmental & regulatory limits Space constraints for expanding green infrastructure	Environmental & regulatory limits Legislation on buildings and appliances
Limited areas for expansion			

Figure 13.21 | Indicative adaptation limits in cities, settlements and key infrastructures in Europe (Table SM13.16)

can be reduced to some extent through use of more efficient cooling technologies (IEA, 2018) and complementary adaptation measures such as large-scale urban greening, building policies and behavioural changes in air conditioning use (Viguié et al., 2020; Sharifi, 2021; Viguié et al., 2021). Greenhouse gas emissions from transport may increase due to the temporary relocation of city residents to cooler locations during heatwaves (Juschten et al., 2019), and from increased energy use for snowmaking in European ski resorts (Scott et al., 2019).

#### 13.6.3 Knowledge Gaps

A key knowledge gap is the lack of a quantitative European-wide integrated assessment of future climate-change risks on water and energy, including different socioeconomic futures. Models capable of representing integrated policies for energy and water are lacking (Khan et al., 2016) including quantitative modelling of impacts on energy transmission and coastal energy infrastructure (Cronin et al., 2018). These lacks are especially pertinent when combined with the small number of studies considering SSP population projections and adaptation tipping points. The limited social vulnerability assessments, mapping and validation (Rufat et al., 2019) contribute further to these knowledge gaps.

While compound, concurrent and consecutive climate extremes become more frequent, there is limited knowledge on sectoral risks or on cascading risks for through transport, telecommunications, water, and banking and finance. While heat is well studied, studies on risks for cities and key infrastructures from hailstorms and lightning are missing.

Empirical data on the damage of transport infrastructure (e.g., railways) covering different European countries have not been systematically collected, and indirect economic effects of interruptions of transport networks have not been well studied (Bubeck et al., 2019). These deficits result in uncertainties associated with impacts of climate change on transport flows and indirect impacts (e.g., delays, economic losses).

There is limited knowledge on interactions created by synchronous adaptation in ski tourism supply and demand, and models do not yet include individual snowmaking capacity and a higher time resolution (Steiger et al., 2019). Furthermore, there is no European-wide assessment of coastal flooding risks on tourism.

Many studies lack consideration of market characteristics (e.g., competitors) in their risk assessment, which would be improved by location- and sectorspecific knowledge on climate risks for firm assets, operations, business, industry, finance and insurance needed to inform adaptation actions (de Bruin et al., 2020; Feridun and Güngör, 2020; Monasterolo, 2020).

# 13.7 Health, Well-Being and the Changing Structure of Communities

## 13.7.1 Observed Impacts and Projected Risks

#### 13.7.1.1 Mortality Due to Heat and Other Extreme Events

Attribution studies show that human-induced climate change is increasing the frequency and intensity of heatwaves and has already impacted human health in Europe (Section 13.10.1; Vicedo-Cabrera et al., 2021); for example, the 2010 heatwave in EEU resulted in 55,000 heat-related deaths (Barriopedro et al., 2011; Russo et al., 2015); also, the 2018 heatwave in NEU (Ebi et al., 2021) and the 2019 heatwave in WCE and NEU both had significant health impacts (Cross-Chapter Box DISASTER in Chapter 4; Vautard et al., 2020; Watts et al., 2021). Elderly, children, (pregnant) women, socially isolated people and those with low physical fitness are particularly exposed and vulnerable to heat-related risks, as are those people suffering from pre-existing medical conditions, including cardiovascular disease, kidney disorders, diabetes and respiratory diseases (de'Donato et al., 2015; Sheridan and Allen, 2018; Szopa et al., 2021). An ageing population in Europe is increasing the pool of vulnerable individuals, resulting in higher risk of heat-related mortality (Montero et al., 2012; Carmona et al., 2016b; WHO, 2018b; Watts et al., 2021).

A GWL of 1.5°C could result in 30,000 annual deaths due to extreme heat, with up to threefold the number under 3°C GWL (high confidence) (Roldán et al., 2015; Forzieri et al., 2017; Kendrovski et al., 2017; Naumann et al., 2020). The risk of heat stress, including mortality and discomfort, is dependent on socioeconomic development (Figure 13.22; Rohat et al., 2019; Ebi et al., 2021). Heat stress risks will be lower under SSP1 than the SSP3 or SSP4 scenarios (high confidence) (Hunt et al., 2017; Rohat et al., 2019; Wang et al., 2020; Ebi et al., 2021). The incidence of heat-related mortality and morbidity will be highest in SEU, where their magnitude is also expected to increase more rapidly (Forzieri et al., 2017; Gasparrini et al., 2017; Guo et al., 2018; Díaz et al., 2019; Vicedo-Cabrera et al., 2021). WCE, NEU and SEU will experience accelerating negative consequences beyond 1.5°C GWL, particularly under SSP3 and SSP4 due to higher vulnerability compared with SSP1 (Figure 13.22; Rohat et al., 2019). The number of heat-related respiratory hospital admissions is projected to increase from 11,000 (1981-2010) to 26,000 annually (2021-2050), particularly in SEU mainly due to a relative increase in the number of extremely hot days (Åström et al., 2013). Cold spells are projected to decrease across Europe, particularly in Southern Europe, but do not compensate for the additional heat-related deaths projected (Lhotka and Kysely, 2015; Carmona et al., 2016a; Martinez et al., 2018).

Among Europeans, 74% live in urban areas (Section 13.6), where the effect of heatwaves on human health is exacerbated by microclimates due to buildings and infrastructure, UHI effects and air pollution (WHO, 2018a; Smid et al., 2019). In large European cities, stabilising climate warming at 1.5°C GWL would decrease premature deaths by 15–22% in summer compared with stabilisation at 2°C GWL (*high confidence*) (Mitchell et al., 2018).

Although there is very high confidence that risk consequences will inevitably be more pervasive and widespread in a warmer Europe, evidence of higher heat tolerance is also emerging across most European regions (Todd and Valleron, 2015; Åström et al., 2016; Follos et al., 2020). Future projections of mortality rates in Europe under the assumption of complete acclimatisation suggest constant or even decreasing rates of mortality in spite of global warming (Åström et al., 2017; Guo et al., 2018; Díaz et al., 2019); however, there are large uncertainties in the ability to adapt to future heat extremes which might fall outside of historical ranges (Vanos et al., 2020).

Other extreme events already result in major health risks across Europe. Between 2000 and 2014, for example, floods in Russia killed approximately 420 people, mainly older women (Belyakova et al., 2018). Fatalities associated with coastal and riverine flooding (Section 13.2.2), wildfires (Section 13.3.4) and windstorms could rise substantially by 2100 (Forzieri et al., 2017; Feyen et al., 2020). Lifetime exposure to extreme weather events for children born in 2020 will be about 50% greater at 3.5°C compared with 1.5°C GWL (Thiery et al., 2021).

#### 13.7.1.2 Air Quality

Air pollution is already one of the biggest public health concerns in Europe: in 2016, roughly 412,000 people died prematurely due to long-term exposure to ambient PM2.5, 71,000 due to NO<sub>2</sub> and more than 15,000 premature mortalities occurred due to nearsurface ozone (EEA, 2019b; Lelieveld et al., 2019). The impacts of air pollution are determined by air-guality policies, changes to temperature, humidity and precipitation (Szopa et al., 2021). Climate change could increase air pollution health effects, with the size of the effect differing across European regions and pollutants (medium confidence) (Jacob and Winner, 2009; Orru et al., 2017; Tarin-Carrasco et al., 2021). Increases in temperature and changes in precipitation will impact future air quality due to increased risk of wildfires and related air pollution episodes. Data on the health impacts of wildfires in Europe is currently limited (Section 13.3.1.4), but examples, such as the 2017 fires, suggest that more than 100 people died prematurely in Portugal alone as a result of poor air quality (Oliveira et al., 2020).

At 2.5°C GWL, mortalities due to exposure to PM2.5 are projected to increase by up to 73% in Europe (medium confidence) (Silva et al., 2017; Lelieveld et al., 2019; Tarin-Carrasco et al., 2021). At 2°C GWL, annual premature mortalities due to exposure to near-surface ozone are projected to increase up to 11% in WCE and SEU and to decrease up to 9% in NEU (under RCP4.5) (medium confidence) (Orru et al., 2019). A projected increase in wildfires and reduced air quality is expected to increase respiratory morbidity and mortality, especially in SEU (Slezakova et al., 2013; de Rigo et al., 2017). Constant or lower emissions, combined with stricter regulations and new policy initiatives, might improve air quality in the coming decades (medium agreement, low evidence). The ageing population in Europe will augment the air-quality mortality burden 3-13% by 2050 (Geels et al., 2015; Orru et al., 2019). Besides ambient air guality, projected increases in flood risk and heavy rainfall could decrease indoor air quality (Section 13.6.1.5.2) due to dampness and mould, leading to increased negative health impacts, including allergies, asthma and rhinitis (EASAC, 2019; EEA, 2019b).

**Risk deciles** 

# Projected heat stress risks for people in Europe (2040–2060)

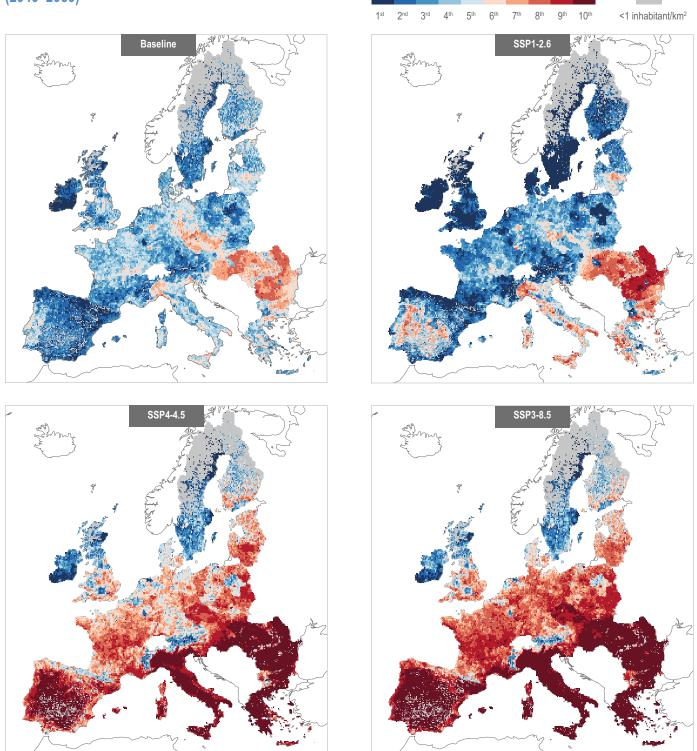


Figure 13.22 | Scenario matrix for multi-model median heat stress risks for the baseline 1986–2005, and different SSP–RCP combinations for the period 2040–2060. The SSPs are extended for Europe (EU28+). Heat stress risk is calculated by geometrical aggregation of the hazard (heatwave days), population vulnerability and exposure. Risk values are normalised using a z-score rescaling with a factor-10 shift. Details of the methodology are provided by Rohat et al. (2019).

Climate sensitive		Impact/Risk			Overall risk for		n of change of suitability by	
infectious disease	Hazard	Vulnerability	Exposure	European society	Europ Europe SEU	ean regions WCE EEU	NEU	
Tick-borne diseases tick-borne, encephalitis, and borreliosis	: Pathogens, ticks, hosts, climatic suitability	Recreation, low socio-economic status, disadvantaged groups, access to health care, forest gatherers	geograpny, nabitat	Observed Proj. +1.5°C Proj. +3.0°C	High High Medium			
West Nile fever	Pathogen, vector, bird hosts, vectorial capacity, precipitation	Age, housing (A/C), poverty, lack of window/door screens, access to health care, uninformed, vector control, lack of efficatious vaccine or medication	geography, iand use,	Observed Proj. +1.5°C Proj. +3.0°C	Medium			/
Dengue, Chikungua, Zika	Pathogen, vector, vectorial capacity, precipitation, population mobility	Age, housing (A/C), poverty, lack of window/door screens, access to health care, uninformed, vector control, lack of efficatious vaccine or medication	ianu use, urbanization,	Observed Proj. +1.5°C Proj. +3.0°C	Medium			ł
Malaria	Pathogen, vector, vectorial capacity, precipitation, population mobility	Age, housing (A/C), poverty, lack of bed nets and screens, access to health care, uninformed, vector control, insecticide/ drug resistance, lack of efficatious vaccine	land use, standing water	Observed Proj. +1.5°C Proj. +3.0°C				
Vibrio	Pathogen, Sea Surface Temperature, Sea Surface Salinity	Age, access to care, pre-existing medical conditions, open wounds, immunocompromized	recreational water use,	Observed Proj. +1.5°C Proj. +3.0°C	Medium*			*
Direction of change	Increase De	ecrease 🔷 Both 🗌 no observation	n / = no evidence	j	e case Baltic region	• Eastern E	Europe (NEU) urope (EEU) and Central Europ	pe (WCE)
Confidence leve Observations	el: • •	Confidence leve     Projections	I: Cow Medium Hig	h		Southern	Europe (SEU)	
Overall risk for	European society:	Low = Low weighted risk for society	Medium = Medium weighted	d risk for soci	ety High	= High weigthe	ed risk for societ	У

Figure 13.23 | Assessment of climate-sensitive infectious diseases. The assessment considers the main drivers of hazard (climate-impact drivers, pathogens and vectors), vulnerability (lack of safeguards and a predisposition to these hazards) and exposure (humans to be affected by these pathogens and vectors), the direction of change in climatic suitability (i.e., temperature, precipitation, relative humidity, extreme weather events) of observed changes and a 1.5°C and 3°C GWL, and the overall infectious disease risks across Europe (Chapters 7.3, 7.4; Lindgren et al., 2012; Semenza and Paz, 2021). The assessment does not consider incidence of disease infections through autochthonous transmission (Table SM13.18).

## 13.7.1.3 Climate-Sensitive Infectious Diseases

Figure 13.23 summarises the observed and projected changes in climatic suitability and assesses the risk for selected climate-sensitive infectious diseases in Europe.

Among the tick-borne diseases, Lyme disease is the most prevalent disease in Europe. There has been a temperature-dependent range expansion of ticks that is projected to expand further north in Sweden, Norway and the Russian Arctic (Jaenson et al., 2012; Jore et al., 2014; Tokarevich et al., 2017; Waits et al., 2018), and to higher elevations in Austria and the Czech Republic (*medium confidence*) (Daniel et al., 2003; Heinz et al., 2015). A potential habitat expansion of these ticks of 3.8% across Europe, relative to 1990–2010, is projected for 2°C GWL (Porretta et al., 2013; Boeckmann and Joyner, 2014). In contrast, there are projected habitat contractions for these ticks in SEU due to unfavourable climatic conditions (Semenza and Suk, 2018).

The Asian tiger mosquito (Aedes albopictus) is present in many European countries and can transmit dengue, chikungunya and zika (Liu-Helmersson et al., 2016; Tjaden et al., 2017; Messina et al., 2019). There is a moderate climatic suitability projected for chikungunya transmission, notably across France, Spain and Germany, but also contractions particularly in Italy. Europe experienced an exceptionally early and intense transmission season of the West Nile virus in 2018, with elevated spring temperature abnormalities (Haussig et al., 2018; Marini et al., 2020). Projections for Europe show the West Nile virus risk to expand: by 2025, the risk is projected to increase in SEU and southern and eastern parts of WCE (medium confidence) (Semenza et al., 2016). Although climatic suitability for malaria transmission in Europe is increasing and will lead to a northward spread of the occurrences of Anopheles vectors, the risk from malaria to human health in Europe remains low due to economic and social development as well as access to health care (medium confidence) (Sudre et al., 2013; Hertig, 2019).

Water-borne diseases are also associated with changes in climate such as heavy precipitation events (Semenza, 2020). Warming has been linked with elevated incidence of campylobacteriosis outbreaks in various European countries (Yun et al., 2016; Lake et al., 2019). Marine bacteria, such as *Vibrio*, thrive under elevated sea surface temperature and low salinity such as that of the Baltic Sea. Under further warming, the number of months with risk of *Vibrio* transmission increases and the seasonal transmission window expands, thereby increasing the risk to human health in the future (*high confidence*) (Baker-Austin et al., 2017; Semenza et al., 2017).

#### 13.7.1.4. Allergies and Pollen

The main drivers of allergies are predominantly non-climatic (e.g., increased urbanisation, adoption of westernised lifestyles, social and genetic factors), but climate change strongly contributes to the spread of some allergenic plants, thus exacerbating existing allergies and causing new ones in people across Europe (*high confidence*) (D'Amato et al., 2016; EASAC, 2019). The prevalence of hay fever (allergic rhinitis), for example, is between 4 and 30% among European adults (Pawankar et al., 2013). The invasive common ragweed (*Ambrosia asteraceae*) is a key species already causing major allergy in late summers (including hay fever and asthma), particularly in Hungary, Romania and parts of Russia (Ambelas Skjøth et al., 2019). Across Europe, sensitisation to ragweed is expected to increase from 33 million people in 1986–2005 to 77 million people at 2°C GWL (Lake et al., 2017).

Warming will result in an earlier start of the pollen season and extending it, but this differs across regions, species, traits and flowering periods (Ziello et al., 2012; Bock et al., 2014; EASAC, 2019; Revich et al., 2019). For instance, in different parts of WCE and NEU, the start of birch-season flowering has been shifted and extended up to 2 weeks earlier during recent decades (Biedermann et al., 2019). Airborne pollen concentrations are projected to increase across Europe (Ziello et al., 2012). In south-eastern Europe, where pollen already has a substantive impact, the pollen count could increase more than 3 to 3.5 times at 2.5°C GWL and can become a more widespread health problem across Europe, particularly where it is currently uncommon (*medium agreement, low evidence*) (Lake et al., 2017).

#### 13.7.1.5. Labour Productivity and Occupational Health

Extreme heat and cold waves have been linked to an increased risk of occupational injuries (Martinez-Solanas et al., 2018) and changes in labour productivity (Orlov et al., 2019; García-León et al., 2021), while evidence on the consequences of other extreme events is lacking. The sectors with a high percentage of high-intensity outdoor work in Europe, mainly agriculture and construction, have the highest risk of increased injury and labour productivity losses, but also manufacturing and service sectors can be affected when air conditioning is not available (Section 13.6.1.3; Gosling et al., 2018; Szewczyk et al., 2018; Dellink et al., 2019; Orlov et al., 2019). The heatwaves of August 2003, July 2010 and July 2015 were concentrated in SEU and led to reductions in monthly worker productivity of on average 3–3.5% in SEU, ranging up to 8–9% in Cyprus (2003, 2010) and Italy (2015) (Orlov et al., 2019); in contrast, the heatwave of 2018 centred on NEU but also led to pronounced productivity reductions in WCE and SEU

(García-León et al., 2021). Each of these major European heatwaves led to considerable economic losses in agriculture and construction (*high confidence*) and reduced GDP in Europe (except EEU) by 0.3–0.5% (García-León et al., 2021). At 2.5°C GWL and beyond, GDP losses are projected to increase fivefold compared with 1981–2010, ranging from 2–3.5% in SEU to 0.5–1.5% in WCE, and below 0.5% in NEU and EEU (Section 13.10.3; Roson and Sartori, 2016; Takakura et al., 2021). Szewczyk et al., 2018; Dellink et al., 2019; García-León et al., 2021).

#### 13.7.1.6. Food Quality and Nutrition

There is growing evidence that climate change will negatively affect food quality (diversity of food, nutrient density and food safety) and food access, although the risks for European citizens are significantly lower compared with other regions (Fanzo et al., 2018; IFPRI, 2018). Projected changes in crop and livestock production (Section 13.5.1), particularly reduced access to fruits and vegetables and foods with lower nutritional quality, will impact already vulnerable groups (Swinburn et al., 2019). The effects of climate change on food quality and access varies by income, livelihood and nutrient requirements, with low-income and more vulnerable groups in Europe most affected (IFPRI, 2018). Spikes in food prices due to changing growing conditions in Europe (Section 13.5.1), increased competition for land (e.g., landbased climate-change mitigation) and feedbacks from international markets are expected to decrease access to affordable and nutritious food (Section 13.9.1; EASAC, 2019; Loopstra, 2020). Reduced access to healthy and varied food could contribute to being overweight or obese, which is a growing health concern across Europe (Springmann et al., 2016). Increased rates of obesity and diabetes further exacerbate risks from heat-related events (EASAC, 2019).

#### 13.7.1.7. Mental Health and Well-Being

Extreme weather events can trigger post-traumatic stress disorder (PTSD), anxiety and depression; this is well-documented for flooding in Europe (*high confidence*) but less for other extreme weather events. For example, in the UK, flooded residents suffered stress and identity loss from the flood event itself, but also from subsequent disputes with insurance and construction companies (Carroll et al., 2009; Greene et al., 2015). Residents displaced from their homes for at least 1 year due to 2013–2014 floods in England were significantly more *likely* to experience PTSD, depression and anxiety, with stronger effects in the absence of advance warning (Munro et al., 2017; Waite et al., 2017). There is emerging evidence across Europe that young people may be experiencing anxiety about climate change, although it is unclear how widespread or severe this is (Hickman, 2019). In northern Italy, the number of daily emergency psychiatric visits and mean daily air temperature has been linked (Cervellin et al., 2014).

#### 13.7.2 Solution Space and Adaptation Options

Adaptation to health impacts has generally received less attention compared with other climate impacts across Europe (EASAC, 2019). Progress on health adaptation can be observed. Between 2012 and 2017, at least 20 European countries instituted new governance mechanisms, such as interdepartmental coordinating bodies for health

adaptation and adopted health adaptation plans (Kendrovski and Schmoll, 2019). Progress on city-level health adaptation is generally limited (Araos et al., 2015), with most activities occurring in SEU (*high agreement, medium evidence*) (Paz et al., 2016).

Figure 13.24 presents the assessment of the feasibility and effectiveness of key heat-related health adaptation actions. It shows that substantial social-cultural and institutional barriers complicate widespread implementation of measures; studies on the implementation of new blue-green spaces in existing urban structures in, for example, Sweden (Wihlborg et al., 2019), the UK (Carter et al., 2018) and the Netherlands (Aalbers et al., 2019), point to important feasibility challenges (e.g., access to financial resources, societal opposition, competition for space) (high *confidence*). Lower perception of health risks has been observed among vulnerable groups which, in conjunction with perceived high costs of protective measures, act as barriers to implementing health adaptation plans (van Loenhout et al., 2016; Macintyre et al., 2018; Martinez et al., 2019). Key barriers to mental health adaptation actions include lack of funding, coordination, monitoring and training (e.g., psychological first aid) (Hayes and Poland, 2018). Existing health measures, such as monitoring and early warning systems, play an important role in detecting and communicating emerging climate risks and weather extremes (high confidence) (Confalonieri et al., 2015; Casanueva et al., 2019; Linares et al., 2020). Stricter enforcement of existing health regulations and policies can have a positive effect in reducing risks (Berry et al., 2018).

The effectiveness of most options in reducing climate-induced health risks is determined by many co-founding factors, including the extent of the risk, existing sociopolitical structure and culture, and other adaptation options in place (*high agreement, medium evidence*). Successful examples include the implementation of heatwave plans (Schifano et al., 2012; van Loenhout and Guha-Sapir, 2016; de'Donato et al., 2018), improvements in health services and infrastructure of homes (Section 13.10.2.1; Vandentorren et al., 2006). A study of nine European cities, for example, showed lower numbers of heat-related deaths in SEU and attributed this to the implementation of

heat prevention plans, a greater level of individual and household adaptation, and growing awareness about exposure to heat (de'Donato et al., 2015). Long-term national prevention programmes in NEU have been shown to reduce temperature-related suicide (Helama et al., 2013). The physical fitness of individuals may increase resilience to extreme heat (Schuster et al., 2017). Combining multiple types of adaptation options into a consistent policy portfolio may have an amplifying effect in reducing risks, particularly at higher GWL (*medium confidence*) (Chapter 7; Lesnikowski et al., 2019).

Health adaptation actions have demonstrable synergies and tradeoffs (Cross-Chapter Box HEALTH in Chapter 7). For example, increasing green-blue spaces in Europe's densely populated areas can be effective in improving microclimates, reducing the impact of heatwaves, improving air guality and improving mental health by increasing access to fresh air and green (restorative) environments (Gascon et al., 2015; Kondo et al., 2018; Kumar et al., 2019). Health adaptations can also have negative trade-offs, be inconsistent with mitigation ambitions and could lead to maladaptation. Green-blue spaces, for example, may create new nesting grounds for carriers of vector-borne diseases, increase pollen and allergies (Kabisch et al., 2016), enlarge freshwater use for irrigation (Reves-Paecke et al., 2019) and could raise climate equity and justice issues such as green gentrification (Yazar et al., 2019). Similarly, air conditioning and cooling devices are considered highly effective but have low economic and social feasibility as well as negative tradeoffs due to increasing energy consumption, raising energy costs which is particularly challenging for the poor (Section 13.8.1.1), enhancing the UHI effect and increasing noise pollution (Fernandez Milan and Creutzig, 2015; Hunt et al., 2017; Macintyre et al., 2018).

The solution space for implementing health adaptation options is slowly expanding in Europe. Health adaptation can build on, and integrate into, established health system infrastructures, but these differ significantly across Europe, as do existing capacities to deal with climate-related extreme events (Austin et al., 2016; Austin et al., 2018; Orru et al., 2018; Watts et al., 2018; Austin et al., 2019; Martinez et al., 2019). Despite some

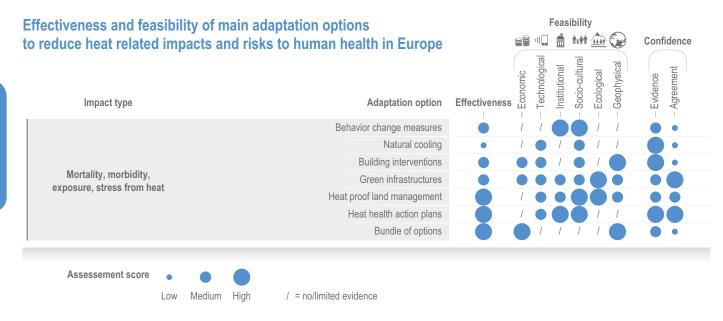


Figure 13.24 | Effectiveness and feasibility of the main adaptation options to reduce heat-related impacts and health risks in Europe (Section SM13.9, Table SM 13.19)

progress, limited mainstreaming of climate change has been observed, particularly due to low societal pressure to change, confidence in existing health systems and lack of awareness of links between human health and climate change (medium confidence) (Austin et al., 2016; WHO, 2018b; Watts et al., 2021). Coordination of health adaptation actions across scales and between public sectors is needed to ensure timely and effective responses for a diversity of health impacts (high confidence) (Austin et al., 2018; Ebi et al., 2018). Key enabling conditions to extend the solution space include increasing the role for national and regional governments in facilitating knowledge sharing across scales, allocating dedicated financial resources, and creating dedicated knowledge and policy programmes on climate and health (Wolf et al., 2014; Akin et al., 2015; Curtis et al., 2017). Investing in public healthcare systems more broadly increases their capacity to respond to climate-related extreme events and will ensure wider societal benefits as the COVID-19 pandemic has demonstrated (Cross-Chapter Box COVID in Chapter 7).

Despite a range of options available, there are limits to how much adaptation can take place, and residual risks remain. These risks are predominantly discussed in the context of excess mortality and morbidity due to heat extremes (Hanna and Tait, 2015; Martinez et al., 2019). Future heatwaves are expected to stretch existing adaptation interventions well beyond levels observed in response to the observed events of 2003 and 2010 (Section 13.10.2.1; Hanna and Tait, 2015).

#### 13.7.3 Knowledge Gaps

Literature on the link between public health, climate impacts, vulnerability and adaptation is skewed across Europe, with most studies focusing on region-specific impacts (e.g., flood injuries in WCE, heatwaves in SEU). In general, attributing health impacts to climate change remains challenging, particularly for mental health and well-being, (mal)nutrition and food quality and climate-sensitive infectious diseases, where other socioeconomic determinants play an important role. The connection between climate change and health risks under different socioeconomic development pathways is hardly studied comprehensively for Europe, with some exceptions for extreme events; however, these interactions seem to play an important role in better understanding projected risks and inform choices on adaptation planning.

Some climate-related health issues are emerging, but evidence is too limited for a robust assessment, for example, the links between climate change and violence in Europe (Fountoulakis et al., 2016; Mares and Moffett, 2016; Sanz-Barbero et al., 2018; Koubi, 2019).

The solution space for public health adaptation in Europe, and the effectiveness of levers for interventions, are hardly assessed. Although health adaptations are documented, these are particularly around mortality and injuries due to extreme events, predominantly floods (Section 13.2.1) and heatwaves (Section 13.7.1.1). There are very few studies assessing the barriers and enablers of health adaptations, nor systematic assessment of the effectiveness of (the portfolio of) options. Limited insights into what works, and where, hamper upscaling these insights across Europe and constrains the ability to evaluate whether investments in health adaptation have actually reduced risks.

# 13.8 Vulnerable Livelihoods and Social Inequality

This section addresses the social consequences of climate change for Europe by looking into the consequences for poor households and minority groups, migration and displacement of people, livelihoods particularly vulnerable to climate change (indigenous and traditional communities) and cultural heritage.

#### 13.8.1 Observed Impacts and Projected Risks

#### 13.8.1.1 Poverty and Social Inequality

While climate change is not the main driver of social inequality in Europe, poor households and marginalised groups are affected more strongly by flooding, heat and drought, as well as health risks due to spreading diseases, than other social groups (*medium confidence*).

Urban poor and ethnic minorities often settle in more vulnerable settlement zones, and are therefore impacted more by flooding (*medium confidence*) (Medd et al., 2015; Župarić-Iljić, 2017; Efendić, 2018; Fielding, 2018; Winsemius et al., 2018; Puđak, 2019; Inuit Circumpolar Council, 2020). Yet, in some Western European residential waterside developments this pattern is reversed by flooding impacting high-income residents more strongly (Walker and Burningham, 2011).

The health of the poor is disproportionately affected, for example, during heatwaves in the Mediterranean (Jouzel and Michelot, 2016). Women, those with disabilities and the elderly are disproportionately affected by heat (Section 13.7.1). Floods in the Western Balkans in 2014 resulted in heavy metal pollution of water and land threatening the health condition of the poorer rural population (Filijović and Đorđević, 2014). Access to water and sanitation is less available to poorer households and marginalised groups in Europe (Ezbakhe et al., 2019; Anthonj et al., 2020); this effect could be intensified by increasing water scarcity in certain parts of Europe under future climate change (Section 13.10.3).

Food self-provisioning is a widespread practice in many parts of Europe (Aleynikov et al., 2014; Corcoran, 2014; Church et al., 2015; Mustonen and Huusari, 2020), reaching over half of German rural areas (Vávra et al., 2018). While it strengthens resilience for disadvantaged households (Church et al., 2015; Boost and Meier, 2017; Promberger, 2017; Vávra et al., 2018; Ančić et al., 2019; Pungas, 2019) and renews their local knowledge, it can become a risk in regions with projected crop yield reductions (*high confidence*) (Hallegatte et al., 2016; Quiroga and Suárez, 2016; Myers et al., 2017b; Inuit Circumpolar Council, 2020), and after extreme weather events (Filijović and Đorđević, 2014).

Energy-poor households often live in thermally inefficient homes and cannot afford air conditioning to adapt to overheating in summer (Sanchez-Guevara et al., 2019; Thomson et al., 2019). While energy poverty is much more prevalent in SEU and EEU (Bouzarovski and Petrova, 2015; Pye et al., 2015; Atsalis et al., 2016; Monge-Barrio and Sánchez-Ostiz Gutiérrez, 2018), climate change will also exacerbate energy poverty in European regions where heating thus far has been the major share of energy costs (*medium confidence*) (Sanchez-Guevara et al., 2019; Randazzo et al., 2020).

Europe

†††	Human life		Communal and production sites and intrinsic value		
	Sense of place		Agency and identity		
氲	Cultural artefacts		Psychological and emotional distressTeiltabellen zusammengezogen. Bitte prüfen.		
R.	Biodiversity and ecosystems				
Climate hazard		Change in exposure and vulnerability	Observed impact and/or projected risk		
Loss of livelihood, culture, hea	Ith and well-being of the Sámi a	nd the Nenets			
Decrease and alterations in sn winter weather, especially in tl events; increased precipitation tundra; unstable loss/flux of m	he form of rain-on-snow and thawing permafrost, in	Land-use change (e.g., expansion of renewable energy) resulting in pasture loss and disconnection of ecosystems	Loss of livelihood (e.g., reindeer herding), food security (for cold-dependent species), culture, health (impact on safety; psychological impacts from stress to reindeer and indigenous way of life), and cultural and linguistic well-being; release of anthrax from permafrost soils in the Nenets area		
Loss of key species in high-Arc	tic freshwater habitats, prolifera	tion of introduced species and disruption of local food systems in Greenla	and, Finland, Sweden, northwest Russia and Scotland		
Warmer water temperatures ir habitats (Section 13.3.1) incre- oligotrophic systems and even in water; warming temperatur and cryosphere lead to access	ase productivity in tually lead to loss of oxygen es and changes to ice cover	Introduced Pacific pink salmon has expanded in range since the 1970s, affecting endemic species through competition and reducing their abundance. Increased nutrient loading of rivers and rapid expansion of algae increase the risks for cold-dependent fish.	Shifts in freshwater aquatic habitats and loss of endemic cold-dependent fish, such as Arctic char and Arctic salmon, cause disruptions to local food supply, and local extinctions threaten livelihood safety and cultural well-being.		
Warmer winters leading to los	s of income from ice fishing and	cultural heritage in Finland	-		
††† •					
The start of ice cover on lakes, has changed from November t occurs much earlier in the year	o February; ice breakup	The quality of the water in the lakes used for fishing depend on ice cover during most of the year, and the season of open water is now much longer, increasing nutrient flow and loss of water quality in these lakes.	Lack of winter ice combined with delayed freeze-up and earlier ice breakup reduce fish harvest for important species by up to 50% and impacts local safety, ecosystems, oral-history maintenance and the local economy.		
Changes to marine food web r	resulting in loss of Indigenous kn	owledge and food insecurity in Greenland			
tțt 🏛 i	2 🖏 🔒				
Warmer ocean waters are mov atlantification of Greenland w are melting sea ice.		Traditional practices and knowledge based on sea ice uses and hunting are being lost; species are being replaced with southern fish.	Loss of Indigenous knowledge of how to deal with and use sea ice regarding species and navigation is occurring, as is loss of access to seals and walruses, as well as food insecurity.		
Reduced yields on managed al	Ipine grasslands decreasing the s	elf-sufficiency of pastoral livestock farming in the Austrian, French and S			
Increase in heat, precipitation as well as hydrological drough increase in glacier melt, landsl	it; less snow on the ground,	Land-use change resulting in natural reforestation of abandoned pastoral land; shifts in alpine plant communities; more intensive cultivation of grasslands; change in agricultural markets and support policy	Abandonment of summer pastures and farms, with negative consequences for farming income, tourism, and cultural and aesthetic values		

Reduced yields on semi-natural grasslands, compromising livestock feeding in winter and ultimately decreasing viability of pastoralism in the Spanish Pyrenees										
Higher temperatures and more variable precipitation, less snow, change in seasonality and drought	Demographic change, change in policy and market conditions, simplification of pastoral practices and agroecosystems, land abandonment or afforestation of marginal pastoral lands and intensification of more favourable lands in the lowlands, troublesome coexistence with tourism and nature conservation initiatives	Decreasing viability of pastoralism, concentration of pastoral production on most profitable locations for intensive rearing of livestock with abandonment of the rest of the land; pastoral land encroachment both by shrubs and other activities; grassland degradation; biodiversity loss								
Retreating glaciers and changes in the landscape leading to lo	ss of identity, culture and self-reliance in the Italian Alps (Alto Adige)									
Glacier volume loss from increasing temperatures	Glacier volume loss from increasing temperatures Vulnerability mainly driven by reliance on tourism Vulnerability mainly driven by reliance on tourism Loss of sense of community through shared memories, and history; sadness caused by the lo of what feels like 'home'; loss of well-being due uncertainty and fear of the future									
Drought resulting in a reduction of provisioning (water) and re	gulating services (protection against floods) in the Western and Eastern A	Alps, Iberian Mountains and Dinaric Mountains								
~										
Increase in drought, particularly under high-end GWL	Forest management strategies, including that of natural forests, which can enhance or reduce vulnerability	Critical importance of alpine natural forests and meadows for regulating services; negative impacts of climate change found mainly at low elevations and for specific species (e.g., Norway spruce); decrease in soil moisture due to abandonment of pastoralism resulting in reduced water provision for downstream water users								
Increase in sea temperature leading to shifts in distribution of cold-water species, reducing productivity at lower latitudes; artisanal fisheries in southern European coastal areas (Mediterranean) that rely on local, nearshore stocks can have difficulties to adapt										
Increase in sea temperature	Substitution of artisanal fisheries by industrial fisheries; less support by governments; shift in employment (e.g., tourism) which does not match the skill sets, education or desires of small-scale fishers; national quota system leading to prices too high to buy or lease quotas and an immense amount of bureaucracy and regulations	Due to their low investment capacity and boat size, fishers are limited in their movement to other fishing places when local fish stocks decline. Increasing sea temperatures are increasing the threat of invasive species in coastal ecosystems.								

#### 13.8.1.2 Migration and Displacement of People

Most migration and displacement due to climate change is taking place within national borders and single regions (Cross-Chapter Box MIGRATE in Chapter 7). There is *low confidence* in climate change contributing to migration from outside Europe into Europe (Gemenne, 2011; Topilin, 2016; Gemenne and Blocher, 2017; Selby et al., 2017). Some economic models project that asylum applications to the EU might increase by a third at 2.5°C GWL and more than double beyond 4°C GWL by end of the century (Missirian and Schlenker, 2017), but empirical evidence shows that applications might decrease due to growing economic and legal barriers in the capacity of populations to emigrate from Africa or other regions (Kelley et al., 2015; Zickgraf, 2018; Borderon et al., 2019).

Migration of people within Europe is predominantly triggered by economic disparities among European countries (Fischer and Pfaffermayr, 2018). There is *limited evidence* and *low agreement* for climate-driven impacts on these movements (Hoffmann et al., 2020). Small-scale climate-induced displacement within Europe occurs in the aftermath of flood and drought disasters and over short distances (Cattaneo et al., 2019). The unequal distribution of future climate risks (Section 13.1) and adaptive capacity across European regions may increase pressure for internal migration (Williges et al., 2017; Forzieri et al., 2018). For instance, projected SLR (Section 13.2.1; Cross-Chapter Box SLR in Chapter 3) may result in planned relocation of coastal settlements and inland migration in the UK, the Netherlands and the northern Mediterranean (Mulligan et al., 2014; Antonioli et al., 2017). The number of people living in areas at risk in Europe is projected to increase with future SSPs increasing exposure (Merkens et al., 2016; Byers et al., 2018; Harrison et al., 2019).

#### 13.8.1.3 Loss and Damage to Vulnerable Livelihoods in Europe

A number of livelihoods maintaining unique cultures in Europe are particularly vulnerable to climate change (Table 13.2): indigenous communities in the European polar region because of their dependence

# Box 13.2 | Sámi Reindeer Herding in Sweden

Reindeer (*Rangifer tarandus*) are keystone species in northern landscapes (Vors and Boyce, 2009). Reindeer herding is a traditional, seminomadic livelihood of the Sámi. Reindeer migrate between seasonal pastures that cover 55% of Sweden and are simultaneously used for multiple other purposes (Sandström et al., 2016). Reindeer herding is recognised as an indigenous right, protected by the UN Declaration on the Rights of Indigenous Peoples, several UN conventions and through Swedish national legislation.

Temperatures in Arctic and sub-Arctic regions have increased on average by 2°C over the past 30 years (*very high confidence*) (Ranasinghe et al., 2021). Future warming is expected to further increase winter precipitation (*high confidence*) (Ranasinghe et al., 2021) and rain-on-snow events, creating a hard ice crust on the snow after refreezing (Bokhorst et al., 2016; Rasmus et al., 2018).

The documented and projected impacts on reindeer are complex and varied. Warming and CO<sub>2</sub> increase result in higher plant productivity (Section 13.3), changes in plant community composition and higher parasite harassment; unstable ice conditions affect migration; extreme weather conditions during critical winter months, more frequent forest fires and changes in plant community composition reduce pasture quality (*medium confidence*) (see Figure Box 13.2.1; Mallory and Boyce, 2018). High snow depth and rain-on-snow events impede reindeer access to ground lichen in winter and delay spring green-up during the critical calving period; both cause malnutrition and negative impacts on reindeer health, mortality and reproductive success (*medium confidence*) (Hansen et al., 2014; Forbes et al., 2016; Mallory and Boyce, 2018). Lower slaughter weights and increased mortality reduce the income of herders (*high confidence*) (Tyler et al., 2007; Helle and Kojola, 2008).

Reindeer herders already autonomously adapt to changing conditions through flexible use of pastures and supplementary feeding (*high confidence*), reducing and thereby hiding some of the negative impacts of climate change (Uboni et al., 2016). However, adaptive herding practices have themselves added significant burden through increased workload, costs and stress (*high confidence*) (Furberg et al., 2011; Löf, 2013; Rosqvist et al., 2021). Supplementary feeding increases the risk of infectious diseases and implies culturally undesirable herding practices (*low confidence*) (Lawrence and Kløcker Larsen, 2019; Tryland et al., 2019).

Rapid land-use change reduces the ability to adapt (*high confidence*) (Tyler, 2010; Löf, 2013). National and EU policies expand land uses for mining, wind energy and bioeconomy in the area, causing loss, fragmentation and degradation of pastures, and increasing human disturbance to animals (*medium confidence*) (Kivinen et al., 2012; Skarin and Åhman, 2014; Kivinen, 2015; Skarin et al., 2015; Sandström et al., 2016; Beland Lindahl et al., 2017; Österlin and Raitio, 2020). The cumulative impacts of these land uses on pastures are not adequately assessed or recognised in land-use planning (Kløcker Larsen et al., 2017; Kløcker Larsen et al., 2018). Herding communities face strong barriers to protecting their rights and halting further degradation of pastures (*medium confidence*) (Allard, 2018; Kløcker Larsen and Raitio, 2019; Raitio et al., 2020). Attempts by herding communities to stop mining projects have led to conflicts with other actors, including racist hate incidences (Persson et al., 2017; Beland Lindahl et al., 2018). Combined with land-use conflicts, climate impacts cause reduced psycho-social health and increase suicidal thoughts among herders (*low confidence*) (Kaiser et al., 2010; Furberg et al., 2011).

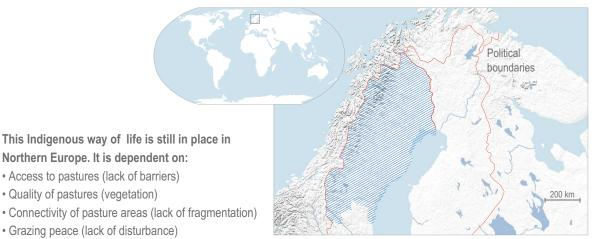
Reindeer herding is significantly affected by climate change directly and indirectly (Figure Box 13.2.1) (Pape and Löffler, 2012; Andersson et al., 2015). The cumulative effects of land-use and climate change have already increased vulnerability and reduced the adaptive capacity of reindeer herding to the extent that its long-term sustainability is threatened (*medium confidence*) (Löf, 2013; Horstkotte et al., 2014; Kløcker Larsen et al., 2017).

Maintaining and improving the solution space to adapt reindeer herding is crucial for reducing existing impacts and projected risks of climate and land-use change (Andersson et al., 2015; Turunen et al., 2016; AMAP, 2017; Hausner et al., 2020). Lack of control over land use is the biggest and most urgent threat to the adaptive capacity of reindeer herding and the right of Sámi to their culture (*high confidence*) (Pape and Löffler, 2012; Andersson et al., 2015; Kløcker Larsen and Raitio, 2019).

## Box 13.2 (continued)

# Climate change-related impacts affecting nomadic reindeer herding

(a) Boundaries of the reindeer herding areas in Sweden



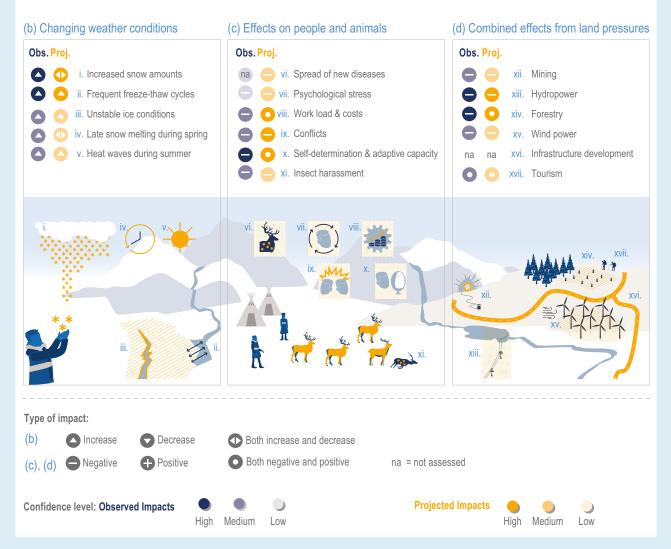


Figure Box 13.2.1 | Cumulative impacts of climate and land-use change on reindeer herding as a traditional, semi-nomadic Sámi livelihood (Table SM13.21)

on cryosphere ecosystems (*high confidence*) (Cross-Chapter Paper 6; Hayashi, 2017; Huntington et al., 2017; Hock et al., 2019; Meredith et al., 2019; Inuit Circumpolar Council, 2020; Douville et al., 2021; Fox-Kemper et al., 2021) and communities dependent on small-scale fisheries, traditional farming and unique cultural landscapes (*medium confidence*) (Kovats et al., 2014; Ruiz-Díaz et al., 2020).

For Sámi reindeer, herding impacts cascade due to a lack of access to key ecosystems, lakes and rivers, thereby threatening traditional livelihoods, food security, cultural heritage (e.g., burial grounds, seasonal dwellings and routes), mental health (see Box 13.2; Figure 13.13; Feodoroff, 2021) and growing costs, for example, as a result of the need for artificial feeding of reindeer.

#### 13.8.1.4 Cultural and Natural Heritage

Climate change poses a serious threat to the preservation of cultural heritage in Europe, both tangible and intangible (*high confidence*) (Haugen and Mattsson, 2011; Daire et al., 2012; Dupont and Van Eetvelde, 2013; Macalister, 2015; Phillips, 2015; Fatorić and Seekamp, 2017; Graham et al., 2017; Carroll and Aarrevaara, 2018; Sesana et al., 2018; Iosub et al., 2019; Daly et al., 2020). At higher GWL, building exteriors and valuable indoor collections become at risk (Leissner et al., 2015). Coastal heritage, such as along the North Sea and Mediterranean, are under water-related threats (see Box 13.1; Cross-Chapter Paper 4; Reimann et al., 2018b; Walsh, 2018; Harkin et al., 2020).

Disappearing cultural heritage can reduce incomes due to loss of tourism (Hall et al., 2016), as exemplified by glacier retreat, for example, in the Swiss Alps and Greenland (CCP5.3.2.4; Bjorst and Ren, 2015; Bosson et al., 2019). Glacier retreat can create a sense of discomfort, loss of sense of place, displacement and anxiety in people (Section 13.7; Albrecht et al., 2007; Brugger et al., 2013; Allison, 2015; Jurt et al., 2015). Intangible cultural heritage, such as place names, and lost traditional practices can also be affected (Mustonen, 2018; Dastgerdi et al., 2019).

#### 13.8.2 Solution Space and Adaptation Options

As climate change is interacting with many other drivers of poverty, improving the social position of the currently poor may increase their climate resilience (*low confidence*) (Hallegatte and Rozenberg, 2017; Fronzek et al., 2019). Some adaptation actions have the potential to alleviate poverty (Section 13.11.3), but adaptation can also increase social inequalities, for instance, when practices of disaster recovery focus on high-visibility areas and not on low-income neighbourhoods or marginalised communities (D'Alisa and Kallis, 2016). Risk communication and management reliant on new information technologies can exclude the elderly and populations with lower educational attainment (Kešetović et al., 2017).

Unlike migration within the EU, migration from outside Europe to Europe is heavily constrained by restrictive migration and asylum policies (Fielding, 2011; Mulligan et al., 2014), eventually leaving people to stay in more exposed and risk-prone regions (Benveniste et al., 2020). To reduce vulnerability in these regions, Europe can contribute to adaptation and development in regions outside Europe (Section 13.9.4).

IKLK, embedded, for example, in fishers, farmers and navigators, can be a vehicle for detecting, monitoring and observing impacts (Section 13.11.1.3; Arctic Council, 2013; Brattland and Mustonen, 2018; Madine et al., 2018; Meredith et al., 2019). Regarding risks to northern traditional livelihoods and indigenous communities, small-scale adaptation is taking place, for example, by ecological restoration of habitats (Section 13.3; Mustonen and Kontkanen, 2019); however, limited access to resources outside the jurisdictions of the communities limits the scope of community-based adaptation (Arctic Council, 2013; Mustonen et al., 2018; Meredith et al., 2019).

European cultural heritage in general and world heritage sites specifically lack adaptation strategies to preserve key cultural assets (Haugen and Mattsson, 2011; Howard, 2013; Heathcote et al., 2017; Reimann et al., 2018b; Harkin et al., 2020). Key reasons are the underdeveloped adaptation actions available, resources for implementing them and the absence of overarching policy guidance (Phillips, 2015; Fernandes et al., 2017; Sesana et al., 2018; Daly et al., 2020; Fatorić and Biesbroek, 2020; Sesana et al., 2020).

#### 13.8.3 Knowledge Gaps

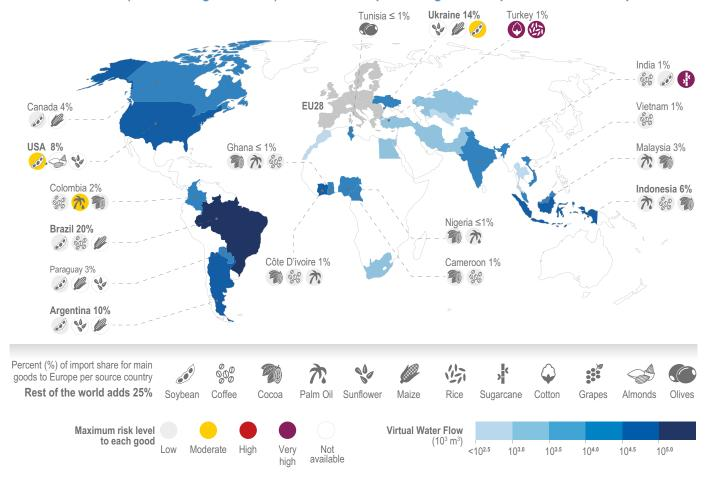
There is limited understanding of how different social groups are affected by the four European key risks under future climate change (Section 13.11.2), and by adaptation to them. Similarly, the interaction of multiple risks across sectors and how this interaction results in displacement, migration or immobility of people both within and from outside Europe is insufficiently understood. For indigenous and traditional livelihoods in Europe, the understanding of how risks will change at different warming levels is very limited, due to complex interactions with socioeconomic and political change. For European cultural heritage, there is also a lack of tailored knowledge and understanding of the impacts and how to translate them into adaptation measures.

# 13.9 Inter-regional Impacts, Risks and Adaptation

This section addresses inter-regional risks between Europe and other parts of the world. Global risk pathways affecting sectors and supply chains relevant for European economies and societies involve (a) ecosystems, (b) people (e.g., through migration), (c) financial flows and (d) trade; and these pathways ultimately impact security, health, well-being and food supply (Cross-Chapter Box INTEREG in Chapter 16; Yokohata et al., 2019).

## 13.9.1 Consequences of Climate-Change-Driven Impacts, Risks and Adaptation Emerging in Other Parts of the World for Europe

Recent literature (Wenz and Levermann, 2016; Hedlund et al., 2018; Benzie et al., 2019) strengthens the confidence in the AR5 statement that 'with increasing globalisation, the impacts of climate change outside the European region are *likely* to have implications for countries



## Virtual water flows (of blue and green water) embodied in imports of agricultural products to the European Union

Figure 13.25 | Trans-European climate risks in trade: virtual water flows embodied in agricultural imports to Europe in 2018 and the vulnerability to climate change of the most important crops in the originating countries (Dolganova et al., 2019; Ercin et al., 2019)

within the region' (Kovats et al., 2014). The exposure of European countries to trans-European climate impact and risk pathways varies depending on their territorial settings, national policies and position in the global supply chain (*high confidence*) (Berry et al., 2015; Hedlund et al., 2018; Benzie et al., 2019). There is *limited evidence* that Europe is more exposed to inter-regional risks than North America, and less than Africa and Asia (Hedlund et al., 2018). The social and governance context in Europe make the region less vulnerable to conflicts driven by climate change than other regions, at least up to 2°C GWL (Buhaug et al., 2014; Mach et al., 2019; Ide et al., 2020).

Climate risks in other parts of the world can be transmitted to European economies via trade networks (Figure 13.25). European agricultural imports exert a high water footprint in originating countries already today (Dolganova et al., 2019; Ercin et al., 2019), and some crop imports, such as tropical fruits, are highly vulnerable to future climate change (Brás et al., 2019). Simultaneous breadbasket failures, and trade restrictions, increase risks to food supply (*medium confidence*) (Fellmann et al., 2014; d'Amour et al., 2016; Gaupp et al., 2017; Gaupp et al., 2020). There is *high confidence* that the European economy could be negatively affected by supply chain disruptions due to flooding destroying facilities, heatwaves and malaria reducing productivity in labour-intensive industries and regions (Section 13.7.1), and SLR affecting ports and cities along coastlines (Section 13.6.1.2; Nicholls and Kebede, 2012; Challinor, 2016; Wenz and Levermann, 2016; Hedlund et al., 2018; Koks, 2018; Szewczyk et al., 2018; Willner et al., 2018; Knittel et al., 2020; Kulmer et al., 2020; Carter et al., 2021).

## 13.9.2 Inter-regional Consequences of Climate Risks and Adaptation Emerging from Europe

New literature since AR5 suggests that climate risks in Europe can propagate worldwide in response to 3°C GWL (*medium confidence*). Key concerns include climate impacts on European agriculture threatening global food security (Section 13.5.1; Berry et al., 2017; van der Velde et al., 2018) and the European demand limiting the adaptation potential for ecosystems in South America, Africa and Asia (IPBES, 2018; Pendrill et al., 2019; Fuchs et al., 2020). Emerging literature suggests that coastal and riverine flood risks in Europe could be amplified through the global financial system and generate a systemic financial crisis (Figure 13.26; Mandel et al., 2021). For 3°C GWL and without adaptation, northern Atlantic flight routes and European ports are projected to be increasingly disrupted by changing winds, waves and SLR (Section 13.6.1.2; Williams and Joshi, 2013;

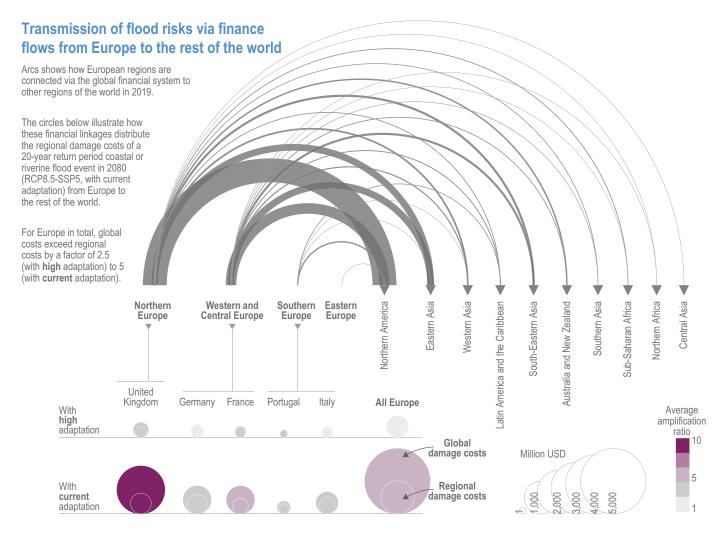


Figure 13.26 | The transmission of coastal and riverine flood risks via finance flows from Europe to the rest of the world. (From Mandel et al., 2021).

Irvine et al., 2016; Williams, 2016; Becker et al., 2018; Camus et al., 2019; Verschuur et al., 2020).

challenges and address the aspiration for social justice, promotion of local solutions and consideration of traditional knowledge (Ferdinand, 2018; Terorotua et al., 2020).

#### 13.9.3 European Territories Outside Europe

European territories outside Europe are critically exposed to climate risks such as increased forest fires (e.g., in Russian Siberia) (Chapter 10; Sitnov et al., 2017), climate-change-induced biodiversity losses and SLR (e.g., in British, Spanish, Portuguese, French and Dutch overseas regions and territories) (Chapters 12, 15; Ferdinand, 2018; Sieber et al., 2018). Climate risks emerging from these territories include smoke and dust from Siberian forest fires (Sitnov et al., 2017) and, depending on European health-risk mitigation measures, dengue and other mosquito-transmitted diseases (Section 13.7; Schaffner and Mathis, 2014). Some MPAs (Section 13.4.3) in European overseas territories are increasingly affected by changes originating in far-field upstream areas. These changes ultimately undermine their ability to curb biodiversity losses and provide ecosystem services (Schaffner and Mathis, 2014; Robinson et al., 2017). Adaptation options and regulations developed within Europe apply in these territories, despite low confidence that they meet local and regional adaptation

# 13.9.4 Solution Space and Adaptation Options

European countries can address inter-regional risks at the place of origin or destination, for example, by (a) developing local adaptation capacity in trading-partner countries and in European territories outside Europe (Petit and Prudent, 2008; Benzie et al., 2019; Adams et al., 2020; Terorotua et al., 2020), (b) providing international adaptation finance (Dzebo and Stripple, 2015; BMUB, 2017), (c) developing insurance mechanisms suitable for adaptation or (d) providing European climate services to support global adaptation (Cross-Chapter Box INTEREG in Chapter 16; Linnerooth-Bayer and Mechler, 2015; Brasseur and Gallardo, 2016; Street, 2016; Cavelier et al., 2017). Along the supply chain, risks can be reduced by trade diversification and alternative sourcing (Benzie and Persson, 2019; Adams et al., 2020). Within Europe, risks can be reduced by integrating inter-regional climate risks into national adaptation strategies and plans, and mainstreaming them into EU policies (e.g., Common Agricultural Policy, trade agreements) (Benzie and Persson, 2019; Benzie et al., 2019; Groundstroem and Juhola, 2019; Adams et al., 2020). There is *high confidence* that the exposure of European countries to inter-regional risks can be reduced by international governance (Cross-Chapter Paper 4; Dzebo and Stripple, 2015; Cramer et al., 2018; Persson and Dzebo, 2019), for example, fulfilling the targets of environmental agreements such as the Convention for Biological Diversity (IPBES, 2018). There is *emerging evidence* that supporting adaptation outside Europe may generate economic co-benefits for Europe (Román et al., 2018).

## 13.10 Detection and Attribution, Key Risks and Adaptation Pathways

## 13.10.1 Detection and Attribution of Impacts

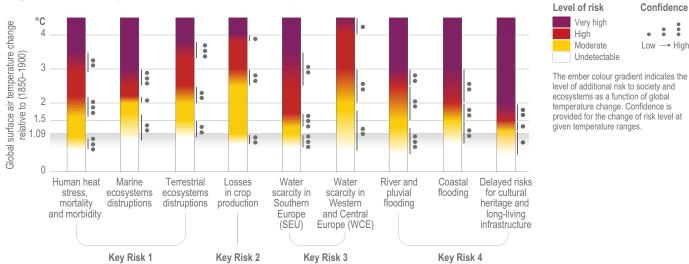
Since AR5, scientific documentation of observed changes attributed to global warming have proliferated (*high confidence*). These include ecosystem changes detected in previous assessments, such as earlier annual greening and onset of faunal reproduction processes, relocation of species towards higher latitudes and altitudes (*high confidence*), and impacts of heat on human health and productivity (*high confidence*), (Figure 13.27; Table SM13.22; Vicedo-Cabrera et al., 2021). Formal attribution of impacts of compound events to anthropogenic climate change is just emerging, for example, in the recent crop failures due to heat and drought (Toreti et al., 2019a). Also, there is *high agreement* and *medium evidence* that particular events attributed to climate

## Detection and attribution of climate-related impacts in Europe during the period 1970–2020

Impact category (number of papers)	SEU	WCE	EEU		Mountai regions	
Crops, change in yield due to temperature related regional changes (19)		•		•	/	Land
Forest, change in net primary production and forest area expansion (22)	- 🗼 -		/			
Tundra vegetation, change in growth and expansion of shrubs (3)	_ /	/	/		/	
Terrestrial species, relocation towards higher latitude and altitude (10)	-					
Aquatic species, relocation to higher latitude and tropicalization (8)		/	/	/	/	
Vector borne diseases, northward expansion (6)			/		/	
Winter tourism, change due to reduced snow cover and natural snow reliability (5)	- /		/	/		
Energy demand, change in cooling demand due to higher temperature (6)	-					
Energy demand, change in heating demand due to higher temperature (3)						
Infrastructure, change in damages from thaw of permafrost, rockslides, flood or heatwave related extreme temperatures (7)	- /	/				
Heatwaves, change in mortality from overheating (4)	-			/	/	
Drought and water scarcity, change in damages (12)		•	•		/	
Wildfire, change in burned area (10)	-	/	/	/	/	
River floods, change in damages (8)	- •	•	•	/		
Coastal floods, change in damages (7)	-		/	•	/	
Economic output, change in GDP due to temperature increase (3)	-		•	•	/	
		-				
	Sub- tropical	Tem- perate	Arctic			
Heatwaves, change in frequency and duration (10)						Ocean
Marine species, relocation towards higher latitudes (8)						
Fisheries, change in frequency of small specimens in catch (6)	_ /		/			
Direction Ancrease Decrease Mixed / = no evidence Confidence		• South	nern Eur	ope (SE	U)	
of change Children beckedse Children and Chi		• West	ern and	Central	Europe (	(WCE)
			ern Euro			
		• North	iern Euro	ope (NE	U)	

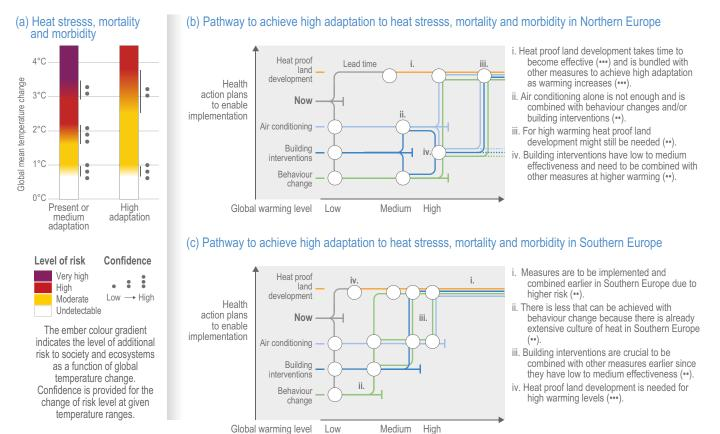
Figure 13.27 | Detected changes and attribution (D&A) of climate-related impacts on land (top) and in the ocean (bottom) are shown. Assessment is based on peer-reviewed literature in this chapter that reported observed evidence with at least 90% significance (usually with 95% significance or more) (Table SM13.22).

# Key risks for Europe under low to medium adaptation



**Figure 13.28** | **Burning ember diagrams for low to medium adaptation.** (More details on each burning ember are provided in Sections 13.10.2.1–13.10.2.4 and SM13.10. Some burning embers are shown again in Figures 13.29–13.34 alongside burning embers with high adaptation.)

# Burning embers and illustrative adaptation pathways for risks to human health from heat, in Europe (Key Risk 1)



#### Figure 13.29 | Burning embers and illustrative adaptation pathways for risks to human health from heat (Key Risk 1)

(a) Burning ember diagrams for the risk to human health from heat are shown. The low to medium adaptation scenario corresponds to present, SSP2 and SSP4 socioeconomic conditions. The high adaptation includes SSP1 and adaptation needed to maintain current risk levels.

(b,c) Illustrative adaptation pathways for NEU (top) and SEU (bottom), and key messages based on the feasibility and effectiveness assessment in Figures 13.20 and 13.24. Grey shading means long lead time and dotted lines signal reduced effectiveness. The circles imply transfer to another measure and the bars imply that the measure has reached a tipping point (Tables SM13.24, SM13.25).

change have induced cascading impacts and other impact interactions (Smale et al., 2019; Vogel et al., 2019). In recent decades (2000–2015), economic losses intensified in SEU (*high confidence*) and were detected for parts of WCE and NEU (*medium confidence*). (The methodology for detection and attribution is presented in Section 16.2.)

### 13.10.2 Key Risks Assessment for Europe

Key risks (KRs) are defined as a subset of climate risks that can potentially become, or are already, severe (Section 16.5). The selection process included a review of KRs already identified in AR5 Chapter 23 (Kovats et al., 2014) and a review of the large body of new evidence on projected risks presented in Sections 13.2-13.9. Key risks are reinforced by evidence from the detection and attribution assessment (Section 13.10.1) and new evidence from WGI AR6 Chapters 11 and 12 on regional climatic impact drivers and extremes (Ranasinghe et al., 2021; Seneviratne et al., 2021). Several expert opinion workshops of lead and contributing authors led to further refinements, adjustment and consensus building around the characteristics of KRs, which ultimately guided the construction of the burning embers (Figures 13.28-13.32; SM13.10). There is high confidence that under low or medium adaptation, high to very high risks are projected at 3°GWL (Figure 13.28; Sections 13.10.2.1-13.10.2.4). Most risks are assessed as moderate up to 1.5°GWL (Figure 13.28).

This section also includes an assessment of the solution space using illustrative adaptation pathways which show alternative sequences of options to reduce risks as climate changes (SM13.10). Low-effectiveness measures are followed by measures of higher effectiveness, while accounting for path dependency of decisions (Toreti et al., 2019b; Haasnoot et al., 2020a). The process to derive the pathways draws on evidence from the feasibility and effectiveness assessments (Sections 13.2, 13.5–13.7).

## 13.10.2.1 KR1: Risks of Human Mortality and Heat Stress, and of Ecosystem Disruptions Due to Heat Extremes and Increases in Average Temperatures

Key risk 1 has cut across humans and ecosystems, and severe consequences are mainly driven by an increasing frequency, intensity and duration of heat extremes and increasing average temperatures (high confidence) (Urban, 2015; Forzieri et al., 2017; Feyen et al., 2020; Naumann et al., 2020; Ranasinghe et al., 2021). The risk of human heat stress and mortality is largely influenced by underlying socioeconomic pathways, with consequences being more severe under SSP3, SSP4 and SSP5 scenarios than SSP1 (very high confidence) (Figure 13.22; Sections 13.6.1.5.2, 13.7.1.1; Hunt et al., 2017; Kendrovski et al., 2017; Rohat et al., 2019; Casanueva et al., 2020). The SSPs impact natural systems as well but are not yet well studied. The impact of warming in marine systems are often synergistic with SLR in coastal systems and ocean acidification driven by the rise in CO<sub>2</sub>, while habitat fragmentation and land use have important synergies in terrestrial systems (high confidence) (Sections 13.3.1.2, 13.4.1.2). More intense heatwaves on land and in the ocean, particularly in Mediterranean Europe (Section 13.4; Cross-Chapter Paper 4; Darmaraki et al., 2019b; Fox-Kemper et al., 2021), are expected to cause mass mortalities of vulnerable species, and species extinction, altering the provision of important ecosystem goods and services (Marbà and Duarte, 2010).

The burning embers on risks for humans (Figure 13.29a) differentiate between present and medium adaptation conditions, drawing on SSP2 and SSP4 (and to a lesser extent SSP3), and high adaptation conditions, drawing on SSP1 and papers using various temperature adjustment methods (Table SM13.25). There is high confidence that the risk is already moderate now because it has been detected and attributed with high confidence (Section 13.10.1). The transition from moderate to high risk for human health is assessed to happen after 1.5°C GWL in a scenario with present to medium adaptation and implies a two- to threefold increase (compared with moderate risk levels) in magnitude of consequences such as mortality, morbidity, heat stress and thermal discomfort (Rohat et al., 2019; Casanueva et al., 2020; Naumann et al., 2020). At this level, the risk will also become more persistent across the continent due to increase in heat events exceeding critical thresholds for health (high confidence on the direction of change and temperature transition, but *medium confidence* on the magnitude) (Ranasinghe et al., 2021).

The burning embers on risk for terrestrial and marine ecosystems, and some of their services, are shown in Figure 13.28 (second and third ember from the left) (Tables SM13.26, SM13.27). The transition to moderate risk is currently happening as warming already results in changes in timing of development, species migration northward and upwards, and desynchronisation of species interactions, especially at the range limits, with cascading and cumulative impacts through ecosystems and food webs (high confidence) (Sections 13.3, 13.4; Figures 13.8, 13.12). While some terrestrial ecosystems are already impacted today, such as Alpine, cryosphere and peatlands, the impacts are not widespread and severe yet across a wide range of terrestrial systems. Around 2°C GWL, losses accelerate in marine ecosystem and appear across systems, including habitat losses especially in coastal wetlands (Roebeling et al., 2013; Clark et al., 2020), biodiversity and biomass losses (Bryndum-Buchholz et al., 2019; Lotze et al., 2019) and ecosystem services such as fishing (high confidence on the direction of change, but medium confidence on the local and regional magnitude) (Raybaud et al., 2017). The transition is happening at slightly higher warming in terrestrial systems due to a higher number of thermal refugia in terrestrial systems causing relocation but not already severe impacts (medium confidence) (Chapter 2).

There is *medium confidence* that high adaptation or conditions posing low challenges for adaptation (e.g., SSP1) in the context of human health can delay the transition from moderate to high risk (Åström et al., 2017; Ebi et al., 2021). The illustrative adaptation pathways in Figure 13.29b,c show the sequencing of options to a high adaptation future for NEU and SEU. Whether or not adaptation measures are effective to reduce risk severity for people's health depends on local context (*high confidence*) (Figure 13.29; Sections 13.6.2, 13.7.2). Some adaptation options are found to be highly effective across Europe irrespective of warming levels, including air conditioning and urban planning (*high confidence*) (Sections 13.6.2, 13.7.2; Jenkins et al., 2014b; Donner et al., 2015; Dodoo and Gustavsson, 2016; Åström et al., 2017; Dino and Meral Akgül, 2019; Venter et al., 2020), although air conditioning increasingly faces some feasibility constraints (Figure 13.20). Building interventions alone have low to medium effectiveness independent of the region. Many behavioural changes, such as personal and home heat protection, have already been implemented in SEU (Section 13.7.2; Martinez et al., 2019). To reach high adaptation, a combination of low, medium and high effectiveness measures in different sectors and sub-regions is needed, many of which entail systems' transformations (e.g., heat-proof land management) (Chapter 16) and remain effective at higher warming levels (*medium confidence*) (Díaz et al., 2019). These transformations have long lead times, thereby requiring timely start of implementation including regions that are not yet experiencing high heat stress (e.g., NEU) (*high agreement, medium evidence*).

Autonomous adaptation of species via migration in response to climate change is well documented in contemporary, historical and geological records (Chapter 2; Cross-Chapter Box PALEO in Chapter 1); however, the projected rate of climate change can exceed migration potential, leading to evolutionary adaptation or increased extinction risk (Chapters 2, 3; Sections 13.3, 13.4). A reduction of non-climatic stressors, such as nutrient loads, resource extraction, habitat fragmentation or pesticides on land, are considered important adaptation options to increase the resilience to climate-change impacts (high confidence) (Sections 13.3, 13.4; Ramírez et al., 2018). A major governance tool to reduce climatic and non-climatic impacts is the establishment of networks of protected areas (Sections 13.3.2, 13.4.2) especially when aggregated, zoned or linked with corridors for migration (high confidence), as well as a costeffective adaptation strategy with multiple additional co-benefits (Berry et al., 2015; Roberts et al., 2017). Reforestation, rewilding and habitat restoration are long-term strategies for reducing risk for biodiversity loss supported by assisted migration and evolution (Section 13.3.2, 13.4), though current laws and regulations do not include species migration (high confidence) (Prober et al., 2019; Fernandez-Anez et al., 2021).

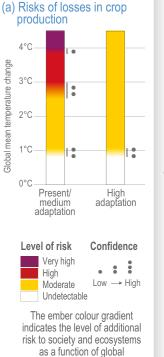
Very high risks are expected beyond 3°C GWL due to the magnitude and increased likelihood of serious consequences, as well as to the limited ability of humans and ecosystems to cope with these impacts. There is *high confidence* that even under high adaptation scenarios for human systems or autonomous adaptation of natural systems, the risk will still be high at 3°C GWL and beyond (Section 13.7.2; Hanna and Tait, 2015; Spencer et al., 2016) with *medium confidence* on the temperature range of the transition. Projected SLR will strongly impact coastal ecosystems (*high confidence*), minimising their contribution to shoreline protection (Section 13.10.2.4).

## 13.10.2.2 KR2: Risk of Losses in Crop Production, Due to Compound Heat and Dry Conditions, and Extreme Weather

Key risk 2 encompasses agriculture productivity (Figure 13.30a). It is mainly driven by the increase in the likelihood of compound heat and dry conditions and extreme weather, and their impact on crops. There is *high confidence* that climate change will increase the likelihood of concurrent extremely dry (Table SM13.28) and hot warm seasons with higher risks for WCE, EEU (particularly northwest Russia) and SEU leading to enhanced risk of crop failure and decrease in pasture quality (Section 13.5.1; Zscheischler and Seneviratne, 2017; SedImeier et al., 2018; Seneviratne et al., 2021). The risk is already moderately severe due to multiple crop failures in the past decade in WCE and Russia (Section 13.5.1; Hao et al., 2018; Pfleiderer et al., 2019; Vogel et al., 2019). Under high-end scenarios, heat and drought extremes are projected to become more frequent and widespread as early as mid-century (Toreti et al., 2019a). For present to moderate adaptation and at least up to 2.5°GWL, negative consequences are mostly in SEU (Bird et al., 2016; EEA, 2019c; Moretti et al., 2019; Feyen et al., 2020). The transition from moderate to high risk is projected to happen around 2.7°C GWL when hazards and risk will become more persistent and widespread in other regions (Section 13.1; Deryng et al., 2014; Donatelli et al., 2015; Webber et al., 2018; Ceglar et al., 2019; Ranasinghe et al., 2021; Seneviratne et al., 2021). This temperature increase will trigger shifts in agricultural zones, onset of early heat stress, losses in maize yield of up to 28% across EU-28 and regional disparity in losses and gains in wheat, which are not able to offset losses across the continent (Deryng et al., 2014; Szewczyk et al., 2018; Ceglar et al., 2019). There will be also broader adverse impacts such as reduction of grassland biomass production for fodder, increases in weeds and reduction in pollination (medium confidence) (Castellanos-Frias et al., 2016; Nielsen et al., 2017; Brás et al., 2019). Combined with socioeconomic development, increased heat and drought stress, and reduced irrigation water availability, in SEU are projected to lead to abandonment of farmland (Holman et al., 2017). Around 4°C GWL, the risk is very high due to persistent heat and dry conditions (Ben-Ari et al., 2018) and the emergence of losses also in NEU which would be much higher without the assumed CO<sub>2</sub> fertilisation (Deryng et al., 2014; Szewczyk et al., 2018; Harrison et al., 2019).

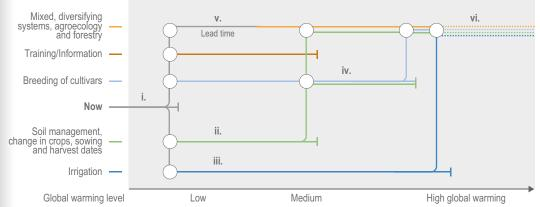
Farmers have historically adapted to environmental changes, and such autonomous adaptation will continue. Higher CO<sub>2</sub> levels have a fertilisation effect on plants that is considered to decrease crop production risks (Deryng et al., 2014). Adaptation solutions to heat and drought risks include changes in sowing and harvest dates, increased irrigation, changes in crop varieties, the use of cover crops and mixed agricultural practices (Section 13.5.2; Figures 13.14, Figure 13.30b). Under high adaptation, the use of irrigation can substantially reduce risk by both reducing canopy temperature and drought impacts (high confidence) (Section 13.5.2; Webber et al., 2018). Some reductions of maize yields in SEU are still possible, but are balanced by gains in other crops and regions (Deryng et al., 2014; Donatelli et al., 2015; Webber et al., 2018; Feyen et al., 2020). At 3°C GWL and beyond, the adaptive capacity is reduced (Ruiz-Ramos et al., 2018). Crop production is a major consumer of water in agriculture (Gerveni et al., 2020), yet a potentially scarcer supply of water in some regions must be distributed across many needs (KR3, Section 13.10.2.3), limiting availability to agriculture which is currently the main user of water in many regions of Europe (high confidence) (Section 13.5.1). Where the ability to irrigate is limited by water availability, other adaptation options are insufficient to mitigate crop losses in some sub-regions, particularly at 3°C GWL and above, with an increase in risk from north to south and higher risk for late-season crops such as maize (high confidence). Under these conditions, land abandonment is projected (low confidence) (Holman et al., 2017).

# Burning embers and illustrative adaptation pathways for losses in crop production in Europe (Key Risk 2)



temperature change. Confidence is provided for the change of risk level at given temperature ranges.

#### (b) Adaptation pathways agriculture risk



- i. Current management practices are insufficient to respond to extreme events (\*\*\*).
- ii. Change in crops, sowing and harvest dates and soil management reduce the risk at low warming (•••).
- iii. Irrigation is highly effective but it is limited by water availability (•••). Beyond medium warming, it needs to be combined with other measures to take into account water constraints (••).
- iv. Breeding of cultivars for heat tolerance and drought resistance extends the effectiveness of management adaption options (\*\*).
- v. Mixed, diversified systems, agro forestry and -ecology have long lead times due to farmer socio-economic and policy constraints (\*\*).
- vi. At high warming a mix of most measures will be needed (•••). Limitation of water availability and other adaptation options would be insufficient to fully ameliorate losses in all regions (••).

#### Figure 13.30 | Burning embers and illustrative adaptation pathways for losses in crop production (Key Risk 2)

(a) Burning ember diagrams for losses in crop production with present or medium adaptation conditions, and with high adaptation, are shown.

(b) Illustrative adaptation pathways and key messages based on the feasibility and effectiveness assessment in Figure 13.14. Grey shading means long lead time and dotted lines signal reduced effectiveness. The circles imply transfer to another measure and the bars imply that the measure has reached a tipping point (Table SM13.28).

#### 13.10.2.3 KR3: Risk of Water Scarcity to Multiple Interconnected Sectors

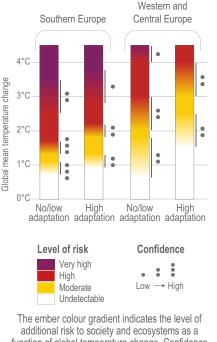
Risks related to water scarcity across multiple sectors can become severe in WCE and, to a much larger extent, in SEU based on projections of drought damage, population and sectors exposed, and they increase in water exploitation (Figure 13.31a; Table SM13.29). In EEU, uncertainty in hydrological drought projections and risk consequences is higher (Greve et al., 2018; Ranasinghe et al., 2021; Seneviratne et al., 2021) and the available number of publications is lower, not allowing a conclusion on how risk levels change with GWL. Yet, there is emerging evidence that drought-related risks increase with warming beyond 3°C GWL also in EEU (Seneviratne, 2021, for hydrological drought and 4°C GWL; Kattsov and Porfiriev, 2020). Evidence from the detected changes and attribution assessment suggests that the risk is already moderate in SEU (e.g., 48 million people exposed to moderate water scarcity between 1981 and 2010) (*high confidence*) (Section 13.10.1; Figure 13.31a).

Risk of water scarcity has a high potential to lead to cascading impacts well beyond the water sector. These materialize in a number of highly interconnected sectors from agriculture and livestock farming to energy (hydropower and cooling of thermal power plants) and industry

(e.g., shipping) (Blauhut et al., 2015; Stahl et al., 2016; Bisselink et al., 2020; Cammalleri et al., 2020). Extensive water extraction will augment pressures on water reserves, impacting the ecological status of rivers and ecosystems dependent on them (Grizzetti et al., 2017). Socioeconomic conditions contributing to severe consequences are when more residents settle in drought-prone regions, or when the share of agriculture in GDP declines (high confidence). For Europe, risks of water scarcity will be higher under SSP5 and SSP3 than under SSP1 (medium confidence) (Byers et al., 2018; Arnell et al., 2019; Harrison et al., 2019). Transition to high risks is projected to occur below 2°C GWL in SEU and be associated with more persistent droughts (Section 13.1.3), and at 2°C GWL to show a 54% increase of the population facing at least moderate levels of water shortage (Byers et al., 2018). This transition will happen at higher warming in WCE since risks are projected to increase less rapidly (transition between 2°C and 3°C GWL) (medium confidence) (Section 13.2.1.2; Byers et al., 2018). At 3°C GWL and beyond, water scarcity will become much more widespread and severe in already water-scarce areas in SEU (high confidence) and will expand to currently non-water-scarce regions in WCE (medium confidence) (Section 13.2.1.2; Bisselink et al., 2018; Naumann et al., 2018; Harrison et al., 2019; Koutroulis et al., 2019; Cammalleri et al., 2020; Spinoni et al., 2020). Decrease in hydropower potential in SEU and WCE are expected beyond 3°GWL (Figure 13.16).

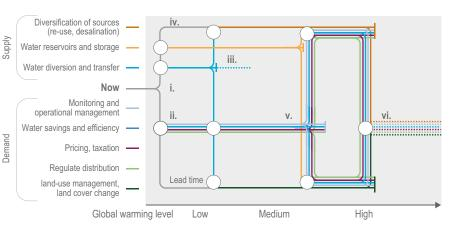
# Burning embers and illustrative adaptation pathways for risk of water scarcity to people in Europe (Key Risk 3)

# (a) People at risk of water scarcity



function of global temperature change. Confidence is provided for the change of risk level at given temperature ranges.

#### (b) Adaptation pathways water scarcity



- Presently there is already a gap between water demand and water availability in some parts of Europe (\*\*\*), which is increasing due to climate change and socio-economic developments (\*\*).
- ii. A portfolio of demand-side measures can reduce risk to medium global warming level (GWL) (\*\*\*).
- Water reservoirs and transfer can have distributional impacts and when used for irrigation they intensify dependency on water (•••).
- iv. Desalination is effective and can be expanded, but has adverse effect on the environment and energy demand. Water re-use is effective, but depends on water availability, has a long lead time for infrastructure development and overcome hesitation for household use (•••).
- v. Under medium GWL, the portfolio of demand side measures needs to be combined with transformative measures inc diversification of sources or land-use/cover changes (••).
- vi. Under high global warming a large portfolio of measures is needed to reduce risk to water scarcity sufficiently, and this may not be possible to avoid water shortage (dashed lines) (••).

#### Figure 13.31 | Burning embers and illustrative adaptation pathways for risk of water scarcity to people (Key Risk 3)

(a) Burning ember diagrams for the risk of water scarcity with no or low adaptation, and with high adaptation for SEU and WCE, are shown.

(b) Illustrative adaptation pathways and key messages (see Figure 13.6). Grey shading means long lead time and dotted lines signal reduced effectiveness. The circles imply transfer to another measure and the bars imply that the measure has reached a tipping point (Table SM13.29).

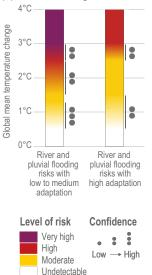
To reduce risk to water scarcity, adaptation measures, at both the supply and the demand side, have been suggested (Section 13.2.2; Figures 13.6, 13.31b; Garnier and Holman, 2019; Hagenlocher et al., 2019). Several measures are already in place showing high technical and institutional feasibility (Sections 13.2.2.2, 13.5.2.1). The effectiveness of options varies regionally (in particular between northern and southern regions). For example, in SEU many water reservoirs are already in place. Irrigation is used to support agriculture where rain-fed supplies are not sufficient (Section 13.5.2). Their future extension depends on available precipitation. Also, wastewater reuse can only be effective if sufficient wastewater is available. Improvements in water efficiency and behavioural changes are very effective in SEU (>25% of damages avoided) (Section 13.2.2.2). Investments in large water infrastructures and advanced technologies (including storage), water transfer, water recycling and reuse, and desalination will allow to buy time and therefore to cope with additional warming (Papadaskalopoulou et al., 2016; Greve et al., 2018). Beyond 2.5°C GWL, transformational adaptation is needed to lower risk levels, such as planned relocation of industry, abandonment of farmland or the development of alternative livelihoods (Holman et al., 2017). In WCE, the solution space to water scarcity is expanding with considerable potential for investments in large water infrastructure and advanced technologies (including storage), for reducing risks above 3°C GWL (Greve et al., 2018). Under medium warming a larger portfolio of measures might be needed in SEU in particular, although it may not be able to completely avoid water shortages at high warming.

## 13.10.2.4 KR4: Risks to People, Economies and Infrastructures Due to Coastal and Inland Flooding

Damages and losses from coastal and river floods are projected to increase substantially in Europe over the 21st century (high confidence) (Section 13.2.1; SM13.10). Coastal areas have already started to be affected by SLR (see Box 13.1; Section 13.10.1) and human exposure to coastal hazards is projected to increase in the next decades (high confidence), but less under SSP1 (20%) than SSP5 (50%) by the end of the century (medium confidence) (Merkens et al., 2016; Reimann et al., 2018a). Under low adaptation (i.e., coastal defences are maintained but not further strengthened), severe consequences include an increase in expected annual damage by a factor of at least 20 for 1.5°C-2.1°C GWL (i.e., high risks) and by two to three orders of magnitude between 2°C and 3°C GWL in EU-28 (i.e., very high risk) (medium confidence) (Figures 13.28, 13.34c; Section 13.2.1.1; Vousdoukas et al., 2018b; Haasnoot et al., 2021b). Under high adaptation (i.e., lowlands are protected where it is economically efficient), expected annual damages still increase by a factor of 5 above 2°C GWL (Section 13.2; Vousdoukas et al., 2020). Sea levels are committed to rise for centuries (Fox-Kemper et al., 2021), submerging at least 10% of the territory in

# Burning embers and illustrative adaptation pathways for inland and coastal flooding in Europe (Key Risk 4)

#### (a) Inland flooding risks



(c) Coastal flooding risks

•

:

8

Coastal

flooding

risks

with high

adaptation

:

Delayed

risks for

cultural

heritage and long-living

infrastructure

Confidence

: :

.

Low  $\rightarrow$  High

4°C

3°C

2°C

Global me

0°C

Coastal

flooding

risks

with low to

medium

adaptation

Level of risk

Very high

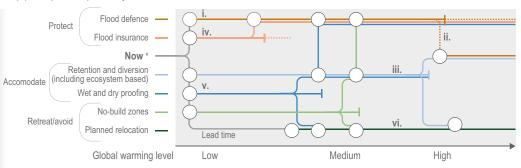
Moderate

Undetectable

High

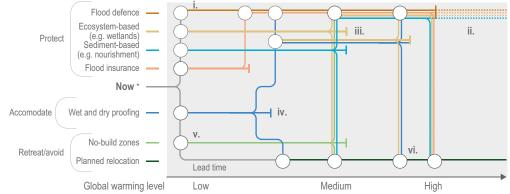
mean temperature change

### (b) Adaptation pathways riverine flood risk



- Continuing a protect pathway by strengthening existing dyke systems is cost-effective, but with regional variation in benefit cost ratio. This comes with increasing path-dependency and residual risk (\*\*\*).
- ii. In cities where there is no place or no support to further heighten structure, upstream retention and movable barriers combined with an early warning system can be added (••).
- iii. Natural retention and diversion of peak flows can reduce risk effectively and have co benefits for the environment and climate mitigation. A combination with flood defenses in highly urbanized regions can further reduce risk (•••).
   iv. Insurance can limit consequences of residual risk for people (•••).
- We have a draw a set of the set o
- v. Wet and dry proofing can be taken at household level and can reduce residual risk as levees are raised (••).
   vi. Planned relocation has been implemented locally to restore floodplain both pre and post-hoc events and can ultimately remove risk (•••).

#### (d) Adaptation pathways coastal flood risk



- Continuing a protect pathway has a high benefit cost ratio in particular in urbanized coast, but comes with path-dependency and residual risk (\*\*\*).
- iii. There is lack of evidence of long-term consequences and the need to switch to alternative measures under long-term and/or high global warming level (GWL) (•••).
- Ecosystem based solutions (e.g. wetlands) can reduce waves and provide co-benefits for the environment and climate mitigation. They can be effective to low to medium GWL. Beyond they can reduce costs for flood defences (\*\*\*).
- iv. Wet and dry proofing measures are effective under low GWL. A combination with protection could extend the functional lifetime. Floating houses are in experiment stage (++).
- v. No-build zones exist and can mitigate risk (•••). With higher GWL planned relocation is an option. Impacts can be delayed by wet and dry proofing of buildings (•).
- vi. Planned relocation has been implemented locally for ecosystem restoration and in support of coastal defence, but is increasingly considered for less populated areas and ultimately removes risk (•••).

\* Mostly flood defences and early warning.

#### Figure 13.32 | Burning embers and illustrative adaptation pathways for inland and coastal flooding (Key Risk 4)

- (a) Burning ember diagrams for the risks from riverine and pluvial flooding, with and without adaptation, are shown.
- (b) Illustrative adaptation pathways to riverine flooding risks.
- (c) Burning ember diagrams for the risks from coastal flooding, with and without adaptation, are shown.

(d) Illustrative adaptation pathways to coastal flooding risks. Grey shading means long lead time and dotted lines signal reduced effectiveness. The circles imply transfer to another measure and the bars imply that the measure has reached a tipping point (Tables SM13.30, SM13.31).

12 countries in Europe if GWL exceed 1.5°C–2.5°C (Clark et al., 2016), and this represents a major threat for the European and Mediterranean cultural heritage (Figure 13.28; Cross-Chapter Box SLR in Chapter 3; Cross-Chapter Paper 4; Marzeion and Levermann, 2014; Reimann et al., 2018b).

Pluvial and riverine flood events in Europe have been attributed to climate change, but the associated damages and losses also depend on land-use planning and flood risk management practices (*medium confidence*) (Section 13.10.1; Ranasinghe et al., 2021). Exposure to urban flooding will increase with urbanisation (Jongman et al., 2012; Jones and O'Neill, 2016; Dottori et al., 2018; Paprotny et al., 2018b). Flooding is projected to rise with temperature in Europe with, for example, a doubling of damage costs and people affected from river flood for low adaptation above 3°C GWL (Alfieri et al., 2018). Inland flooding represents a KR for Europe due to the extent of settlements exposed, the frequency of the hazards, the risks to human lives associated with flash floods and the limited adaptation potential to pluvial flooding (e.g., difficulty to upgrade urban drainage systems) (Dale et al., 2018; Dale, 2021); hence, risks can become very high from 3°C GWL (Figure 13.32a).

A range of adaptation options to coastal flooding exists, and adaptation is possible in many European regions if started on time (Section 13.2; Figure 13.32d). Continuing a protection pathway is cost-effective in urbanised regions for this century (Vousdoukas et al., 2020), but there is *high agreement* that it comes with residual risk if coastal defences fail during a storm. This residual risk can be reduced through early warning and evacuations, insurance and accommodate measures (Section 13.2.2). Soft limits to protection have been identified under high GWL, in particular due to the rate of change and delayed impacts of long-term SLR (medium confidence) (Hinkel et al., 2018; Haasnoot et al., 2020a). Ecosystem-based solutions, such as wetlands, can reduce waves' propagation, provide co-benefits for the environment and climate mitigation, and reduce costs for flood defences (medium confidence) (Section 13.2.2.1). At higher GWL, ecosystems are projected to experience reduced effectiveness due to temperature increases and an increased rate of SLR combined with a lack of sediment and human pressures (Cross-Chapter Box SLR in Chapter 3). Retention and diversion can be effective for compound flooding or for estuaries with a limited storm surge duration, but there is a lack of knowledge on their effectiveness (Sections 13.2.2).

In the case of river flooding, adaptation has the potential to contain damage and losses up to 3°C GWL (Figure 13.32b; Jongman et al., 2014; Alfieri et al., 2016), provided they are implemented on time and that the technical, social and financial barriers are addressed (Sections 13.2.2, 13.6.2). Residual risks can be reduced through early warning and evacuations, insurance and accommodate measures (Section 13.2.2; Kreibich et al., 2015). Accommodation strategies, such as retention and ecosystem-based solutions, require space, which is not always available in cities. Both protection and flood retention are effective in reducing inland flooding risk across Europe, but with regional variation in the benefit-to-cost ratio (*medium confidence*) (Alfieri et al., 2016; Dottori et al., 2020). Furthermore, upgrading drainage systems to

accommodate increase in pluvial flooding is costly, technically complex and requires time (Dale et al., 2018; Dale, 2021).

Avoiding developments in risk-prone areas can reduce both coastal and inland flooding risks and can be followed by planned relocation, particularly in less populated areas. To align relocation with social goals and achieve positive outcomes, long lead times are needed (Haasnoot et al., 2021a).

#### 13.10.3 Consequences of Multiple Climate Risks for Europe

European regions are affected by multiple KRs simultaneously. While there is a wide range in guantifications, there is *high agreement* that the consequences for socioeconomic and natural systems can be substantial, with more severe consequences in the south than in the north (very high confidence); and there is some indication also for a west-to-east gradient, with higher uncertainty in eastern WCE and EEU, which makes adaptation more challenging (medium confidence). Furthermore, the food-water-energy-land nexus plays an important role in amplifying overall risk levels in Europe (medium confidence) (Forzieri et al., 2016; Harrison et al., 2016; Byers et al., 2018; Arnell et al., 2019; Harrison et al., 2019; Kebede et al., 2021). Southern Europe, European cities and coastal areas are projected to become hotspots of multiple risks (high confidence) (Cramer et al., 2018; Forzieri et al., 2018; Guerreiro et al., 2018). The number of people exposed to multiple KRs in Europe are projected to at least double at 3°C GWL compared with 1.5°C GWL (Forzieri et al., 2017; Byers et al., 2018; Arnell et al., 2019), but risk levels are already higher at 1.5°C GWL than today for a number of KRs (medium confidence) (Figure 13.28).

Economic losses and damages for European economies from multiple KRs are projected to increase (high confidence) (Figure 13.34; Szewczyk et al., 2018; Feyen et al., 2020; Kalkuhl and Wenz, 2020) and potentially quadruple at 3°C GWL compared with 1.5°C GWL (Feyen et al., 2020). Existing estimates of projected economic costs for Europe, based on integrated assessment or computable general equilibrium models, are, however, likely to be underestimations of the true costs because of incomplete coverage of biophysical impacts, in particular low-probability high-impact events, and disruptive risk propagation channels (Lamperti et al., 2018; Stoerk et al., 2018; Schewe et al., 2019; Piontek et al., 2021). The main driver for this increase in economic losses and damages is mortality due to heat stress (medium confidence), followed by reduced labour productivity, coastal and inland flooding, water scarcity and drought (medium confidence) (Figure 13.33; Section 13.6.1.3). While losses are highest in SEU for both 1.5°C and 3°C GWL, and increase by a factor of more than 3 between these GWLs, the projected economic damages and losses also increase significantly in WCE (by a factor of 4 from 1.5°C to 3°C GWL; 40% of total losses in EU-28 at 3°C GWL) and in NEU (almost 10% of total losses at 3°C GWL) (Szewczyk et al., 2018; Szewczyk et al., 2020). Adaptation is projected to reduce macroeconomic costs, but residual costs will remain particularly for warming above 3°C GWL (medium confidence) (De Cian et al., 2016; Bosello et al., 2018; Parrado et al., 2020).

## Economic damages and gains due to projected climate risks

for 1.5°C and 3°C Global Warming Levels (GWL) relative to no additional warming

Economic risk	Key risk	GWL	Northern Europe	Western and Central Europe	Eastern Europe	Southern Europe	Number of references	% of GDP or welfare
Change in	KR1, KR2	1.5°C		•	/	•	3	
agricultural yields		3.0°C	•	•		•	6	Economic Economic
Change in	KR1	1.5°C		▼	•		5	damages gain
labour productivity		3.0°C	•				6	>1% (Very high)
Change in	KR1	1.5°C			/	T	2	▽ 0.1–1% (High) △
energy demand		3.0°C	•	•			3	▽ 0.01–0.1% (Moderate) △
Change in	KR1	1.5°C	•		/	▼	2	× ,
mortality due to heat		3.0°C	•				5	□ <0.01% (No) □
Damage to economic sectors	KR3	1.5°C	•	•	/	•	4	<> = both
from water scarcity and drought		3.0°C	•	•	/		2	~
Change in	KR3	1.5°C			/	T	2	/ = limited evidence
energy supply		3.0°C		T		T	3	
Damage to infrastructure	KR4	1.5°C	•	•	/	•	4	Confidence
from coastal flooding		3.0°C	•	•		•	8	
Damage to infrastructure	KR4	1.5°C	•	•	▼	•	6	Low Medium High
from inland flooding		3.0°C ▼ ▼ ▼ 7	, i i i i i i i i i i i i i i i i i i i					

Figure 13.33 | Economic damages and gains due to projected climate risks are shown for 1.5°C and 3°C GWL relative to no additional warming; macroeconomic effects are measured in GDP or welfare. Effects for EEU are reported for Russia as a whole country, deviating from the definition of EEU in this chapter. Effects may deviate from sectoral assessments in Sections 13.2–13.7 due to different degrees of coverage of risk channels (Table SM13.23).

#### 13.10.4 Knowledge Gaps

Information on risk levels and development are available for 1.7°C, 2.5°C and >4°C GWL, making the determination of transitions for the burning embers challenging and impairing a comprehensive assessment across KRs. Further efforts to extend the SSP narratives to Europe can contribute to a more disaggregated understanding of risk severity for different vulnerability and exposure conditions, but the evidence to date remains limited to few sectors (Cross-Chapter Paper 4; Kok et al., 2019; Pedde et al., 2019; Rohat et al., 2019). There is only very *limited evidence* on the extent and timing of residual risks under different GWL, even with high adaptation.

There is *medium confidence* on the effectiveness of adaptation beyond 3°C GWL particularly where risks are high to very high (Figures 13.28–13.32). There is *limited evidence* on the effectiveness of specific adaptation options at different levels of warming that also include consideration of lead and lifetimes. An integrated assessment, which projects the impacts on crop production by examining the potential availability of water for agricultural purposes together with other adaptation measures, is missing.

Transboundary risks, interactions between commodity and financial markets, market imperfections, non-linear socioeconomic responses and loss of ecosystem services may amplify losses for European economies. Available models may underestimate the full costs of climate change as they generally neglect systemic risks, tipping points, indirect and intangible losses, and limits to adaptation (Dafermos et al., 2018; Lamperti et al., 2018; van Ginkel et al., 2020; Dasgupta, 2021; Ercin et al., 2021; Piontek et al., 2021). With increasing global warming, compound, low likelihood, or unprecedented extremes such as the European dry and hot summer of 2018 or the extreme rainfall following storm Desmond in the UK in 2015, become more frequent (AR6 WGI Cross-Chapter Box 11.2). These events could have catastrophic consequences for Europe, but the extent of economic and non-economic damages and losses remain largely uncertain.

## 13.11 Societal Adaptation to Climate Change Across Regions, Sectors and Scales

Building on our sectoral analysis in previous sections, this section looks across European sectors, regions and vulnerable groups to assess how climate-change impacts are being responded to generally by state (Section 13.11.1) and non-state (Section 13.11.2) actors, and their synergies and dependencies. Section 13.11.3 assesses if and how system transformations have emerged and implications for the SDGs and climate resilient development pathways (CRDPs).

#### 13.11.1 Policy Responses, Options and Pathways

13.11.1.1 Progress on Adaptation Planning and Implementation

## **Progress of National Adaptation in Europe**

The solution space for climate change adaptation has expanded across European regions since AR5 (*high confidence*). European countries are increasingly planning to adapt to observed impacts and projected

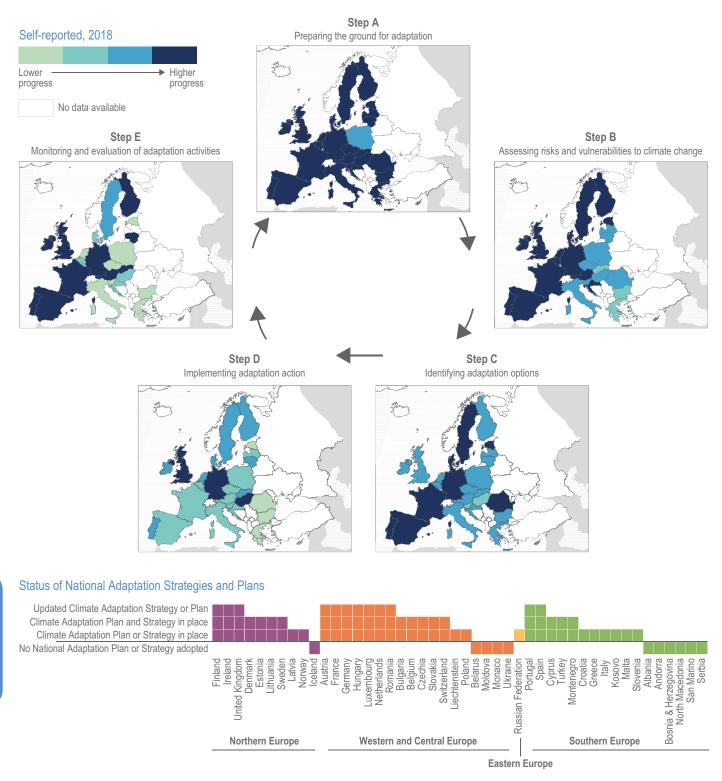


Figure 13.34 | Progress of national adaptation in Europe in 2018 and status of national adaptation plans and strategies in 2020. Data on the progress of national adaptation are from the self-reported status of EU member states, as documented in the Adaptation Scoreboard for Country fiches (SWD(2018)460). The status of national adaptation plans and strategies data are from EEA Report 6/2020 (EEA, 2020a), the ClimateADAPT portal (EEA, 2021a) and the Grantham Institute database 'Climate Change Laws of the World' (Grantham Research Institute, 2021).

# Box 13.3 | Climate Resilient Development Pathways in European Cities

Climate resilient development (CRD) in European cities offers synergies and co-benefits from integrating adaptation and mitigation with environmental, social and economic sustainability (Geneletti and Zardo, 2016; Grafakos et al., 2020). Climate networks (e.g., Covenant of Mayors), funding (e.g., Climate-KIC), research programmes (e.g., Horizon Europe), European and national legislation, international treaties and the identification of co-benefits contribute to the prioritisation of climate action in European cities (Heidrich et al., 2016; Reckien et al., 2018; CDP, 2020). Still, mitigation and adaptation remain largely siloed and sectoral (Heidrich et al., 2016; Reckien et al., 2018; Grafakos et al., 2020). An assessment of the integration of mitigation and adaptation in urban climate-change action plans in Europe found only 147 cases in a representative sample of 885 cities (Reckien et al., 2018).

In European cities, CRD is most evident in the areas of green infrastructure, energy-efficient buildings and construction, and active and low-carbon transport (Pasimeni et al., 2019; Grafakos et al., 2020). Nature-based Solutions, such as urban greening, often integrate adaptation and mitigation in sustainable urban developments and are associated with increasing natural and social capital in urban communities, improving health and well-being, and raising property prices (Geneletti and Zardo, 2016; Pasimeni et al., 2019; Grafakos et al., 2020). Barriers to CRD in European cities include limitations in: funding, local capacity, guidance documents and quantified information on costs, co-benefits and trade-offs (Grafakos et al., 2020). Pilot projects are used to initiate CRD transitions (Nagorny-Koring and Nochta, 2018). Malmö (Sweden) and Milan (Italy) are two examples to illustrate the strategies and challenges of two European cities attempting to implement CRDP.

**Malmö (population 300,000)**: Since the 1990s, Malmö has been transitioning towards an environmentally, economically and socially sustainable city, investing in eco-districts (redeveloped areas that integrate and showcase the city's sustainability strategies) and adopting ambitious adaptation and mitigation targets. The city has focused on energy-efficient buildings and construction, collective and low-carbon transportation, and green spaces and infrastructure (Anderson, 2014; Malmo Stad, 2018). Malmö has developed creative implementation mechanisms, including a 'climate contract' between the city, the energy distributor and the water and waste utility to co-develop the climate-smart district, Hyllie (Isaksson and Heikkinen, 2018; Kanters and Wall, 2018; Parks, 2019). Flagship eco-districts play a central role in the city's transition, in the wider adoption of CRD and in securing implementation partners (Isaksson and Heikkinen, 2018; Stripple and Bulkeley, 2019). The city has also leveraged its status as a CRD leader to attract investment. The private sector views CRD as profitable, due to the high demand and competitive value of these developments (Holgersen and Malm, 2015). Malmö adopted the SDGs as local goals and the city's Comprehensive Plan is evaluated based on them, for example, considering gender in the use, access and safety of public spaces, and emphasising development that facilitates climate-resilient lifestyles (Malmo Stad, 2018). Malmö also engages stakeholders via dialogue with residents, collaboration with universities and partnerships with industry and service providers (Kanters and Wall, 2018; Parks, 2019). Despite measurable and monitored targets, and supportive institutional arrangements, sustainability outcomes for the flagship districts have been tempered by developers' market-oriented demands (Holgersen and Malm, 2015; Isaksson and Heikkinen, 2018) and there is limited low-income housing in climate-resilient districts (Anderson, 2014; Holgersen and Malm, 2015).

Milan (population 1.4 million): Milan is taking a CRD approach to new developments (Comune di Milano, 2019). From 2020, new buildings must be carbon neutral and reconstructions must reduce the existing land footprint by at least 10%. The Climate and Air Plan (CAP) and the city's Master Plan (Comune di Milano, 2019) focus on low-carbon, inclusive and equitable development. The CAP is directed at municipal and private assets, and individual- to city-scale actions. In 2020, Milan released a revised Adaptation Plan and the Open Streets Project to ensure synergies between the COVID-19 response and longer-term CRD. Examples include strengthening neighbourhood-scale disaster response and reallocating street space for walking and cycling (Comune di Milano, 2020). Milan emphasises institutionalisation of CRD via a dedicated resilience department, and through active participation in climate networks and projects that support learning and exchange. Climate network commitments are cited in the city's Master Plan and CAP guidelines as driving more ambitious deadlines and emissions targets (Comune di Milano, 2019). Implementation of Milan's plans remains a challenge, despite dedicated resources and commitment.

climate risks across scales of government (*high confidence*) (Lesnikowski et al., 2016; Russel et al., 2020). Whereas in 2009, only nine EU countries had developed a National Adaptation Strategy (NAS) (Biesbroek et al., 2010; EEA, 2014), by mid-2020 all EU member states and several other European countries had adopted at least a NAS and/or revised and updated prior strategies (Figure 13.34, bottom; Klostermann et al., 2018; EEA, 2020a). Progress is also observed at the level of the EU with the adoption of the new EU strategy on adaptation to climate change

in 2021 (European Comission, 2021a), and regionally, particularly in federalist and decentralised states (Steurer and Clar, 2018; EEA, 2020b; Pietrapertosa et al., 2021), and locally, with an increasing number of European cities planning for climate risks (*high confidence*) (Section 13.6.2.1; see Box 13.3; Chapter 6; Aguiar et al., 2018; Reckien et al., 2018; Grafakos et al., 2020). There is evidence of action across sectors and scales, even in European countries where national adaptation frameworks are absent (*medium confidence*) (Figure 13.34; De Gregorio Hurtado et al., 2015; Pietrapertosa et al., 2018; Reckien et al., 2018). However, the implementation gap identified in AR5 (Chambwera et al., 2014), that is, the gap between defined goals and ambitions and actual implemented actions on the ground, persists in Europe (Aguiar et al., 2018; Russel et al., 2020; UNEP, 2021).

The drivers of adaptation progress in Europe differ across sectors and regions. Common drivers include: experienced climatic events, improved climatic information, societal pressures to act, projected economic and societal costs of climate change, participation in (city) networks, societal and political leadership, and changes in national and European policies and legislation (medium evidence, high agreement) (EEA, 2014; Massey et al., 2014; Reckien et al., 2018). The availability of knowledge, human and financial resources appears important for proactive adaptation (Termeer et al., 2012; Sanderson et al., 2018), while adaptation is also strongly dependent on economic and social development (high confidence) (Sanderson et al., 2018). How adaptation is governed differs substantially across Europe (Clar, 2019; Lesnikowski et al., 2021). Political commitment, persistence and consistent action across scales of government is critical to move beyond planning for adaptation (Steps A-C in Figure 13.34) and to ensure adequacy of implementation (Steps D and E in Figure 13.34) (Howlett and Kemmerling, 2017; Lesnikowski et al., 2021; Patterson, 2021).

The scope of climate risks included in European adaptation policies and plans (Step B in Figure 13.34) is generally broad (EEA, 2018a). Systemic and cascading risks (Section 13.10) are often recognised, but most conventional risk assessment methods that inform adaptation planning are ill-equipped to deal with these effects (Adger et al., 2018). For example, transboundary risks emerging in regions outside of Europe are considered only by a few countries such as the UK and Germany (Section 13.9.3). European climate change adaptation strategies and national policies are generally weak on gender, sexual orientation, as well as other social equality issues (Cross-Chapter Box GENDER in Chapter 18; Boeckmann and Zeeb, 2014; Allwood, 2020).

Many near-term investment decisions have long-term consequences, and planning and implementation (Steps C and D in Figure 13.34) can take decades, particularly for critical infrastructure planning in Europe (Zandvoort et al., 2017; Pot et al., 2018). Consequently, there are calls to expand planning horizons, to consider long-term uncertainties to prevent lock-in decision dependencies, to seize opportunities and synergies from other investments (e.g., socioeconomic developments and systems transitions) and to broaden the range of considered possible impacts (e.g., Frantzeskaki et al., 2019; Marchau, 2019; Oppenheimer et al., 2019; Haasnoot et al., 2020b ). Yet, high GWL scenarios beyond 2100 are often not considered in climate-change adaptation planning due to a lack of perceived usability, missing socioeconomic information, constraining institutional settings and conflicting decision-making timeframes (medium confidence) (Lourenco et al., 2019; Taylor et al., 2020). High GWL scenarios are often seen as having a low probability of occurrence, resulting in inaction or incremental rather than transformative adaptation responses to projected climate risks (Dunn et al., 2017). Extending planning horizons to beyond 2100 increases deep uncertainties for decision makers as a result of unclear future socioeconomic and climatic changes. For adaptation to

SLR along Europe's coast, for example, there are already considerable uncertainties during this century (Fox-Kemper et al., 2021).

Adaptive planning and decision making are still limited across Europe (*high confidence*). Prominent examples of adaptive plans include the flood defence systems for the City of London (Ranger et al., 2013; Kingsborough et al., 2016; Hall et al., 2019) and the Netherlands (Van Alphen, 2016; Bloemen et al., 2019). Adaptation pathways also have been developed for planning urban water supply (Kingsborough et al., 2018), urban drainage (Babovic and Mijic, 2019) and wastewater systems (Cross-Chapter Box DEEP in Chapter 17; Sadr et al., 2020). Flexible strategies are increasingly considered by European countries (e.g., Stive et al., 2013; Kreibich et al., 2015; Bubeck et al., 2017; Haasnoot et al., 2019) but require appropriate design to be effective (Metzger et al., 2021).

Monitoring and evaluation of adaptation action is done only in some European countries (Step E in Figure 13.34) but is important for adjusting planning, if needed (Hermans et al., 2017; Haasnoot et al., 2018), and enhancing transparency and accountability of progress (Mees and Driessen, 2019). In the Netherlands, a comprehensive monitoring system has been put in place, including signals for adaptation that support decisions on when to implement adaptation options or to adjust plans (Hermans et al., 2017; Haasnoot et al., 2018; Bloemen et al., 2019).

#### 13.11.1.2 Mainstreaming and Coordination

Coordinated responses are necessary to prevent inefficient and costly action (Biesbroek, 2021), balance under- and overreaction to climate risks (Peters et al., 2017; Biesbroek and Candel, 2019), prevent redistributing vulnerability and maladaptive actions (Atteridge and Remling, 2018; Albizua et al., 2019; Neset et al., 2019), and ensure timely implementation (high confidence) (Benson and Lorenzoni, 2017). Since AR5, progress has been made to increase coordinated adaptation actions, but so far this is limited to a few sectors (mostly water management and agriculture) and European countries and regions (mostly SEU, and WCE depending on impact) (high confidence) (Section 13.11.2; Lesnikowski et al., 2016; Biesbroek and Delaney, 2020; Booth et al., 2020). Despite evidence of emerging bottom-up (e.g., citizens and business) and top-down initiatives (e.g., governmental plans and instruments to ensure action), there are considerable barriers to mainstreaming adaptation (high confidence) (Runhaar et al., 2018).

While mainstreaming of adaptation into other policy domains has been advocated as an enabler for adaptation, it may have resulted in incremental rather than transformational adaptation, and may not be sufficient to close the adaptation gap (Andersson and Keskitalo, 2018; Remling, 2018; Scoville-Simonds et al., 2020).

#### 13.11.1.3 Climate Services and Local Knowledge

Climate services to support adaptation decision making of governments and businesses across Europe have rapidly increased since AR5, partly as a result of national and EU investments such as the Copernicus C3S service (*high confidence*) (Street, 2016; Soares and Buontempo, 2019). These services are increasingly used in NEU, SEU and WCE, for

example, in energy and risk prevention in coastal and riverine cities, stimulating regulations and bottom-up initiatives (Cavelier et al., 2017; Le Cozannet et al., 2017; Reckien et al., 2018; Howard et al., 2020). However, climate service efficacy is rarely systematically evaluated (Cortekar et al., 2020). Barriers to use include: lack of perceived usefulness of climate information to organisations and expertise to use the information, outdated statistics, mismatch between needs and type of information made available, insufficient effective engagement between providers and recipients of climate information and lack of business models to sustain climate services over time (*high evidence, medium agreement*) (Cavelier et al., 2017; Räsänen et al., 2017; Bruno Soares et al., 2018; Christel et al., 2018; Oberlack and Eisenack, 2018; Hewitt et al., 2020). Adaptation-decision support platforms also face challenges regarding updating, training and engagement with users (EEA, 2015; Palutikof et al., 2019).

In addition to scientific knowledge, traditional and local knowledge can enable adaptation action (Huntington et al., 2017) as is the case with indigenous-led ecosystem restoration in the European Arctic (Brattland and Mustonen, 2018). There is a need to draw on surviving Indigenous knowledge systems in Europe (Greenland, Nenets, Khanty, Sámi, Veps, Ingrian) as unique, endemic ways of knowing the world that can position present and historical change in context and offer unique reflections of change in the future (Ogar et al., 2020; Mustonen et al., 2021).

#### 13.11.1.4 Financing Adaptation and Financial Stability

Dedicated financial resources for the implementation of NAS and plans are a key enabling factor for successful adaptation (high confidence) (Chapter 17; Russel et al., 2020). Yet, only 14 EU countries have announced such budget allocations in their plans and strategies; and even if budget numbers are available, they are difficult to compare (EEA, 2020a). Current adaptation spending varies greatly across and within European countries, partly reflecting (sub)national adaptation priorities or financing sources targeting investment projects (López-Dóriga et al., 2020; Russel et al., 2020) and competing statutory priorities (Porter et al., 2015). European government budgets are also burdened by climate-change damages today, particularly after huge flooding events, and austerity following financial crises, limiting anticipatory action (Penning-Rowsell and Priest, 2015; Miskic et al., 2017; Schinko et al., 2017; Slavíková et al., 2020). National adaptation funding in EU member states is complemented by EU funding (e.g., European Structural and Investment Funds, European Regional Development Funds, and LIFE program). While the EU spending target on climate action increased from 20% in 2016-2020 to 25% in 2021-2026, most spending is going into mitigation, not adaptation (Berkhout et al., 2015; Hanger et al., 2015; EEA, 2020a).

With higher warming levels, financing needs are *likely* to increase (*high confidence*) (Mochizuki et al., 2018; Bachner et al., 2019; Parrado et al., 2020), and governments can address this higher need by cutting other expenditures, increasing taxes or by increasing the fiscal deficit (Miskic et al., 2017; Mochizuki et al., 2018; Bachner et al., 2019). Yet, the requirement for fiscal consolidation that will be needed after the COVID-19 pandemic (Cross-Chapter Box COVID in Chapter 7) may also lead to a cessation of adaptation spending, as evidenced by the

expenditure drop in coastal protection in Spain after the financial crisis in 2008 (López-Dóriga et al., 2020). Governments can shift the financial burden to beneficiaries of adaptation, as suggested, for example, for coastal protection and riverine flooding (Jongman et al., 2014; Penning-Rowsell and Priest, 2015; Bisaro and Hinkel, 2018). There is also an increase in financial mechanisms to accelerate private adaptation actions, including adaptation loans, subsidies, direct investments and novel public–private arrangements. For example, the European Investment Bank created a finance facility to support European regions through loans to implement adaptation projects (EEA, 2020a).

Since AR5, new evidence has emerged that climate change may deteriorate financial stability both at the global and European scales (Campiglio et al., 2018; Dafermos et al., 2018; Lamperti et al., 2019; ECB, 2021a). The European Central Bank, the European Systemic Risk Board, and several national central banks in NEU and WCE have started to systematically assess the consequences of climate risks for financial stability and plan to integrate climate stress testing into their supervisory tools (Batten et al., 2016; ECB, 2021a; ECB, 2021b).

#### 13.11.2 Societal Responses, Options and Pathways

#### 13.11.2.1 Private Sector

Within the private sector, there tends to be a preference for 'soft' (e.g., knowledge generation) than 'hard' (e.g., infrastructure) adaptation measures (Goldstein et al., 2019), in contrast to government-led responses typically favouring hard measures (Pranzini et al., 2015). However, there also remains diversity across sectors and organisations in the degree and type of adaptation response (Trawöger, 2014; Dannevig and Hovelsrud, 2016; Ray et al., 2017; Ricart et al., 2019). Whereas some sectors, such as flood management, banking and insurance, and energy (Bank of England, 2015; Gasbarro and Pinkse, 2016; Bank of England, 2019; Botzen et al., 2019), have generally made moderate progress on adaptation planning across Europe, there are key vulnerable economic sectors that are in earlier stages, including aviation (Burbidge, 2018), ports and shipping (Becker et al., 2018; Ng et al., 2018), and ICT (high confidence) (EEA, 2018b). There is also some evidence of 'short-sighted' adaptation or maladaptation; for example, in winter tourism there is a preference for technical and reactive solutions (e.g., artificial snow) that will not be sufficient under high levels of warming (Section 13.6.1.4).

Where adaptation is considered by companies, it is typically triggered either by the experience of extreme weather events that led to business disruptions (McKnight and Linnenluecke, 2019) or is included into corporate risk management in response to regulatory, shareholder or customer pressure (Averchenkova et al., 2016; Gasbarro et al., 2017). For instance, following the implementation of the recommendations of the Task Force on Climate-Related Financial Disclosure by the European Commission in 2019, 50 publicly listed companies revealed their exposure to their physical climate risks in 2020 (CDSB, 2020). But even if companies experience extreme weather events or stakeholder pressure, they may not adapt because they underestimate their vulnerability (Table 13.1; Pinkse and Gasbarro, 2019). For example, key barriers to adaptation among Greek firms include both external (e.g., lack of support and/or guidance) and internal factors (e.g.,

# Trends in perceived climate change risks and responsibility for tackling climate change across Europe

#### (a) Perceived seriousness of climate change

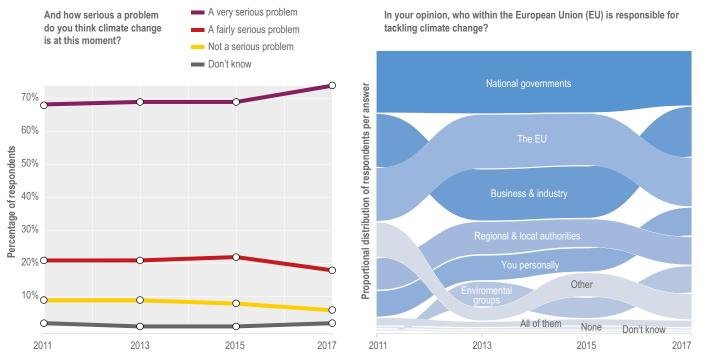


Figure 13.35 | Trends in perceived climate-change risks and responsibility for tackling climate change across EU-28; data collected from around 1000 respondents per country for each year surveyed (European Comission, 2017)

few resources, managerial perceptions) (Halkos et al., 2018). Lack of knowledge, feeling climate change is not a salient risk, and lack of social learning or collaboration appear to be key barriers to private-sector adaptation (Section 13.16.2.2; Dinca et al., 2014; André et al., 2017; Romagosa and Pons, 2017; Esteve et al., 2018; Luís et al., 2018; Ng et al., 2018). There remains little research on private-sector awareness of, or responses to, cascading or compound risks associated with climate change (Miller and Pescaroli, 2018; Pescaroli, 2018).

#### 13.11.2.2 Communities, Households and Citizens

Planned behavioural adaptation remains limited among European households (high confidence), with few examples that can be considered transformative (e.g., structural, long-term, collective) (medium confidence) (Wilson et al., 2020). One Swedish survey of householders at risk of extreme weather events (e.g., floods, storms) found evidence of some organisational measures (e.g., bringing possessions inside prior to a storm, preparing for power cuts with candles, etc.), but very few households took any other (technical, social, nature-based, or economic) measures (Brink and Wamsler, 2019). Similarly, few at risk of flooding are taking action (Sections 13.2.1, 13.6.1; Stojanov et al., 2015); for example, there is little public take-up of available municipal support for individual adaptation in Germany (Wamsler, 2016). Water efficiency measures in anticipation of, or response to, drought are also limited (Bryan et al., 2019), although water reuse in Mediterranean and some other EU (e.g., the UK and the Netherlands) countries is increasing (Section 13.2; Aparicio, 2017). Among the adaptation responses recorded, few are perceived as opportunities (Taylor et al., 2014; Simonet and Fatorić, 2016). There is currently little European research on public responses to risks other than flooding, heat stress and drought, such as vector-borne disease, and to multiple and cas-cading risks (Section 13.7; van Valkengoed and Steg, 2019).

(b) Perceived responsibility for tackling climate change

Perceived personal responsibility for tackling climate change remains low across the EU (Figure 13.35) and partly explains why household adaptation remains limited (*high confidence*) (Taylor et al., 2014; van Valkengoed and Steg, 2019), despite risk perception apparently growing (Figure Box 13.2.1; Capstick et al., 2015; Poppel et al., 2015; BEIS, 2019). Householders' risk perception and concern about climate change fluctuates in response to media coverage and significant weather or sociopolitical events (*high confidence*) (Capstick et al., 2015). On average across Europe, and particularly in relation to gradual change, compared with experts, non-experts continue to underestimate climate-change risks (*medium confidence*) (Taylor et al., 2014), have low awareness of adaptation options, and confuse adaptation and mitigation (Harcourt, 2019), suggesting a need for improved climate literacy among the public. Indeed, fostering learning and coping capacity supports robust adaptation pathways (Jäger et al., 2015).

There is strong public support for adaptation policy (e.g., building flood defences), particularly within the UK, France, Norway and Germany (Doran et al., 2018). Although, in some cases such public adaptation can undermine motivation for householders to take adaptation measures (Section 13.2), public adaptation can also increase householder motivations, with perceived efficacy of action a strong predictor of adaptation (*high confidence*) (Moser, 2014; van Valkengoed and Steg,

2019). However, there are also structural and economic barriers to household adaptation due to lack of policy incentives or regulations. For example, water-saving devices in homes could halve consumption, but lack of economic benefits to householders are barriers to adoption; and lack of standards as well as societal hesitation may explain low levels of water reuse in Europe (Section 13.2; EEA, 2017b). Conversely, water meters and higher tariffs have been found to reduce water consumption only in combination with other measures (EEA, 2017b; Bryan et al., 2019).

As well as temporal trends in climate-change risk perception, the literature since AR5 continues to show much heterogeneity (both within and between nations) among householders in respect of risk perception (high confidence). Higher climate-change risk perceptions have been observed in Spain, Portugal, Iceland and Germany (Figure 13.2); at the individual level, women, younger age groups, more educated, left-leaning and those with more 'self-transcendent' values perceive more negative impacts from climate change, although the strength of these relationships varies across European nations (Clayton et al., 2015; Doran et al., 2018; Poortinga et al., 2019; Duijndam and van Beukering, 2021). Stronger evidence exists since AR5 that experience of extreme weather events can shape climate-change risk perceptions, if these events are attributed to climate change or evoke negative emotions (high confidence) (Clayton et al., 2015; Demski et al., 2017; Ogunbode et al., 2019). Proximity to climate hazards does not predict adaptation responses in a straightforward way: in Portugal, those living by the coast were more *likely* to attribute local natural hazards to climate change and to take some adaptive measures (Luís et al., 2017); while waterside residents in flood-prone regions of France and Austria were more resistant to relocation, due to higher place attachment (Adger et al., 2013; Rey-Valette et al., 2019; van Valkengoed and Steg, 2019; Seebauer and Winkler, 2020). Migration from threatened regions is discussed in Section 13.8.1.3.

#### 13.11.3 Adaptation, Transformation and Sustainable Development Goals

The implementation of far-reaching and rapid systemic changes, including both adaptation and mitigation options (de Coninck et al., 2018), remains less researched in societal systems than natural ones (Salomaa, 2020) that enhance multi-level governance and institutional capabilities, and enables lifestyle and behavioural change as well as technology innovation. Adaptation responses across European regions and sectors are more often incremental than transformative (medium confidence), with possible exceptions including water-related examples in, for example, the Netherlands (Section 13.2.2) and some cities (see Box 13.3). Transformative options may be better able to exploit new opportunities and co-benefits (see Box 13.3; Cross-Chapter Box HEALTH in Chapter 7; EEA, 2019a). Transitions towards more adaptive and climateresilient systems are often the result of responses to crises which create windows of opportunity for systemic changes (Chapter 18; Johannessen et al., 2019). This includes extreme weather events, financial crises, for example in Malmö (Anderson, 2014; Isaksson and Heikkinen, 2018), and the COVID-19 pandemic (e.g., Milan), all of which have disrupted the status quo and accelerated innovation and implementation (e.g., Milan; see Box 13.3; Cross-Chapter Box COVID in Chapter 7).

Considerable barriers exist that prevent system transitions from taking place in Europe, including institutional and behavioural lock-ins such as administrative routines, certain types of legislation and dominant paradigms of problem solving (*high confidence*) (Johannessen et al., 2019; Roberts and Geels, 2019). For example, near-term and sectoral decision-making constrains transformative options for water-related risks (Section 13.2). Breaking through these lock-ins requires substantive (i.e., political) will, (un)learning of practices, resources, and evidence of what works. Trade-offs exist between the depth, scope and pace of change in transitioning from one system to another, suggesting that designing system transformations is a delicate balancing act (Termeer et al., 2017). Aspiring in-depth and comprehensive transformational changes might create a consensus framework to which to aspire, but it might not offer concrete perspectives to act on the ground. Taking small steps and quick wins offer an alternative pathway (Termeer and Dewulf, 2018).

Adaptation responses can also be understood in terms of their tradeoffs and synergies with SDGs (Papadimitriou et al., 2019; Bogdanovich and Lipka, 2020). In terms of synergies, analysis of the Russian NAP found that successful completion of the NAP's first phase could lead to significant progress towards 15 of the 17 goals (Bogdanovich and Lipka, 2020). European water adaptation (e.g., flood protection) can similarly support freshwater provision; and water-secured environments support socioeconomic growth (Sadoff et al., 2015) since people and assets tend to accumulate in areas protected from flooding and supplied with water, reducing the incentive for autonomous adaptation (de Moel et al., 2011; Hartmann and Spit, 2016; Di Baldassarre et al., 2018). In health, behavioural measures to reduce mental health impacts (e.g., gardening, active travel) can have broader health benefits (SDG 3) as well as help reduce emissions (Section 13.7; SDGs 7 and 13). Conversely, growing use of air conditioning for humans and livestock represents a potential trade-off between adaptation and mitigation (Sections 13.5-13.7, 13.10). As noted in Section 13.8, addressing poverty (SDG 1)-including energy poverty (SDG 7) and hunger (SDG 2); and addressing inequalities (SDG 10), including gender inequality (SDG 5)-improves resilience to climate impacts for those groups that are disproportionately affected (women, low-income and marginalised groups). Also, more inclusive and fair decision making can enhance resilience (SDG 16; Section 13.4.4), although adaptation measures may also lead to resource conflicts (SDG 16; Section 13.7). Climate adaptation, particularly NbS, also supports ecosystem health (SDGs 14 and 15) (Dzebo et al., 2019).

Economic trade-offs appear to be more common across adaptation strategies, for example, reduced employment arising from land-usechange measures (Papadimitriou et al., 2019). There are also tradeoffs between large-scale mitigation measures (e.g., wind farms) and adaptation options that rely on ecosystem services (e.g., water regulation) (Sections 13.3–13.4); and conversely, some adaptation options (e.g., air conditioning) may negatively impact mitigation. Figure 13.36 summarises the synergies between adaptation and SDGs as identified by 167 European cities in 2019; particularly prominent are reported biodiversity and health benefits most often arising from societal (e.g., informational) and structural (e.g., technological and/or engineering) measures. Beyond the urban context, biodiversity co-benefits from agroecology are also recognised (Section 13.5). Sustainable behaviourchange measures have been found to be particularly *likely* to lead to synergies with SDGs (Papadimitriou et al., 2019).

# Overview of adaptation actions reported in European cities and their co-benefits

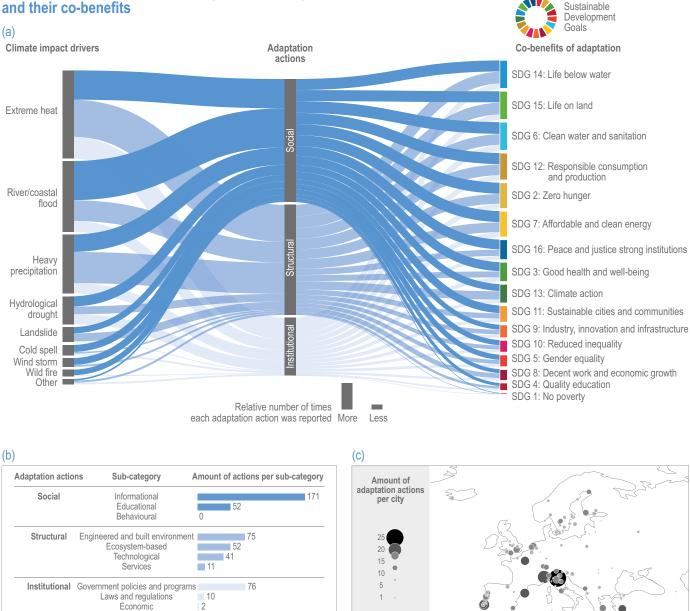


Figure 13.36 | Co-benefits for SDGs from adaptation actions. Shown is how European cities have assessed the sustainability co-benefits of taking adaptation actions. Data were extracted from the Carbon Disclosure Project (CDP) database using the 2019 dataset; of the 861 European cities submitting data, 167 provided data on their adaptation actions, and these data are shown here (CDP, 2019). The CDP categories of climate hazards were re-categorised into WGI Climate Impact Drivers (e.g., cold spell, heavy precipitation); CDP adaptation actions were re-classified into AR5 adaptation options ('social', 'structural' and 'institutional'; 'other' includes actions falling outside these AR5 categories); and CDP co-benefits were re-categorised as SDGs. The upper panel shows that all SDGs except one (SDG 17) were identified as a co-benefit of adaptation, although more environmental co-benefits were identified than social or economic ones. The lower left panel shows that societal actions were most common, followed by structural, then institutional informational measures were particularly common. The lower right panel shows how many actions were taken by different European cities.

52

Other

### FAQ 13.1 | How can climate change affect social inequality in Europe?

The poor and those practising traditional livelihoods are particularly exposed and vulnerable to climate change. They rely more often on food self-provisioning and settle in flood-prone areas. They also often lack the financial resources or the rights to successfully adapt to climate-driven changes. Good practice examples demonstrate that adaptation can reduce inequalities.

Social inequalities in Europe arise from disparities in income, gender, ethnicity, age as well as other social categorisations. In the EU, about 20% of the population (109 million people) live under conditions of poverty or social exclusion. Moreover, poverty is unequally distributed across Europe, with higher poverty levels in EEU. The oldest and youngest in society are often most vulnerable.

The poor and those practising traditional livelihoods are particularly vulnerable and exposed to climate risks. Many depend on food self-provisioning from lakes, the sea and the land. With higher temperatures, the availability of these sources of food is *likely* to be reduced, particularly in SEU. Poorer households often settle in flood-prone areas and are therefore more exposed to flooding. Traditional pastoralist and fishing practices are also negatively affected by climate change across Europe. Semi-migratory reindeer herding, a way of life among Indigenous and traditional communities (i.e., Komi, Sámi, Nenets) in the European Arctic, is threatened by reduced ice and snow cover. Almost 15% of the EU population (in some countries more than 25%) already cannot meet their health care needs for financial reasons, while they are at risk of health impacts from warming.

In addition to being more exposed to climate risks, socially vulnerable groups are also less able to adapt to these risks, because of financial and institutional barriers. More than 20% of people in SEU and EEU live in dwellings that cannot be cooled to comfortable levels during summer. These people are particularly vulnerable to risks from increasing heatwave days in European cities (e.g., when they already face energy poverty). They may also lack the means to protect against flooding or heat (e.g., when they do not own the property). Risk-based insurance premiums, which are intended to help people reduce climate risks, are potentially unaffordable for poor households. The ability to adapt is also often limited for Indigenous people, as they often lack the rights and governance of resources, particularly when in competition with economic interests such as resource mining, oil and gas, forestry and expansion of bioenergy.

Adaptation actions by governments can both increase and decrease social inequality. The installation of new, or the restoration of existing, green spaces may increase land prices and rents due to a higher attractiveness of these areas, leading to potential displacement of population groups who cannot afford higher prices. On the other hand, rewilding and restoration of ecosystems can improve the access of less privileged people to ecosystem services and goods, such as the availability of freshwater. At city level, there are examples of good practice in CRD that consider social equity which integrate a gender-inclusive perspective in its sustainable urban planning, including designing public spaces and transit to ensure that women, persons with disabilities and other groups can access, and feel safe using, these public amenities.

### FAQ 13.2 | What are the limits of adaptation for ecosystems in Europe?

Land, freshwater and ocean organisms and ecosystems across Europe are facing increasing pressures from human activities. Climate change is rapidly becoming an additional and, in the future, a primary threat. Ongoing and projected future changes are too severe and happen too fast for many organisms and ecosystems to adapt. More expensive and better implemented environmental conservation and adaptation measures can slow down, halt, and potentially reverse biodiversity and ecosystem declines, but only at low or intermediate warming.

Ecosystem degradation and biodiversity loss have been evident across Europe since 1950, mainly due to land use and overfishing; however, climate change is becoming a key threat. The unprecedented pace of environmental change has already surpassed the natural adaptive capability of many species, communities and ecosystems in Europe. For instance, the space available for some land ecosystems has shrunk, especially in Europe's polar and mountain areas, due to warming and thawing of permafrost. Across Europe, heatwaves and droughts, and their impacts such as wildfires, add further acute pressures, as seen in the 2018 heatwave, which impacted forest ecosystems and their services. In the Mediterranean Sea, plants and animals cannot shift northward and are negatively affected by marine heatwaves. Food-web dynamics of European ecosystems are disrupted as climate change alters the timing of biological processes, such as spawning and migration of species, and ecosystem composition. Moreover, warming fosters the immigration of invasive species that compete with–and can even out-compete–the native flora and fauna.

In a future with further and even stronger warming, climate change and its many impacts will become increasingly more important threats. Several species and ecosystems are projected to be already at high risk at 2°C GWL, including fishes and lake and river ecosystems. At 3°C GWL, many European ecosystems, such as coastal wetlands, peatlands and forests, are projected to be at much higher risk of being severely disrupted than in a 2°C warmer world. For example, Mediterranean seagrass meadows will *very likely* become extinct due to more frequent, longer and more severe marine heatwaves by 2050. Several wetland and forest plants and animals will be at high risk to be replaced by invasive species that are better adapted to increasingly dry conditions, especially in boreal and Arctic ecosystems.

Current protection and adaptation measures, such as the Natura 2000 network of protected areas, have some positive effects for European ecosystems; however, these policies are not sufficient to effectively curb overall ecosystem decline, especially for the projected higher risks above 2°C GWL. NbS, such as the restoration of wetlands, peatlands and forests, can serve both ecosystem protection and climate-change mitigation through strengthening carbon sequestration. Some climate-change mitigation measures, such as reforestation and restoration of coastal ecosystems, can strengthen conservation measures. These approaches are projected to reduce risks for European ecosystems and biodiversity, especially when internationally coordinated.

Not all climate-change adaptation options are beneficial to ecosystems. When planning and implementing adaptation options and NbS, trade-offs and unintended side effects should be considered. On one hand, engineering coastal protection measures (seawalls, breakwaters and similar infrastructure) in response to SLR reduce the space available for coastal ecosystems. One the other hand, NbS can also have unintended side effects, such as increased methane release from larger wetland areas and large-scale tree planting changing the albedo of the surface.

## FAQ 13.3 | How can people adapt at individual and community level to heatwaves in Europe?

Heatwaves will become more frequent, more intense and will last longer. A range of adaptation measures are available for communities and individuals before, during and after a heatwave strikes. Implementing adaptation measures are important to reduce the risks of future heatwaves.

Heatwaves affect people in different ways; risks are higher for the elderly, pregnant women, small children, people with pre-existing health conditions and low-income groups. By 2050, about half of the European population may be exposed to high or very high risk of heat stress during summer, particularly in SEU and increasingly in EEU and WCE. The severity of heat-related risks will be highest in large cities, due to the UHI effect.

In SEU, people are already aware of the risks of heat extremes. Consequently, governments and citizens have implemented a range of adaptation responses to reduce the impacts of heatwaves; however, there are limits to how much adaptation can be implemented. At 3°C GWL, there will be substantial risks to human lives and productivity, which cannot be avoided. In the parts of Europe where heatwaves are a relatively new phenomenon, such as many parts of NEU and WCE, public awareness of heat extremes is increasing and institutional capacity to respond is growing.

Preparing for heatwaves is an important first step. Implementing and sustaining effective measures, such as national or regional early warning and information systems, heatwave plans and guidelines, and raising public awareness through campaigns, are successful responses. Evidence suggests that such measures have contributed to reduced mortality rates in SEU and WCE. At city level, preparing for heatwaves can sometimes require urban re-design. For example, green–blue spaces, such as recreational parks and ponds in cities, have been shown to reduce the average temperature in cities dramatically and to provide co-benefits, such as improved air quality and recreational space. The use of cool materials in asphalt, increasing reflectivity, green roofs and building construction measures are being considered in urban planning for reducing heat risks. Citizens can prepare themselves by using natural ventilation, using approaches to stay cool in heatwaves, green roofs and green façades on their buildings.

During heatwaves, public information that is targeted at people and social care providers is critical, particularly for the most vulnerable citizens. Governments and NGOs play an important role in informing people about how to prepare and what to do to avoid health impacts and reduce mortality. Coordination between vital emergency and health services is critical. Individuals can take several actions to effectively protect themselves from heat including (a) decrease exposure to high temperatures (e.g., avoid outdoor during hottest times of the day, access cool areas, wear protective and appropriate clothing), (b) keep hydrated (e.g., drink enough proper fluids, avoid alcohol, etc.) and (c) be sensitive to the symptoms of heat illness (dizziness, heavy sweating, fatigue, cool and moist skin with goosebumps when in heat, etc.).

Once the heatwave has ended, evaluation of what worked well and how improvements can be made is key to prepare for the *next* heatwave. Governments can, for example, evaluate whether the early warning systems provided timely and useful information, whether coordination went smoothly and assess the estimated number of lives saved, to determine the effectiveness of the measures implemented. Sharing these lessons learned is critical to allow other cities and regions to plan for heat extremes. After the heatwave, citizens can reflect if their responses were sufficient, whether investments are needed to be better prepared and draw key lessons about what (not) to do when the next heatwave strikes.

## FAQ 13.4 | What opportunities does climate change generate for human and natural systems in Europe?

Not all climate-change impacts across Europe pose challenges and threats to natural communities and human society. In some regions, and for some sectors, opportunities will emerge. Although these opportunities do not outweigh the negative impacts of climate change, considering these in adaptation planning and implementation is important to benefit from them. Nevertheless, Europe will face difficult decisions balancing the trade-offs between the adaptation needs of different sectors, regions and adaptation and mitigation actions.

Opportunities of climate change can be (a) positive effects of warming for specific sectors and regions, such as agriculture in NEU, and (b) co-benefits of transformation of cities or transport measures that reduce the speed and impact of climate change while improving air quality, mental health and well-being. Windows of action for transformation opportunities for large-scale transitions and transformation of our society may be accelerated through new policy initiatives in response to the COVID-19 crisis, such as the European New Green Deal and Building Back Better.

As warming and droughts impact SEU most strongly, direct opportunities from climate change are primarily in northern regions, thereby increasing existing inequalities across Europe. Across Europe, positive effects of climate change are fewer than negative impacts and are typically limited to some aspects of agriculture, forestry, tourism and energy sectors. In the food sector, opportunities emerge by the northward movement of food production zones, increases in plant growth due to CO<sub>2</sub> fertilisation and reduction of heating costs for livestock during cold winters. In the energy sector, positive effects include increased wind energy in the southwest Mediterranean and reduced energy demand for heating across Europe. While climatic conditions for tourist activities are projected to decrease for winter tourism (e.g., insufficient snow amount) and summer tourism in some parts of Europe (e.g., too much heat), conditions may improve during spring and autumn in many European locations. Fewer cold waves will reduce risks on transport infrastructure, such as cracking of road surface, in parts of NEU and EEU particularly by the end of the century.

Indirect opportunities emerge from the co-benefits of implementing adaptation actions. Some of these co-benefits are widespread but need careful consideration in order to be utilised. For example, an NbS approach to adaptation can make cities and settlements more liveable, increase the resilience of agriculture and protect biodiversity. Ecosystem-based adaptation can attract tourists and create recreational space. There are opportunities to mainstream adaptation into other developments and transitions, including the energy or agricultural transitions as well as COVID-19 recovery plans. Transformative solutions to achieve sustainability may be accelerated through larger changes of, for example, behaviour, energy, food or transport, to better exploit new opportunities and co-benefits. Implementation of adaptation actions can also help to make progress towards achieving the SDGs.

Inclusive, equitable and just adaptation is critical for CRD considering SDGs, gender as well as IKLK and practices. Implementation requires political commitment, persistence and consistent action across scales of government. Upfront mobilisation of political, human and financial capital in implementation of adaptation actions is key, even when the benefits are not immediately visible.

# References

- Aalbers, C.B.E.M., D.A. Kamphorst and F. Langers, 2019: Fourteen local governance initiatives in greenspace in urban areas in the Netherlands. Discourses, success and failure factors, and the perspectives of local authorities. *Urban For. Urban Green.*, **42**, 82–99, doi:10.1016/j. ufug.2019.04.019.
- Abi-Samra, N., 2017: Power Grid Resiliency for Adverse Conditions. Power Engineering, Artech House, Norwood, MA, ISBN 978-1630810177. 280 pp.
- Adams, K., et al., 2020: Climate-Resilient Trade and Production: The Transboundary Effects of Climate Change and Their Implications for EU Member States. Stockholm Environment Institute, Stockholm.
- Adger, W.N., et al., 2013: Cultural dimensions of climate change impacts and adaptation. Nat. Clim. Change, 3, 112–117, doi:10.1038/nclimate1666.
- Adger, W.N., I. Brown and S. Surminski, 2018: Advances in risk assessment for climate change adaptation policy. *Philos. Trans. Royal Soc. A Math. Phys. Eng. Sci.*, **376**(2121), doi:10.1098/rsta.2018.0106.
- Aerts, J.C.J.H., et al., 2018: Integrating human behaviour dynamics into flood disaster risk assessment. *Nat. Clim. Change*, 8(3), 193–199, doi:10.1038/ s41558-018-0085-1.
- Aeschbach-Hertig, W. and T. Gleeson, 2012: Regional strategies for the accelerating global problem of groundwater depletion. *Nat. Geosci.*, 5(12), 853–861, doi:10.1038/ngeo1617.
- Aguiar, F.C., et al., 2018: Adaptation to climate change at local level in Europe: an overview. *Environ. Sci. Policy*, 86, 38–63, doi:10.1016/j.envsci.2018.04.010.
- Aguilera, E., et al., 2020: Agroecology for adaptation to climate change and resource depletion in the Mediterranean region. A review. *Agric. Syst.*, **181**(August 2019), 102809–102809, doi:10.1016/j.agsy.2020.102809.
- Airoldi, L. and M.W. Beck, 2007: Loss, status and trends for coastal marine habitats of Europe. Oceanogr. Mar. Biol., 45(45), 345–405.
- Akin, S.-M., P. Martens and M.M.T.E. Huynen, 2015: Climate change and infectious disease risk in Western Europe: a survey of Dutch expert opinion on adaptation responses and actors. *Int. J. Environ. Res. Public Health*, **12**(8), 9726–9749.
- Albizua, A., E. Corbera and U. Pascual, 2019: Farmers' vulnerability to global change in Navarre, Spain: large-scale irrigation as maladaptation. *Reg. Environ. Change*, **19**(4), 1147–1158, doi:10.1007/s10113-019-01462-2.
- Albrecht, G., et al., 2007: Solastalgia: the distress caused by environmental change. *Australas. Psychiatry*, **15**(1\_suppl), S95–S98, doi:10.1080/10398560701701288.
- Alekseev, G.V., et al., 2014: Second Assessment Report on Climate Change and its Consequences in the Russian Federation. Roshydromet, Moscow, ISBN 978-5901579527. 1008 pp.
- Alexander, P., et al., 2018: Adaptation of global land use and management intensity to changes in climate and atmospheric carbon dioxide. *Glob. Change Biol.*, **24**(7), 2791–2809, doi:10.1111/gcb.14110.
- Alexander, P., et al., 2019: Transforming agricultural land use through marginal gains in the food system. *Glob. Environ. Change*, **57**, doi:10.1016/j. gloenvcha.2019.101932.
- Aleynikov, A.A., et al., 2014: Vaigach Island: Nature, Climate and People [in Russian]. WWF, Moscow.
- Alfieri, L., P. Burek, L. Feyen and G. Forzieri, 2015a: Global warming increases the frequency of river floods in Europe. *Hydrol. Earth Syst. Sci.*, **19**(5), 2247– 2260, doi:10.5194/hess-19-2247-2015.
- Alfieri, L., et al., 2018: Multi-model projections of river flood risk in Europe under global warming. *Climate*, **6**(1), doi:10.3390/cli6010016.
- Alfieri, L., L. Feyen and G. Di Baldassarre, 2016: Increasing flood risk under climate change: a pan-European assessment of the benefits of four adaptation strategies. *Clim. Change*, **136**(3), 507–521, doi:10.1007/s10584-016-1641-1.

- Alfieri, L., L. Feyen, F. Dottori and A. Bianchi, 2015b: Ensemble flood risk assessment in Europe under high end climate scenarios. *Glob. Environ. Change Hum. Policy Dimens.*, 35, 199–212, doi:10.1016/j.gloenvcha.2015.09.004.
- Alkhani, R., 2020: Understanding private-sector engagement in sustainable urban development and delivering the climate agenda in Northwestern Europe—A case study of London and Copenhagen. *Sustainability*, **12**(20), doi:10.3390/su12208431.
- Allard, C., 2018: The rationale for the duty to consult indigenous peoples: comparative reflections from nordic and Canadian legal contexts. *Arct. Rev. Law Polit.*, **9**(0), doi:10.23865/arctic.v9.729.
- Alliance Environnement, 2018: *Evaluation Study of the Impact of the CAP on Climate Change and Greenhouse Gas Emissions*. Publications Office of the European Union, Brussels, ISBN 978-9279857973.
- Allison, E.A., 2015: The spiritual significance of glaciers in an age of climate change. Wiley Interdiscip. Rev. Clim. Change, 6(5), 493–508, doi:10.1002/ wcc.354.
- Allwood, G., 2020: Mainstreaming gender and climate change to achieve a just transition to a climate-neutral europe. J. Common Mark. Stud., 58(S1), 173–186, doi:10.1111/jcms.13082.
- Altieri, A.H. and K.B. Gedan, 2015: Climate change and dead zones. *Glob. Change Biol.*, **21**(4), 1395–1406, doi:10.1111/gcb.12754.
- Álvarez-Fernández, I., N. Fernández, N. Sánchez-Carnero and J. Freire, 2017: The management performance of marine protected areas in the North-east Atlantic Ocean. *Mar. Policy*, **76**, 159–168, doi:10.1016/j.marpol.2016.11.031.
- AMAP, 2017: Adaptation Actions for a Changing Arctic: Perspectives from the Barents Area. Arctic Monitoring and Assessment Programme (AMAP), Oslo, Norway, ISBN 978-8279711025.
- Ambelas Skjøth, C., et al., 2019: Predicting abundances of invasive ragweed across Europe using a "top-down" approach. *Sci. Total Environ.*, 686, 212– 222.
- Amengual, J. and D. Alvarez-Berastegui, 2018: A critical evaluation of the Aichi Biodiversity Target 11 and the Mediterranean MPA network, two years ahead of its deadline. *Biol. Conserv.*, **225**, 187–196, doi:10.1016/j. biocon.2018.06.032.
- Ammer, S., et al., 2018: Impact of diet composition and temperature–humidity index on water and dry matter intake of high-yielding dairy cows. J. Anim. Physiol. Anim. Nutr., 102(1), 103–113, doi:10.1111/jpn.12664.
- Ančić, B., M. Domazet and D. Župarić-Iljić, 2019: "For my health and for my friends": exploring motivation, sharing, environmentalism, resilience and class structure of food self-provisioning. *Geoforum*, **106**, 68–77, doi:10.1016/j.geoforum.2019.07.018.
- Anderson, T., 2014: Malmo: a city in transition. *Cities*, **39**, 10–20, doi:10.1016/j. cities.2014.01.005.
- Andersson, E. and E.C.H. Keskitalo, 2018: Adaptation to climate change? Why business-as-usual remains the logical choice in Swedish forestry. *Glob. Environ. Change*, 48, 76–85, doi:10.1016/j.gloenvcha.2017.11.004.
- Andersson, L., et al., 2015: Underlag till kontrollstation 2015 för anpassning till ett förändrat klimat. SMHI, SE-601 76, Norrköping, Sverige, https://www. smhi.se/polopoly\_fs/1.86329!/Menu/general/extGroup/attachmentColHold/ mainCol1/file/Klimatologi%20Nr%2012.pdf. Accessed 2020.
- André, K., et al., 2017: Analysis of Swedish forest owners' information and knowledge-sharing networks for decision-making: insights for climate change communication and adaptation. *Environ. Manaq.*, 59(6), 885–897.
- Anisimov, O., V. Kokorev and Y. Zhiltcova, 2017: Arctic ecosystems and their services under changing climate: predictive-modeling assessment. *Geogr. Rev.*, **107**(1), 108–124, doi:10.1111/j.1931-0846.2016.12199.x.
- Anthonj, C., et al., 2020: A systematic review of water, sanitation and hygiene among Roma communities in Europe: situation analysis, cultural context, and obstacles to improvement. *Int. J. Hyg. Environ. Health*, **226**, 113506, doi:10.1016/j.ijheh.2020.113506.

- Antonioli, F., et al., 2017: Sea-level rise and potential drowning of the Italian coastal plains: flooding risk scenarios for 2100. *Quat. Sci. Rev.*, **158**, 29–43, doi:10.1016/j.quascirev.2016.12.021.
- Anzures-Olvera, F., et al., 2019: The impact of hair coat color on physiological variables, reproductive performance and milk yield of Holstein cows in a hot environment. J. Therm. Biol., 81(January), 82–88, doi:10.1016/j. jtherbio.2019.02.020.
- Aparicio, Á., 2017: Transport adaptation policies in Europe: from incremental actions to long-term visions. *Transp. Res. Procedia*, **25**, 3529–3537, doi:10.1016/j.trpro.2017.05.277.
- Araos, M., S.E. Austin, L. Berrang-Ford and J.D. Ford, 2015: Public health adaptation to climate change in large cities: a global baseline. *Int. J. Health Serv.*, 46(1), 53–78, doi:10.1177/0020731415621458.
- Arctic Council, 2013: Arctic Biodiversity Assessment: Status and Trends in Arctic Biodiversity [Barry, T., D. Berteaux and H. Bültmann (eds.)]. The Conservation of Arctic Flora and Fauna, Akureyri, Iceland, ISBN 978-9935431226. 674 pp.
- Arnell, N.W., et al., 2019: The global and regional impacts of climate change under representative concentration pathway forcings and shared socioeconomic pathway socioeconomic scenarios. *Environ. Res. Lett.*, 14(8), 84046, doi:10.1088/1748–9326/ab35a6.
- Arns, A., et al., 2017: Sea-level rise induced amplification of coastal protection design heights. *Sci. Rep.*, **7**, doi:10.1038/srep40171.
- Arrigo, K.R. and G.L. van Dijken, 2015: Continued increases in Arctic Ocean primary production. *Prog. Oceanogr.*, **136**, 60–70, doi:10.1016/j. pocean.2015.05.002.
- Asse, D., et al., 2018: Warmer winters reduce the advance of tree spring phenology induced by warmer springs in the Alps. *Agric. For. Meteorol.*, 252, 220–230, doi:10.1016/j.agrformet.2018.01.030.
- Åström, C., et al., 2017: Vulnerability reduction needed to maintain current burdens of heat-related mortality in a changing climate—magnitude and determinants. *Int. J. Environ. Res. Public Health*, **14**(7), doi:10.3390/ ijerph14070741.
- Åström, C., et al., 2013: Heat-related respiratory hospital admissions in Europe in a changing climate: a health impact assessment. *BMJ Open*, **3**(1), doi:10.1136/bmjopen-2012-001842.
- Åström Daniel, et al., 2016: Evolution of minimum mortality temperature in Stockholm, Sweden, 1901–2009. *Environ. Health Perspect.*, **124**(6), 740– 744, doi:10.1289/ehp.1509692.
- Athanasiou, P., et al., 2019: Global distribution of nearshore slopes with implications for coastal retreat. *Earth Syst. Sci. Data*, **11**(4), 1515–1529, doi:10.5194/essd-11-1515-2019.
- Atsalis, A., S. Mirasgedis, C. Tourkolias and D. Diakoulaki, 2016: Fuel poverty in Greece: quantitative analysis and implications for policy. *Energy Build.*, **131**, 87–98, doi:10.1016/j.enbuild.2016.09.025.
- Atteridge, A. and E. Remling, 2018: Is adaptation reducing vulnerability or redistributing it? Wiley Interdiscip. Rev. Change, 9(1), doi:10.1002/wcc.500.
- Austin, S.E., et al., 2016: Public health adaptation to climate change in OECD countries. *Int. J. Environ. Res. Public Health*, **13**(9), 889, doi:10.3390/ ijerph13090889.
- Austin, S.E., et al., 2019: Enabling local public health adaptation to climate change. Soc. Sci. Med., 220, 236–244, doi:10.1016/j.socscimed.2018.11.002.
- Austin, S.E., et al., 2018: Intergovernmental relations for public health adaptation to climate change in the federalist states of Canada and Germany. *Glob. Environ. Change*, **52**, 226–237, doi:10.1016/j.gloenvcha.2018.07.010.
- Averchenkova, A., et al., 2016: Multinational and large national corporations and climate adaptation: are we asking the right questions? A review of current knowledge and a new research perspective: Multinational and large national corporations and climate adaptation. *Wiley Interdiscip. Rev. Clim. Change*, **7**(4), 517–536, doi:10.1002/wcc.402.
- Babovic, F. and A. Mijic, 2019: The development of adaptation pathways for the long-term planning of urban drainage systems. J. Flood Risk Manag., 12(S2), e12538, doi:10.1111/jfr3.12538.

- Bachner, G., B. Bednar-Friedl and N. Knittel, 2019: How does climate change adaptation affect public budgets? Development of an assessment framework and a demonstration for Austria. *Mitig. Adapt. Strateg. Glob. Change*, 24, 1325–1341, doi:10.1007/s11027-019-9842-3.
- Backer, H., et al., 2010: HELCOM Baltic Sea Action Plan a regional programme of measures for the marine environment based on the Ecosystem Approach. *Mar. Pollut. Bull.*, **60**(5), 642–649, doi:10.1016/j.marpolbul.2009.11.016.
- Baird, D., et al., 2019: Ecosystem response to increasing ambient water temperatures due to climate warming in the Sylt-Rømø Bight, northern Wadden Sea, Germany. *Estuar. Coast. Shelf Sci.*, **106322**, doi:10.1016/j. ecss.2019.106322.
- Baker-Austin, C., J. Trinanes, N. Gonzalez-Escalona and J. Martinez-Urtaza, 2017: Non-cholera vibrios: the microbial barometer of climate change. *Trends Microbiol.*, 25(1), 76–84, doi:10.1016/j.tim.2016.09.008.
- Bamberg, S., T. Masson, K. Brewitt and N. Nemetschek, 2017: Threat, coping and flood prevention – a meta-analysis. J. Environ. Psychol., 54, 116–126, doi:10.1016/j.jenvp.2017.08.001.
- Bank of England, 2015: The Impact of Climate Change on the UK Insurance Sector. London, https://www.bankofengland.co.uk/-/media/boe/files/ prudential-regulation/publication/impact-of-climate-change-on-the-ukinsurance-sector.pdf. (87 pp). Accessed 2021.
- Bank of England, 2019: A Framework for Assessing Financial Impacts of Physical Climate Change – a Practitioner's Aide for the General Insurance Sector. Bank of England, London. 85 pp.
- Barange, M., et al., 2014: Impacts of climate change on marine ecosystem production in societies dependent on fisheries. *Nat. Clim. Change*, 4(3), 211–216, doi:10.1038/nclimate2119.
- Barredo, J., G. Caudullo and A. Dosio, 2016: Mediterranean habitat loss under future climate conditions: assessing impacts on the Natura 2000 protected area network. *Appl. Geogr.*, **75**, 83–92, doi:10.1016/j.apgeog.2016.08.003.
- Barredo, J.I., A. Mauri and G. Caudullo, 2020: Impacts of Climate Change in European Mountains — Alpine Tundra Habitat Loss and Treeline Shifts Under Future Global Warming. EUR 30084 EN. Publications Office of the European Union, Luxembourg. 64 pp.
- Barriopedro, D., et al., 2011: The hot summer of 2010: redrawing the temperature record map of Europe. *Science*, **332**(6026), 220–224, doi:10.1126/science.1201224.
- Barth, N.-C. and P. Döll, 2016: Assessing the ecosystem service flood protection of a riparian forest by applying a cascade approach. *Ecosyst. Serv.*, 21, 39– 52, doi:10.1016/j.ecoser.2016.07.012.
- Bartok, B., et al., 2017: Projected changes in surface solar radiation in CMIP5 global climate models and in EURO-CORDEX regional climate models for Europe. *Clim. Dyn.*, **49**(7-8), 2665–2683, doi:10.1007/s00382-016-3471-2.
- Batista, M.I. and H.N. Cabral, 2016: An overview of Marine Protected Areas in SW Europe: factors contributing to their management effectiveness. *Ocean Coast. Manag.*, **132**, 15–23, doi:10.1016/j.ocecoaman.2016.07.005.
- Batten, S., R. Sowerbutts and M. Tanaka, 2016: *Let's Talk About the Weather: The Impact of Climate Change on Central Banks*. Bank of England, London, https://www.ssrn.com/abstract=2783753. Accessed 2019.
- Battiston, S., et al., 2017: A climate stress-test of the financial system. *Nat. Clim. Change*, **7**(4), 283–288, doi:10.1038/nclimate3255.
- Baudron, A.R., et al., 2020: Changing fish distributions challenge the effective management of European fisheries. *Ecography*, 43(4), 494–505, doi:10.1111/ ecog.04864.
- Beaumont, N.J., et al., 2014: The value of carbon sequestration and storage in coastal habitats. *Estuar. Coast. Shelf Sci.*, **137**, 32–40, doi:10.1016/j. ecss.2013.11.022.
- Beaven, R.P., et al., 2020: Future challenges of coastal landfills exacerbated by sea level rise. Waste Manag., 105, 92–101, doi:10.1016/j.wasman.2020.01.027.
- Becker, A., A.K.Y. Ng, D. McEvoy and J. Mullett, 2018: Implications of climate change for shipping: ports and supply chains. *Wiley Interdiscip. Rev. Change*, 9(2), doi:10.1002/wcc.508.

Begg, C., 2018: Power, responsibility and justice: a review of local stakeholder Berry, P.M., et al., 2015: Cross

- participation in European flood risk management. *Local Environ.*, **23**(4), 383–397, doi:10.1080/13549839.2017.1422119. BEIS, 2019: *BEIS Public Attitudes Tracker: Wave 29 – Key Findings*. https://www.
- gov.uk/government/collections/public-attitudes-tracking-survey. Accessed 2021.
- Bekkby, T., et al., 2020: Habitat features and their influence on the restoration potential of marine habitats in Europe. *Front. Mar. Sci.*, 7, 184, doi:10.3389/ fmars.2020.00184.
- Beland Lindahl, K., A. Johansson, A. Zachrisson and R. Viklund, 2018: Competing pathways to sustainability? Exploring conflicts over mine establishments in the Swedish mountain region. *J. Environ. Manag.*, **218**, 402–415, doi:10.1016/j.jenvman.2018.04.063.
- Beland Lindahl, K., et al., 2017: The Swedish forestry model: more of everything? For. Policy Econ., 77, 44–55, doi:10.1016/j.forpol.2015.10.012.
- Bellis, J., M. Longden, J. Styles and S. Dalrymple, 2021: Using macroecological species distribution models to estimate changes in the suitability of sites for threatened species reintroduction. *Ecol. Solut. Evid.*, 2(1), e12050, doi:10.1002/2688-8319.12050.
- Belyakova, P.A., V.M. Moreido and A.I. Pyankova, 2018: Flood fatalities age and gender structure analysis in Russia in 2000–2014. In: *Third Vinogradov's Readings. Facets of Hydrology* [Makarieva, O.M.(ed.)]. High technology, Saint Pitersburg, Russia, pp. 849–853.
- Ben-Ari, T., et al., 2018: Causes and implications of the unforeseen 2016 extreme yield loss in the breadbasket of France. *Nat. Commun.*, 9(1), doi:10.1038/ s41467-018-04087-x.
- Beniston, M., et al., 2018: The European mountain cryosphere: a review of its current state, trends, and future challenges. *Cryosphere*, **12**(2), 759–794, doi:10.5194/tc-12-759-2018.
- Bennema, F.P., 2018: Long-term occurrence of Atlantic bluefin tuna Thunnus thynnus in the North Sea: contributions of non-fishery data to population studies. *Fish. Res.*, **199**(February 2017), 177–185, doi:10.1016/j. fishres.2017.11.019.
- Benson, D. and I. Lorenzoni, 2017: Climate change adaptation, flood risks and policy coherence in integrated water resources management in England. *Reg. Environ. Change*, **17**(7), 1921–1932, doi:10.1007/s10113-016-0959-6.
- Benveniste, H., M. Oppenheimer and M. Fleurbaey, 2020: Effect of border policy on exposure and vulnerability to climate change. *Proc. Natl. Acad. Sci.*, 117(43), 26692–26702, doi:10.1073/pnas.2007597117.
- Benzie, M., T.R. Carter, H. Carlsen and R. Taylor, 2019: Cross-border climate change impacts: implications for the European Union. *Reg. Environ. Change*, 19(3), 763–776, doi:10.1007/s10113-018-1436-1.
- Benzie, M. and A. Persson, 2019: Governing borderless climate risks: moving beyond the territorial framing of adaptation. *Int. Environ. Agreem. Polit. Law Econ.*, **19**, 369–393.
- Berberoglu, S., et al., 2020: Spatial and temporal evaluation of soil erosion in Turkey under climate change scenarios using the Pan-European Soil Erosion Risk Assessment (PESERA) model. *Environ. Monit. Assess.*, **192**(8), 491, doi:10.1007/s10661-020-08429-5.
- Berdalet, E., et al., 2017: GlobalHAB a new program to promote international research, observations, and modeling of harmful algal blooms in aquatic systems. *Oceanography*, **30**(1), 70–81, doi:10.5670/oceanog.2017.111.
- Berkhout, F., et al., 2015: European policy responses to climate change: progress on mainstreaming emissions reduction and adaptation. *Reg. Environ. Change*, **15**(6), 949–959, doi:10.1007/s10113-015-0801-6.
- Bernabucci, U., et al., 2014: The effects of heat stress in Italian Holstein dairy cattle. J. Dairy Sci., 97(1), 471–486, doi:10.3168/jds.2013-6611.
- Berry, P., R. Betts, P. Harrison and A. Sanchez-Arcilla, 2017: *High-end Climate Change in Europe. Impacts, Vulnerability and Adaption*. Pensof Publishers, Sofia.
- Berry, P., et al., 2018: Assessing health vulnerabilities and adaptation to climate change: a review of international progress. *Int. J. Environ. Res. Public Health*, 15(12), 2626.

- Berry, P.M., et al., 2015: Cross-sectoral interactions of adaptation and mitigation measures. *Clim. Change*, **128**(3-4), 381–393, doi:10.1007/s10584-014-1214-0.
- Bertoldi, P., et al., 2020: Covenant of Mayors: 2019 Assessment. EUR 30088 EN, Publications Office of the European Union, Luxembourg, doi:10.2760/49444 . (63 pp).
- Bett, B., et al., 2017: Effects of climate change on the occurrence and distribution of livestock diseases. *Prev. Vet. Med.*, **137**(November 2015), 119–129, doi:10.1016/j.prevetmed.2016.11.019.
- Bevacqua, E., et al., 2019: Higher probability of compound flooding from precipitation and storm surge in Europe under anthropogenic climate change. Sci. Adv., 5(9), eaaw5531, doi:10.1126/sciadv.aaw5531.
- Bezuglova, O.S., O.G. Nazarenko and I.N. Ilyinskaya, 2020: Dynamics of land degradation in the Rostov region. *Arid Ecosyst.*, 26, 10–15.
- Biedermann, T., et al., 2019: Birch pollen allergy in Europe. Allergy, 74(7), 1237– 1248, doi:10.1111/all.13758.
- Biesbroek, G.R., et al., 2010: Europe adapts to climate change: comparing national adaptation strategies. *Glob. Environ. Change*, **20**(3), 440–450, doi:10.1016/j.gloenvcha.2010.03.005.
- Biesbroek, R., 2021: Policy integration and climate change adaptation. *Curr. Opin. Environ. Sustain.*, **52**, 75–81. doi:10.1016/j.cosust.2021.07.003.
- Biesbroek, R. and J.J.L. Candel, 2019: Mechanisms for policy (dis)integration: explaining food policy and climate change adaptation policy in the Netherlands. *Policy Sci.*, doi:10.1007/s11077-019-09354-2.
- Biesbroek, R. and A. Delaney, 2020: Mapping the evidence of climate change adaptation policy instruments in Europe. *Environ. Res. Lett.*, **15**(8), 83005– 83005, doi:10.1088/1748-9326/ab8fd1.
- Bindoff, N.L., W.L. Cheung and J.G. Kairo, 2019: Chapter 5: Changing ocean, marine ecosystems, and dependent communities. In: SROOC.
- Bird, D.N., et al., 2016: Modelling climate change impacts on and adaptation strategies for agriculture in Sardinia and Tunisia using AquaCrop and value-at-risk. *Sci. Total Environ.*, **543**, 1019–1027, doi:10.1016/j. scitotenv.2015.07.035.
- Bird, D.N., et al., 2019: Estimating the daily peak and annual total electricity demand for cooling in Vienna, Austria by 2050. Urban Clim., 28, doi:10.1016/j.uclim.2019.100452.
- Bisaro, A. and J. Hinkel, 2018: Mobilizing private finance for coastal adaptation: a literature review. WIREs Clim. Change, **9**(3), e514, doi:10.1002/wcc.514.
- Bisbis, M.B., N.S. Gruda and M.M. Blanke, 2019: Securing horticulture in a changing climate – a mini review. *Horticulturae*, 5(3), doi:10.3390/ horticulturae5030056.
- Bisselink, B., et al., 2018: Impact of a Changing Climate, Land Use, and Water Usage on Europe's Water Resources, 86–86. Publications Office of the European Union, Luxembourg. ISBN 978-9279802874.
- Bisselink, B., et al., 2020: Climate Change and Europe's Water Resources. EUR 29130 EN, Publications Office of the European Union, Luxembourg. ISBN 978-9276103981.
- Bjorst, L.R. and C. Ren, 2015: Steaming up or staying cool? Tourism development and Greenlandic futures in the light of climate change. *Arct. Anthropol.*, **52**(1), 91–101, doi:10.3368/aa.52.1.91.
- Blanchet, M.-A., et al., 2019: How vulnerable is the European seafood production to climate warming? *Fish. Res.*, **209**, 251–258, doi:10.1016/j. fishres.2018.09.004.
- Blauhut, V., L. Gudmundsson and K. Stahl, 2015: Towards pan-European drought risk maps: quantifying the link between drought indices and reported drought impacts. *Environ. Res. Lett.*, **10**(1), 14008, doi:10.1088/1748-9326/10/1/014008.
- Bloemen, P.J.T.M., et al., 2019: DMDU into practice: adaptive delta management in the Netherlands. In: *Decision Making under Deep Uncertainty: From Theory to Practice* [Marchau, V.A.W.J., W.E. Walker, P.J.T.M. Bloemen and S.W. Popper (eds.)]. Springer International Publishing, Cham, pp. 321–351. ISBN 978-3030052522.

Blöschl, G., et al., 2017: Changing climate shifts timing of European floods. Science, 357(6351), 588–590, doi:10.1126/science.aan2506.

- Blöschl, G., et al., 2020: Current European flood-rich period exceptional compared with past 500 years. *Nature*, **583**(7817), 560–566, doi:10.1038/ s41586-020-2478-3.
- BMUB, 2017: Achieving Aims Together. The Federal Environment Ministry's International Climate Initiative. Review of Activities 2015 to 2016. Federal Ministry for the Environment, Nature Conservation, Building and Nuclear Safety (BMUB), Berlin.
- Bobretsov, A.V., T.K. Tertitsa and V.P. Teplova, 2019: The Impact of climate change on the phenology of plants and animals of the south-eastern part of the Komi Republic (the Pechora-Ilych biosphere reserve). *Probl. Ecol. Monit. Ecosyst. Model.*, **18**(4), 74–93, doi:10.21513/0207-2564-2017-4-74-93.
- Bock, A., et al., 2014: Changes in first flowering dates and flowering duration of 232 plant species on the island of Guernsey. *Glob. Change Biol.*, 20(11), 3508–3519, doi:10.1111/gcb.12579.
- Boé, J., S. Somot, L. Corre and P. Nabat, 2020: Large discrepancies in summer climate change over Europe as projected by global and regional climate models: causes and consequences. *Clim. Dyn.*, **54**(5), 2981–3002, doi:10.1007/s00382-020-05153-1.
- Boeckmann, M. and T.A. Joyner, 2014: Old health risks in new places? An ecological niche model for *I.ricinus* tick distribution in Europe under a changing climate. *Health Place*, **30**, 70–77.
- Boeckmann, M. and H. Zeeb, 2014: Using a social justice and health framework to assess European climate change adaptation strategies. *Int. J. Environ. Res. Public Health*, **11**(12), 12389–12411.
- Boer, M.M., et al., 2017: Changing weather extremes call for early warning of potential for catastrophic fire. *Earth's Future*, 5(12), 1196–1202, doi:10.1002/2017EF000657.
- Bogdanovich, A.Y. and O.N. Lipka, 2020: The synergy of the climate global sustainable development goal and the National adapatation plan in Russia. *Probl. Environ. Monit. Model. Ecosyst.* **31**(3-4), 7–31, doi:10.21513/0207-2564-2020-3-07-32.
- Boiffin, J., V. Badeau and N. Bréda, 2017: Species distribution models may misdirect assisted migration: insights from the introduction of Douglas-fir to Europe. *Ecol. Appl.*, 27(2), 446–457, doi:10.1002/eap.1448.
- Bokhorst, S., et al., 2016: Changing Arctic snow cover: a review of recent developments and assessment of future needs for observations, modelling, and impacts. *Ambio*, 45(5), 516–537, doi:10.1007/s13280-016-0770-0.
- Bollinger, L.A. and G.P.J. Dijkema, 2016: Evaluating infrastructure resilience to extreme weather – the case of the Dutch electricity transmission network. *Eur. J. Transp. Infrastruct. Res.*, **16**(1), 214–239.
- Boost, M. and L. Meier, 2017: Resilient practices of consumption in times of crisis – biographical interviews with members of vulnerable households in Germany. *Int. J. Consum. Stud.*, 41(4), 371–378, doi:10.1111/ijcs.12346.
- Booth, L., et al., 2020: Simulating synergies between Climate Change Adaptation and Disaster Risk Reduction stakeholders to improve management of transboundary disasters in Europe. Int. J. Disaster Risk Reduct., 49, 101668– 101668, doi:10.1016/j.ijdrr.2020.101668.
- Borderon, M., et al., 2019: Migration influenced by environmental change in Africa: a systematic review of empirical evidence. *Demogr. Res.*, **41**(18), 491–544.
- Borrelli, P., et al., 2016: Effect of good agricultural and environmental conditions on erosion and soil organic carbon balance: a national case study. *Land Use Policy*, **50**, 408–421, doi:10.1016/j.landusepol.2015.09.033.
- Borrelli, P., et al., 2017: An assessment of the global impact of 21st century land use change on soil erosion. *Nat. Commun.*, 8(1), 2013, doi:10.1038/ s41467-017-02142-7.
- Borrelli, P., et al., 2020: Land use and climate change impacts on global soil erosion by water (2015–2070). *Proc. Natl. Acad. Sci.*, **117**(36), 21994–22001, doi:10.1073/pnas.2001403117.
- Borsheim, K.Y., 2017: Bacterial and primary production in the Greenland Sea. J. Mar. Syst., 176, 54–63, doi:10.1016/j.jmarsys.2017.08.003.

- Bosello, F., et al., 2018: Economy-wide impacts of climate mitigation and adaptation strategies across European regions. In: Adapting to Climate Change in Europe [Sanderson, H., M. Hilden, D. Russel, G. Penha-Lopes, and A. Capriolo (eds.)]. Elsevier Inc., Amsterdam, doi:10.1016/C2016-0-02106-X.
- Bosson, J.B., M. Huss and E. Osipova, 2019: Disappearing world heritage glaciers as a keystone of nature conservation in a changing climate. *Earth's Future*, 7(4), 469–479, doi:10.1029/2018EF001139.
- Bouwer, L.M. and S.N. Jonkman, 2018: Global mortality from storm surges is decreasing. *Environ. Res. Lett.*, **13**(1), 14008, doi:10.1088/1748-9326/ aa98a3.
- Bouzarovski, S. and S. Petrova, 2015: A global perspective on domestic energy deprivation: overcoming the energy poverty–fuel poverty binary. *Energy Res. Soc. Sci.*, **10**, 31–40, doi:10.1016/j.erss.2015.06.007.
- Bowler, D.E., L. Buyung-Ali, T.M. Knight and A.S. Pullin, 2010: Urban greening to cool towns and cities: a systematic review of the empirical evidence. *Landsc. Urban Plan.*, **97**(3), 147–155, doi:10.1016/j.landurbplan.2010.05.006.
- Brand, J.H., K.L. Spencer, F.T. O'shea and J.E. Lindsay, 2018: Potential pollution risks of historic landfills on low-lying coasts and estuaries. *WIREs Water*, 5(1), e1264, doi:10.1002/wat2.1264.
- Brás, T.A., J. Jägermeyr and J. Seixas, 2019: Exposure of the EU-28 food imports to extreme weather disasters in exporting countries. *Food Sec.*, **11**(6), 1373– 1393, doi:10.1007/s12571-019-00975-2.
- Brás, T.A., J. Seixas, N. Carvalhais and J. Jägermeyr, 2021: Severity of drought and heatwave crop losses tripled over the last five decades in Europe. *Environ. Res. Lett.*, doi:10.1088/1748-9326/abf004.
- Brasseur, G.P. and L. Gallardo, 2016: Climate services: lessons learned and future prospects. *Earths Future*, 4(3), 79–89, doi:10.1002/2015ef000338.
- Brattland, C. and T. Mustonen, 2018: How traditional knowledge comes to matter in Atlantic salmon governance in Norway and Finland. ARCTIC, 71(4), 365–482, doi:10.14430/arctic4751.
- Bright, R.M., et al., 2017: Local temperature response to land cover and management change driven by non-radiative processes. *Nat. Clim. Change*, 7, 296, doi:10.1038/nclimate3250.
- Brink, E. and C. Wamsler, 2018: Collaborative governance for climate change adaptation: mapping citizen–municipality interactions. *Environ. Policy Gov.*, 28(2), 82–97, doi:10.1002/eet.1795.
- Brink, E. and C. Wamsler, 2019: Citizen engagement in climate adaptation surveyed: the role of values, worldviews, gender and place. J. Clean. Prod., 209, 1342–1353, doi:10.1016/j.jclepro.2018.10.164.
- Brodie, J., et al., 2014: The future of the northeast Atlantic benthic flora in a high CO2 world. *Ecol. Evol.*, 4(13), 2787–2798, doi:10.1002/ece3.1105.
- Brugger, J., K.W. Dunbar, C. Jurt and B. Orlove, 2013: Climates of anxiety: comparing experience of glacier retreat across three mountain regions. *Emot. Space Soc.*, 6, 4–13, doi:10.1016/j.emospa.2012.05.001.
- Bruno, J.F., et al., 2018: Climate change threatens the world's marine protected areas. Nat. Clim. Change, 8(6), 499–503, doi:10.1038/s41558-018-0149-2.
- Bruno Soares, M., M. Alexander and S. Dessai, 2018: Sectoral use of climate information in Europe: a synoptic overview. *Clim. Serv.*, 9, 5–20, doi:10.1016/j.cliser.2017.06.001.
- Bryan, K., S. Ward, S. Barr and D. Butler, 2019: Coping with drought: perceptions, intentions and decision-stages of South West England households. *Water Resour. Manag.*, 33(3), 1185–1202, doi:10.1007/s11269-018-2175-2.
- Bryn, A. and K. Potthoff, 2018: Elevational treeline and forest line dynamics in Norwegian mountain areas – a review. *Landsc. Ecol.*, 33(8), 1225–1245, doi:10.1007/s10980-018-0670-8.
- Bryndum-Buchholz, A., et al., 2020: Climate-change impacts and fisheries management challenges in the North Atlantic Ocean. *Mar. Ecol. Prog. Ser.*, 648, 1–17.
- Bryndum-Buchholz, A., et al., 2019: Twenty-first-century climate change impacts on marine animal biomass and ecosystem structure across ocean basins. *Glob. Change Biol.*, 25(2), 459–472, doi:10.1111/gcb.14512.
- Bubeck, P., et al., 2019: Global warming to increase flood risk on European railways. *Clim. Change*, **155**(1), 19–36, doi:10.1007/s10584-019-02434-5.

- Bubeck, P., et al., 2017: Explaining differences in flood management approaches in Europe and in the USA a comparative analysis. *J. Flood Risk Manag.*, **10**(4), 436–445, doi:10.1111/jfr3.12151.
- Buhaug, H., et al., 2014: One effect to rule them all? A comment on climate and conflict. *Clim Change*, **127**(3–4), 391–397.
- Bukvareva, E.N. and D.G. Zamolodchikov, 2016: Ecosystem Services of Russia: Prototype of the National Report [Bukvareva, E. N. and D. G. Zamolodchikov (eds.)]. Services of Terrestrial Ecosystems, Vol. 1. Publishing house of the Center for Wildlife Conservation, Moscow. 148 pp. Available at: https://teeb. biodiversity.ru/publications/Ecosystem-Services-Russia\_V1\_eng\_web.pdf.
- Buras, A., A. Rammig and C.S. Zang, 2020: Quantifying impacts of the 2018 drought on European ecosystems in comparison to 2003. *Biogeosciences*, 17(6), 1655–1672, doi:10.5194/bg-17-1655-2020.
- Burbidge, R., (2018): Adapting aviation to a changing climate: key priorities for action. J. Air Transp. Manag., 71, 167–174, doi:10.1016/j. jairtraman.2018.04.004.
- Büscher, J.V., A.U. Form and U. Riebesell, 2017: Interactive effects of ocean acidification and warming on growth, fitness and survival of the cold-water coral Lophelia pertusa under different food availabilities. *Front. Mar. Sci.*, 4(APR), doi:10.3389/fmars.2017.00101.
- Buser, M., 2020: Coastal adaptation planning in Fairbourne, Wales: lessons for climate change adaptation. *Plan. Pract. Res.*, **35**(2), 127–147, doi:10.1080/0 2697459.2019.1696145.
- Byers, E., et al., 2018: Global exposure and vulnerability to multi-sector development and climate change hotspots. *Environ. Res. Lett.*, **13**(5), 55012–55012, doi:10.1088/1748-9326/aabf45.
- Byers, E.A., et al., 2016: Water and climate risks to power generation with carbon capture and storage. *Environ. Res. Lett.*, **11**(2), 24011, doi:10.1088/1748-9326/11/2/024011.
- Cadier, C., E. Bayraktarov, R. Piccolo and M.F. Adame, 2020: Indicators of coastal wetlands restoration success: a systematic review. *Front. Mar. Sci.*, 7, 600220, doi:10.3389/fmars.2020.600220.
- Caffarra, A., et al., 2012: Modelling the impact of climate change on the interaction between grapevine and its pests and pathogens: European grapevine moth and powdery mildew. *Agric. Ecosyst. Environ.*, **148**, 89–101, doi:10.1016/j.agee.2011.11.017.
- Caffarra, A., F. Zottele, E. Gleeson and A. Donnelly, 2014: Spatial heterogeneity in the timing of birch budburst in response to future climate warming in Ireland. *Int. J. Biometeorol.*, 58(4), 509–519, doi:10.1007/s00484-013-0720-5.
- Callaghan, M.W., J.C. Minx and P.M. Forster, 2020: A topography of climate change research. *Nat. Clim. Change*, **10**(2), 118–123, doi:10.1038/s41558-019-0684-5.
- Cameron, R.W.F., J.E. Taylor and M.R. Emmett, 2014: What's 'cool' in the world of green façades? How plant choice influences the cooling properties of green walls. *Build. Environ.*, **73**, 198–207, doi:10.1016/j.buildenv.2013.12.005.
- Cammalleri, C., et al., 2020: *Global Warming and Drought Impacts in the EU*. Publications Office of the European Union, Luxembourg. ISBN 978-92-76-12947-9.
- Campiglio, E., et al., 2018: Climate change challenges for central banks and financial regulators. *Nat. Clim. Change*, **8**(6), 462–468, doi:10.1038/s41558-018-0175-0.
- Campos, J.C., et al., 2021: Using fire to enhance rewilding when agricultural policies fail. *Sci. Total Environ.*, **755**, 142897, doi:10.1016/j. scitotenv.2020.142897.
- Camus, P., et al., 2019: Probabilistic assessment of port operation downtimes under climate change. *Coast. Eng.*, **147**, 12–24, doi:10.1016/j. coastaleng.2019.01.007.
- Canosa, I. V., et al., 2020: Progress in climate change adaptation in the Arctic. *Environ. Res. Lett.*, **15**(9), 93009, doi:10.1088/1748-9326/ab9be1.
- Caporin, M. and F. Fontini, 2016: Chapter 5 damages evaluation, periodic floods, and local sea level rise: the case of Venice, Italy. In: *Handbook of*

*Environmental and Sustainable Finance* [Ramiah, V. and G.N. Gregoriou(eds.)]. Academic Press, San Diego, pp. 93–110. ISBN 978-0128036150.

- Capstick, S., et al., 2015: International trends in public perceptions of climate change over the past quarter century. *Wiley Interdiscip. Rev. Clim. Change*, 6(1), 35–61, doi:10.1002/wcc.321.
- Capuzzo, E., et al., 2018: A decline in primary production in the North Sea over 25 years, associated with reductions in zooplankton abundance and fish stock recruitment. *Glob. Change Biol.*, 24(1), e352–e364, doi:10.1111/ gcb.13916.
- Carmona, R., et al., 2016a: Geographical variation in relative risks associated with cold waves in Spain: the need for a cold wave prevention plan. *Environ. Int.*, **88**, 103–111.
- Carmona, R., et al., 2016b: Mortality attributable to extreme temperatures in Spain: a comparative analysis by city. *Environ. Int.*, **91**, 22–28, doi:10.1016/j. envint.2016.02.018.
- Carnicer, J., et al., 2019: Phenotypic biomarkers of climatic impacts on declining insect populations: a key role for decadal drought, thermal buffering and amplification effects and host plant dynamics. J. Anim. Ecol., 88(3), 376–391, doi:10.1111/1365-2656.12933.
- Carnicer, J., et al., 2021: Forest resilience to global warming is strongly modulated by local-scale topographic, microclimatic and biotic conditions. J. Ecol., 109, 3322–3339, doi:10.1111/1365-2745.13752
- Carozza, D.A., D. Bianchi and E.D. Galbraith, 2019: Metabolic impacts of climate change on marine ecosystems: implications for fish communities and fisheries. *Glob. Ecol. Biogeogr.*, 28(2), 158–169, doi:10.1111/geb.12832.
- Carroll, B., H. Morbey, R. Balogh and G. Araoz, 2009: Flooded homes, broken bonds, the meaning of home, psychological processes and their impact on psychological health in a disaster. *Health Place*, **15**(2), 540–547, doi:10.1016/j.healthplace.2008.08.009.
- Carroll, P. and E. Aarrevaara, 2018: Review of potential risk factors of cultural heritage sites and initial modelling for adaptation to climate change. *Geosciences*, **8**(9), 322, doi:10.3390/geosciences8090322.
- Carstensen, J., J.H. Andersen, B.G. Gustafsson and D.J. Conley, 2014: Deoxygenation of the Baltic Sea during the last century. *Proc. Natl. Acad. Sci.*, 201323156, doi:10.1073/pnas.1323156111.
- Carter, J.G., J. Handley, T. Butlin and S. Gill, 2018: Adapting cities to climate change – exploring the flood risk management role of green infrastructure landscapes. J. Environ. Plan. Manag., 61(9), 1535–1552, doi:10.1080/0964 0568.2017.1355777.
- Carter, T.R., et al., 2021: A conceptual framework for cross-border impacts of climate change. *Glob. Environ. Change*, **69**, 102307.
- Carvalho, N., et al., 2017: *The 2017 Annual Economic Report on the EU Fishing Fleet (STECF 17–12)*. Publications Office of the European Union, Luxembourg. ISBN 978-9279734267.
- Casanueva, A., et al., 2019: Overview of existing heat-health warning systems in Europe. *Int. J. Environ. Res. Public Health*, **16**(15), doi:10.3390/ ijerph16152657.
- Casanueva, A., et al., 2020: Escalating environmental summer heat exposure—a future threat for the European workforce. *Reg. Environ. Change*, **20**(2), 40, doi:10.1007/s10113-020-01625-6.
- Casazza, G., et al., 2021: Combining conservation status and species distribution models for planning assisted colonisation under climate change. *J. Ecol.*, **109**(6), 2284–2295, doi:10.1111/1365-2745.13606.
- Cassarino, T., E. Sharp and M. Barrett, 2018: The impact of social and weather drivers on the historical electricity demand in Europe. *Appl. Energy*, 229, 176–185, doi:10.1016/j.apenergy.2018.07.108.
- Castellanos-Frias, E., D. Garcia De Leon, F. Bastida and J.L. Gonzalez-Andujar, 2016: Predicting global geographical distribution of *Lolium rigidum* (rigid ryegrass) under climate change. *J. Agric. Sci.*, **154**(5), 755–764, doi:10.1017/ S0021859615000799.
- Castellanos-Galindo, G.A., D.R. Robertson and M. E. Torchin, 2020: A new wave of marine fish invasions through the Panama and Suez canals. *Nat. Ecol. Evol.*, **29**, 1–3, doi:10.1038/s41559-020-01301-2.

Cattaneo, C., et al., 2019: Human migration in the era of climate change. *Rev. Environ. Econ. Policy*, **13**(2), 189–206, doi:10.1093/reep/rez008.

- Cavallo, M., et al., 2019: Impediments to achieving integrated marine management across borders: the case of the EU Marine Strategy Framework Directive. *Mar. Policy*, **103**, 68–73, doi:10.1016/j.marpol.2019.02.033.
- Cavelier, R., et al., 2017: Conditions for a market uptake of climate services for adaptation in France. *Clim. Serv.*, 6, 34–40, doi:10.1016/j.cliser.2017.06.010.
- CBS, 2019: Water en milieu Temperatuur oppervlaktewater, 1910–2013. http://www.clo.nl/nl0566. Accessed 2021.
- CDP, 2019: Open Data Portal. https://data.cdp.net/. Accessed 2021.
- CDP, 2020: The Co-benefits of Climate Action: Accelerating City-level Ambition. https://www.cdp.net/en/research/global-reports/co-benefits-climate-action# 671b3beee69d9180412202b6528ec8f7. Accessed 2021.
- CDSB, 2020: The state of EU Environmental Disclosure in 2020. Climate Disclosure Standards Board (CDSB), London, UK, https://www.cdsb.net/ nfrd2020. Accessed 2021.
- Ceglar, A., M. Turco, A. Toreti and F.J. Doblas-Reyes, 2017: Linking crop yield anomalies to large-scale atmospheric circulation in Europe. *Agric. For. Meteorol.*, 240–241, 35–45, doi:10.1016/j.agrformet.2017.03.019.
- Ceglar, A., M. Zampieri, A. Toreti and F. Dentener, 2019: Observed northward migration of agro-climate zones in Europe will further accelerate under climate change. *Earth's Future*, 7(9), 1088–1101, doi:10.1029/2019EF001178.
- Cellura, M., F. Guarino, S. Longo and G. Tumminia, 2018: Climate change and the building sector: modelling and energy implications to an office building in Southern Europe. *Energy Sustain. Dev.*, 45, 46–65, doi:10.1016/j. esd.2018.05.001.
- Cervellin, G., et al., 2014: The number of emergency department visits for psychiatric emergencies is strongly associated with mean temperature and humidity variations. Results of a nine year survey. *Emerg. Care J.*, **10**(1), doi:10.4081/ecj.2014.2271.
- Challinor, A., et al., 2016: UK Climate Change Risk Assessment Evidence Report 2017, Chapter 7: International Dimensions, Report prepared for the Adaptation Sub-Committee of the Committee on Climate Change, London.
- Challinor, A.J., et al., 2016: Current warming will reduce yields unless maize breeding and seed systems adapt immediately. *Nat. Clim. Change*, 6(10), 954–958, doi:10.1038/nclimate3061.
- Challinor, A.J., et al., 2018: Improving the use of crop models for risk assessment and climate change adaptation. *Agric. Syst.*, **159**(November 2016), 296–306, doi:10.1016/j.agsy.2017.07.010.
- Chambwera, M., G. Heal, C. Dubeux, S. Hallegatte, L. Leclerc, A. Markandya, B.A. McCarl, R. Mechler, and J.E. Neumann, 2014: Economics of adaptation. In: *Climate Change 2014: Impacts, Adaptation, and Vulnerability. Part A: Global and Sectoral Aspects. Contribution of Working Group II to the Fifth Assessment Report of the Intergovernmental Panel of Climate Change.* [Field, C. B., V. R. Barros, D. J. Dokken, K. J. Mach, M. D. Mastrandrea, T. E. Bilir, M. Chatterjee, K. L. Ebi, Y. O. Estrada, R. C. Genova, B. Girma, E. S. Kissel, A. N. Levy, S. MacCracken, P. R. Mastrandrea and L. L. White (eds.)]. Cambridge University Press, Cambridge.
- Chan, S.C., et al., 2020: Europe-wide precipitation projections at convection permitting scale with the Unified Model. *Clim. Dyn.*, **55**(3), 409–428, doi:10.1007/s00382-020-05192-8.
- Charlier, J., et al., 2016: Climate-driven longitudinal trends in pasture-borne helminth infections of dairy cattle. *Int. J. Parasitol.*, 46(13), 881–888, doi:10.1016/j.ijpara.2016.09.001.
- Chausson, A., et al., 2020: Mapping the effectiveness of nature-based solutions for climate change adaptation. *Glob. Change Biol.*, **67**, 6134–6155, doi:10.1111/gcb.15310.
- Chen, D., M. Rojas, B.H. Samset, K. Cobb, A. Diongue Niang, P. Edwards, S. Emori, S.H. Faria, E. Hawkins, P. Hope, P. Huybrechts, M. Meinshausen, S.K. Mustafa, G.-K. Plattner, and A.-M. Tréguier, 2021: *Framing, Context, and Methods In: Climate Change 2021: The Physical Science Basis. Contribution of Working Group I to the Sixth Assessment Report of the Intergovernmental Panel on Climate Change* [Masson-Delmotte, V., P. Zhai, A. Pirani, S. L. Connors, C.

Europe

Péan, S. Berger, N. Caud, Y. Chen, L. Goldfarb, M. I. Gomis, M. Huang, K. Leitzell, E. Lonnoy, J. B. R. Matthews, T. K. Maycock, T. Waterfield, O. Yelekçi, R. Yu and B. Zhou (eds.)]. Cambridge University Press, Cambridge.

- Chernet Haregewoin, H., K. Alfredsen and H. Midttømme Grethe, 2014: Safety of hydropower dams in a changing climate. *J. Hydrol. Eng.*, **19**(3), 569–582, doi:10.1061/(ASCE)HE.1943-5584.0000836.
- Chivers, W.J., A.W. Walne and G.C. Hays, 2017: Mismatch between marine plankton range movements and the velocity of climate change. *Nat. Commun.*, **8**, 14434, doi:10.1038/ncomms14434.
- Choi, C., P. Berry and A. Smith, 2021: The climate benefits, co-benefits, and trade-offs of green infrastructure: a systematic literature review. J. Environ. Manag., 291, 112583, doi:10.1016/j.jenvman.2021.112583.
- Christel, I., et al., 2018: Introducing design in the development of effective climate services. *Clim. Serv.*, 9, 111–121, doi:10.1016/j.cliser.2017.06.002.
- Christodoulou, A., P. Christidis and B. Bisselink, 2020: Forecasting the impacts of climate change on inland waterways. *Transp. Res. Part D Transp. Environ.*, 82, 102159, doi:10.1016/j.trd.2019.10.012.
- Christodoulou, A., P. Christidis and H. Demirel, 2018: Sea-level rise in ports: a wider focus on impacts. *Marit. Econ. Logist.*, doi:10.1057/s41278-018-0114-z.
- Christodoulou, A. and H. Demirel, 2018: *Impacts of Climate Change on Transport: A Focus on Airports, Seaports and Inland Waterways*. Publications Office of the European Union, Luxembourg. ISBN 978-92-79-97039-9.
- Church, A., R. Mitchell, N. Ravenscroft and L.M. Stapleton, 2015: 'Growing your own': a multi-level modelling approach to understanding personal food growing trends and motivations in Europe. *Ecol. Econ.*, **110**, 71–80, doi:10.1016/j.ecolecon.2014.12.002.
- Ciabatta, L., et al., 2016: Assessing the impact of climate-change scenarios on landslide occurrence in Umbria Region, Italy. J. Hydrol., 541, 285–295, doi:10.1016/j.jhydrol.2016.02.007.
- Ciampalini, R., et al., 2020: Modelling soil erosion responses to climate change in three catchments of Great Britain. *Sci. Total Environ.*, **749**, 141657, doi:10.1016/j.scitotenv.2020.141657.
- Ciscar Martinez, J.-C., et al., 2014: *Climate Impacts in Europe The JRC PESETA II Project*. EUR 26586, Publications Office of the European Union, Luxembourg, ISBN 978-92-79-36833-2.
- Clar, C., 2019: Coordinating climate change adaptation across levels of government: the gap between theory and practice of integrated adaptation strategy processes. *J. Environ. Plan. Manag.*, 1–20, doi:10.1080/09640568. 2018.1536604.
- Clark, N.J., J.T. Kerry and C.I. Fraser, 2020: Rapid winter warming could disrupt coastal marine fish community structure. *Nat. Clim. Change*, **10**(9), 862–867, doi:10.1038/s41558-020-0838-5.
- Clark, P.U., et al., 2016: Consequences of twenty-first-century policy for multimillennial climate and sea-level change. *Nat. Clim. Change*, 6(4), 360–369, doi:10.1038/nclimate2923.
- Clarke, L., Y.-M. Weo, A. de la Varga Navarro, A. Garg, A.N. Hahmann, S. Khennas, I.M.L. de Azevedo, A. Loschel, A.K. Singh, L. Steg, G. Strbac, and K. Wada, K., 2022: Energy Systems. In: WGIII AR6
- Claudet, J., C. Loiseau, M. Sostres and M. Zupan, 2020: Underprotected marine protected areas in a global biodiversity hotspot. *One Earth*, 2(4), 380–384, doi:10.1016/j.oneear.2020.03.008.
- Clayton, S., et al., 2015: Psychological research and global climate change. *Nat. Clim. Change*, **5**, 640–646, doi:10.1038/nclimate2622.
- Clements, J.C. and E.S. Darrow, 2018: Eating in an acidifying ocean: a quantitative review of elevated CO2 effects on the feeding rates of calcifying marine invertebrates. *Hydrobiologia*, **820**(1), 1–21, doi:10.1007/s10750-018-3665-1.
- Coffel, E.D., T.R. Thompson and R.M. Horton, 2017: The impacts of rising temperatures on aircraft takeoff performance. *Clim. Change*, **144**(2), 381–388, doi:10.1007/s10584-017-2018-9.
- Cohen, P., O. Potchter and A. Matzarakis, 2012: Daily and seasonal climatic conditions of green urban open spaces in the Mediterranean climate and

their impact on human comfort. *Build. Environ.*, **51**, 285–295, doi:10.1016/j. buildenv.2011.11.020.

- Collet, L., et al., 2015: Water supply sustainability and adaptation strategies under anthropogenic and climatic changes of a meso-scale Mediterranean catchment. *Sci. Total Environ.*, **536**, 589–602, doi:10.1016/j. scitotenv.2015.07.093.
- Comune di Milano, 2019: *Milano 2030: Visione, Costruzione, Strategie, Spazi*. Comune di Milano, Milano.
- Comune di Milano, 2020: *Milan 2020. Adaptation Strategy Open Streets*. Comune di Milano, Milano.
- Confalonieri, U., J. Menezes and C. de Souza, 2015: Climate change and adaptation of the health sector: the case of infectious diseases. *Virulence*, 6(6), 550–553, doi:10.1080/21505594.2015.1023985.
- Cook, B.I. and E.M. Wolkovich, 2016: Climate change decouples drought from early wine grape harvests in France. *Nat. Clim. Change*, 6(7), 715–719, doi:10.1038/nclimate2960.
- Cooper, J.A.G., M.C. O'Connor and S. McIvor, 2016: Coastal defences versus coastal ecosystems: a regional appraisal. *Mar. Policy*, doi:10.1016/j. marpol.2016.02.021.
- Cooper, M.M.D., et al., 2021: Role of forested land for natural flood management in the UK: a review. *WIREs Water*, **8**(5), e1541, doi:10.1002/wat2.1541.
- Copernicus, 2019: Copernicus Europe State of the Climate Report. https:// climate.copernicus.eu/sites/default/files/2020-07/ESOTC2019\_summary\_ v2.pdf. Accessed 2021.
- Copernicus, 2020a: Copernicus Emergency Management Service. https:// emergency.copernicus.eu/. Accessed 2020.
- Copernicus, 2020b: ECMWF and Copernicus Atmosphere Monitoring Service. https://atmosphere.copernicus.eu/. Accessed 2020.
- Coppola, E., et al., 2021: Assessment of the European climate projections as simulated by the large EURO-CORDEX regional and global climate model ensemble. J. Geophys. Res. Atmos., 126(4), doi:10.1029/2019JD032356.
- Coppola, E., F. Raffaele and F. Giorgi, 2018: Impact of climate change on snow melt driven runoff timing over the Alpine region. *Clim. Dyn.*, **51**(3), 1259– 1273, doi:10.1007/s00382-016-3331-0.
- Corcoran, M., 2014: From Private Initiatives to Public Goods: A Comparative Analysis of European Urban Agricultural Practices in the Age of Austerity. Paper presented at XVIII ISA World Congress of Sociology (July 13–19, 2014), https://isaconf.confex.com/isaconf/wc2014/webprogram/Paper65556.html. Accessed 2021.
- Corrales, X., et al., 2018: Future scenarios of marine resources and ecosystem conditions in the Eastern Mediterranean under the impacts of fishing, alien species and sea warming. *Sci. Rep.*, **8**, 1–16, doi:10.1038/s41598-018-32666-x.
- Cortekar, J., M. Themessl and K. Lamich, 2020: Systematic analysis of EU-based climate service providers. *Clim. Serv.*, 17, doi:10.1016/j.cliser.2019.100125.
- Corti, T., M. Wüest, D. Bresch and S.I. Seneviratne, 2011: Drought-induced building damages from simulations at regional scale. *Nat. Hazards Earth Syst. Sci.*, **11**(12), 3335–3342, doi:10.5194/nhess-11-3335-2011.
- Gomes Da Costa, H., et al., 2020: European Wildfire Danger and Vulnerability in a Changing Climate: Towards Integrating Risk Dimensions. Publications Office of the European Union, Luxembourg. 59 pp, ISBN 978-92-76-16898-0.
- Costa, J.M., et al., 2019: Opportunities and limitations of crop phenotyping in southern European countries. *Front. Plant Sci.*, **10**, 1–16, doi:10.3389/ fpls.2019.01125.
- Cottier-Cook, E.J., et al., 2017: Non-native species. *MCCIP Science Review*, 2017, 47–61, doi:10.14465/2017.arc10.005-nns.
- Couasnon, A., et al., 2020: Measuring compound flood potential from river discharge and storm surge extremes at the global scale. *Nat. Hazards Earth Syst. Sci.*, **20**(2), 489–504, doi:10.5194/nhess-20-489-2020.
- Cramer, W., et al., 2018: Climate change and interconnected risks to sustainable development in the Mediterranean. *Nat. Clim. Change*, 8(11), 972–980, doi:10.1038/s41558-018-0299-2.

- Crespo, D., et al., 2019: Tradeoffs between water uses and environmental flows: a hydroeconomic analysis in the Ebro basin. *Water Resour. Manag.*, **33**(7), 2301–2317, doi:10.1007/s11269-019-02254-3.
- Crick, H.Q.P., et al., 2020: Nature Networks: A Summary for Practitioners [England, N. (ed.)]. Research Report NERR082. Natural England, York.
- Cronin, J., G. Anandarajah and O. Dessens, 2018: Climate change impacts on the energy system: a review of trends and gaps. *Clim. Change*, **151**(2), 79– 93, doi:10.1007/s10584-018-2265-4.
- Cudlín, P., et al., 2017: Drivers of treeline shift in different European mountains. *Clim. Res.*, **73**, 135–150, doi:10.3354/cr01465.
- Curtis, S., et al., 2017: Adaptation to extreme weather events in complex health and social care systems: the example of older people's services in England. *Environ. Plan. C Polit. Space*, **36**(1), 67–91, doi:10.1177/2399654417695101.
- D'Amato, G., et al., 2016: Climate change and air pollution: effects on respiratory allergy. Allergy Asthma Immunol. Res., 8(5), 391–395, doi:10.4168/ aair.2016.8.5.391.
- d'Amour, C.B., et al., 2016: Teleconnected food supply shocks. *Environ. Res. Lett.*, **11**(3), doi:10.1088/1748-9326/11/3/035007.
- D'Alisa, G. and G. Kallis, 2016: A political ecology of maladaptation: insights from a Gramscian theory of the state. *Glob. Environ. Change*, **38**, 230–242, doi:10.1016/j.gloenvcha.2016.03.006.
- Dadson, S.J., et al., 2017: A restatement of the natural science evidence concerning catchment-based 'natural' flood management in the UK. Proc. Royal Soc. A Math. Phys. Eng. Sci., 473(2199), 20160706, doi:10.1098/ rspa.2016.0706.
- Dafermos, Y., M. Nikolaidi and G. Galanis, 2018: Climate change, financial stability and monetary policy. *Ecol. Econ.*, **152**, 219–234, doi:10.1016/j. ecolecon.2018.05.011.
- Dahlke, F.T., S. Wohlrab, M. Butzin and H.-O. Pörtner, 2020: Thermal bottlenecks in the life cycle define climate vulnerability of fish. *Science*, **369**(6499), 65– 70, doi:10.1126/science.aaz3658.
- Daire, M.-Y., et al., 2012: Coastal changes and cultural heritage (1): assessment of the vulnerability of the coastal heritage in western France. J. Isl. Coast. Archaeol., 7(2), 168–182, doi:10.1080/15564894.2011.652340.
- Dale, M., 2021: Managing the effects of extreme sub-daily rainfall and flash floods; a practitioner's perspective. *Philos. Trans. Royal Soc. A Math. Phys. Eng. Sci.*, **379**(2195), 20190550, doi:10.1098/rsta.2019.0550.
- Dale, M., et al., 2018: Understanding how changing rainfall may impact on urban drainage systems; lessons from projects in the UK and USA. *Water Pract. Technol.*, **13**(3), 654–661, doi:10.2166/wpt.2018.069.
- Daly, C., et al., 2020: Climate change adaptation planning for cultural heritage, a national scale methodology. *J. Cult. Herit. Manag. Sustain. Dev.*, doi:10.1108/JCHMSD-04-2020-0053. ahead-of-print.
- Damianidis, C., et al., 2020: Agroforestry as a sustainable land use option to reduce wildfires risk in European Mediterranean areas. *Agrofor. Syst.*, 95, 919–929, doi:10.1007/s10457-020-00482-w.
- Damm, A., et al., 2017: Impacts of +2°C global warming on electricity demand in Europe. *Clim. Serv.*, **7**, 12–30, doi:10.1016/j.cliser.2016.07.001.
- Damm, B. and A. Felderer, 2013: Impact of atmospheric warming on permafrost degradation and debris flow initiation: a case study from the eastern European Alps. *E&G Quat. Sci. J.*, 62(2), 136–149, doi:10.3285/eg.62.2.05.
- Daniel, M., et al., 2003: Shift of the tick *Ixodes ricinus* and tick-borne encephalitis to higher altitudes in Central Europe. *Eur. J. Clin. Microbiol. Infect. Dis.*, 22(5), 327–328, doi:10.1007/s10096-003-0918-2.
- Dannevig, H. and G.K. Hovelsrud, 2016: Understanding the need for adaptation in a natural resource dependent community in Northern Norway: issue salience, knowledge and values. *Clim. Change*, **135**(2), 261–275, doi:10.1007/s10584-015-1557-1.
- Dannheim, J., et al., 2019: Benthic effects of offshore renewables: identification of knowledge gaps and urgently needed research. *ICES J. Mar. Sci.*, **107**, 223–217, doi:10.1093/icesjms/fsz018.

- Darmaraki, S., S. Somot, F. Sevault and P. Nabat, 2019a: Past variability of Mediterranean Sea marine heatwaves. *Geophys. Res. Lett.*, 0(0), doi:10.1029/2019GL082933.
- Darmaraki, S., et al., 2019b: Future evolution of marine heatwaves in the Mediterranean Sea. *Clim. Dyn.*, **53**(3), 1371–1392, doi:10.1007/s00382-019-04661-z.
- Dasgupta, P., 2021: Economics of Biodiversity: The Dasgupta Review. HM Treasury, London, ISBN 978-1911680291.
- Daskalov, G.M., et al., 2017: Architecture of collapse: regime shift and recovery in an hierarchically structured marine ecosystem. *Glob. Change Biol.*, 23(4), 1486–1498, doi:10.1111/gcb.13508.
- Dastgerdi, A.S., M. Sargolini and I. Pierantoni, 2019: Climate change challenges to existing cultural heritage policy. *Sustainability*, **11**(19), 5227, doi:10.3390/ su11195227.
- Day, Jr, J., et al., 1999: Soil accretionary dynamics, sea-level rise and the survival of wetlands in Venice Lagoon: a field and modelling approach. *Estuar. Coast. Shelf Sci.*, **49**(5), 607–628.
- De'Donato, F., et al., 2018: Temporal variation in the effect of heat and the role of the Italian heat prevention plan. *Public Health*, **161**, 154–162, doi:10.1016/j.puhe.2018.03.030.
- de Bruin, K., et al., 2020: Physical climate risks and the financial sector synthesis of investors' climate information needs. In: *Handbook of Climate Services* [Leal Filho, W. and D. Jacob(eds.)]. Springer International Publishing, Cham, pp. 135–156. ISBN 97830303687469783030368753.
- De Cian, E., et al., 2016: Alleviating inequality in climate policy costs: an integrated perspective on mitigation, damage and adaptation. *Environ. Res. Lett.*, **11**(7), 74015–74015, doi:10.1088/1748-9326/11/7/074015.
- de Coninck, H. et al., 2018: Strengthening and implementing the global response. In: Global Warming of 1.5°C. An IPCC Special Report on the Impacts of Global Warming of 1.5°C Above Pre-industrial Levels and Related Global Greenhouse Gas Emission Pathways, in the Context of Strengthening the Global Response to the Threat of Climate Change, Sustainable Development, and Efforts to Eradicate Poverty. [Masson-Delmotte, V., P. Zhai, H.-O. Pörtner, D. Roberts, J. Skea, P. R. Shukla, A. Pirani, W. MoufoumaOkia, C. Péan, R. Pidcock, S. Connors, J. B. R. Matthews, Y. Chen, X. Zhou, M. I. Gomis, E. Lonnoy, T. Maycock, M. Tignor and T. Waterfield (eds.)], Cambridge University Press, Cambridge, pp. 313–443.
- de Graaf, I.E.M., et al., 2019: Environmental flow limits to global groundwater pumping. *Nature*, 574(7776), 90–94, doi:10.1038/s41586-019-1594-4.
- de Graaf, I.E.M., et al., 2017: A global-scale two-layer transient groundwater model: development and application to groundwater depletion. *Adv. Water Resour.*, **102**, 53–67, doi:10.1016/j.advwatres.2017.01.011.
- De Gregorio Hurtado, S., et al., 2015: Understanding how and why cities engage with climate policy: an analysis of local climate action in Spain and Italy. *TeMA J. Land Use Mobil. Environ.*, **0**(0 SE ECCA 2015), doi:10.6092/1970-9870/3649.
- De Mesel, I., et al., 2015: Succession and seasonal dynamics of the epifauna community on offshore wind farm foundations and their role as stepping stones for non-indigenous species. *Hydrobiologia*, **756**(1), 37–50, doi:10.1007/s10750-014-2157-1.
- de Moel, H., J.C.J.H. Aerts and E. Koomen, 2011: Development of flood exposure in the Netherlands during the 20th and 21st century. *Glob. Environ. Change*, 21(2), 620–627, doi:10.1016/j.gloenvcha.2010.12.005.
- de Rigo, D., et al., 2017: Forest Fire Danger Extremes in Europe Under Climate Change: Variability and Uncertainty. Publications Office of the European Union, Luxembourg. ISBN 978-92-79-77046-3
- De Roo, A., et al., 2020: Assessing the Effects of Water Saving Measures on Europe's Water Resources; BLUE2 Project – Freshwater Quantity. Publications Office of the European Union, Luxembourg, ISBN 978-9276215363.
- De Rosa, M., V. Bianco, F. Scarpa and L.A. Tagliafico, 2015: Historical trends and current state of heating and cooling degree days in Italy. *Energy Convers. Manag.*, **90**, 323–335, doi:10.1016/j.enconman.2014.11.022.

- de Schipper, M. A., et al., 2021: Beach nourishment has complex implications for the future of sandy shores. *Nat. Rev. Earth Environ.*, 2(1), 70–84, doi:10.1038/s43017-020-00109-9.
- de'Donato, F., et al., 2015: Changes in the effect of heat on mortality in the last 20 years in nine European cities. Results from the PHASE project. *Int. J. Environ. Res. Public Health*, **12**(12), 15567–15583.
- Deléglise, C., et al., 2019: A method for diagnosing summer mountain pastures' vulnerability to climate change, developed in the French alps. *Mt. Res. Dev.*, 39(2), D27–D41, doi:10.1659/MRD-JOURNAL-D-18-00077.1.
- Delgado, M.D.M., et al., 2020: Differences in spatial versus temporal reaction norms for spring and autumn phenological events. *Proc. Natl. Acad. Sci.* U.S.A., 117(49), 31249–31258, doi:10.1073/pnas.2002713117.
- Dellink, R., E. Lanzi and J. Chateau, 2019: The sectoral and regional economic consequences of climate change to 2060. *Environ. Resour. Econ.*, **72**(2), 309–363, doi:10.1007/s10640-017-0197-5.
- Demski, C., et al., 2017: Experience of extreme weather affects climate change mitigation and adaptation responses. *Clim. Change*, **140**(2), 149–164, doi:10.1007/s10584-016-1837-4.
- Denechaud, C., et al., 2020: A century of fish growth in relation to climate change, population dynamics and exploitation. *Glob. Change Biol.*, 26(10), 5661–5678, doi:10.1111/gcb.15298. PMID - 32741054.
- Deryng, D., et al., 2014: Global crop yield response to extreme heat stress under multiple climate change futures. *Environ. Res. Lett.*, 9(3), doi:10.1088/1748-9326/9/3/034011.
- Di Baldassarre, G., et al., 2015: Debates perspectives on socio-hydrology: capturing feedbacks between physical and social processes. *Water Resour. Res.*, **51**(6), 4770–4781, doi:10.1002/2014WR016416.
- Di Baldassarre, G., et al., 2018: Water shortages worsened by reservoir effects. *Nat. Sustain.*, **1**(11), 617–622, doi:10.1038/s41893-018-0159-0.
- Di Giuseppe, F., et al., 2020: Fire Weather Index: the skill provided by the European Centre for Medium-Range Weather Forecasts ensemble prediction system. *Nat. Hazards Earth Syst. Sci.*, **20**(8), 2365–2378, doi:10.5194/ nhess-20-2365-2020.
- Di Lena, B., O. Silvestroni, V. Lanari and A. Palliotti, 2019: Climate change effects on cv. Montepulciano in some wine-growing areas of the Abruzzi region (Italy). *Theor. Appl. Climatol.*, **136**(3), 1145–1155, doi:10.1007/s00704-018-2545-y.
- Di Napoli, C., F. Pappenberger and H.L. Cloke, 2018: Assessing heat-related health risk in Europe via the Universal Thermal Climate Index (UTCI). *Int. J. Biometeorol.*, **62**(7), 1155–1165, doi:10.1007/s00484-018-1518-2.
- Di Sante, F., E. Coppola and F. Giorgi, 2021: Projections of river floods in Europe using EURO-CORDEX, CMIP5 and CMIP6 simulations. *Int. J. Climatol.*, 41(5), 3203–3221, doi:10.1002/joc.7014.
- Diakakis, M., et al., 2020: A systematic assessment of the effects of extreme flash floods on transportation infrastructure and circulation: the example of the 2017 Mandra flood. *Int. J. Disaster Risk Reduct.*, **47**, 101542, doi:10.1016/j.ijdrr.2020.101542.
- Diallo, M., et al., 2021: Plant translocations in Europe and the Mediterranean: geographical and climatic directions and distances from source to host sites. *J. Ecol.*, **109**(6), 2296–2308, doi:10.1111/1365-2745.13609.
- Díaz, J., et al., 2019: Mortality attributable to high temperatures over the 2021– 2050 and 2051–2100 time horizons in Spain: adaptation and economic estimate. *Environ. Res.*, **172**, 475–485, doi:10.1016/j.envres.2019.02.041.
- Dinca, A.I., C. Surugiu, M. Surugiu and C. Frent, 2014: Stakeholder perspectives on climate change effects on tourism activities in the northern Romanian Carpathians: Vatra Dornei resort case study. *Human. Geogr.*, **8**(1), 27.
- Ding, Q., X. Chen, R. Hilborn and Y. Chen, 2017: Vulnerability to impacts of climate change on marine fisheries and food security. *Mar. Policy*, 83, 55–61, doi:10.1016/j.marpol.2017.05.011.
- Dino, I.G. and C. Meral Akgül, 2019: Impact of climate change on the existing residential building stock in Turkey: an analysis on energy use, greenhouse gas emissions and occupant comfort. *Renew. Energy*, **141**, 828–846, doi:10.1016/j.renene.2019.03.150.

Europe

Dobson, B., et al., 2020: The spatial dynamics of droughts and water scarcity in England and Wales. *Water Resour. Res.*, 56(9), doi:10.1029/2020WR027187.

- Dobson, B. and A. Mijic, 2020: Protecting rivers by integrating supplywastewater infrastructure planning and coordinating operational decisions. *Environ. Res. Lett.*, **15**(11), 114025, doi:10.1088/1748-9326/abb050.
- Dodoo, A. and L. Gustavsson, 2016: Energy use and overheating risk of Swedish multi-storey residential buildings under different climate scenarios. *Energy*, 97, 534–548, doi:10.1016/j.energy.2015.12.086.
- Dolganova, I., et al., 2019: The water footprint of European agricultural imports: hotspots in the context of water scarcity. *Resources*, **8**(3), 141, doi:10.3390/ resources8030141.
- Doll, C., et al., 2014: Adapting rail and road networks to weather extremes: case studies for southern Germany and Austria. *Nat. Hazards*, **72**(1), 63–85, doi:10.1007/s11069-013-0969-3.
- Donatelli, M., et al., 2015: Climate change impact and potential adaptation strategies under alternate realizations of climate scenarios for three major crops in Europe. *Environ. Res. Lett.*, **10**(7), 75005, doi:10.1088/1748-9326/10/7/075005.
- Doney, S.C., et al., 2012: Climate change impacts on marine ecosystems. *Annu. Rev. Mar. Sci.*, 4(1), 11–37, doi:10.1146/annurev-marine-041911-111611.
- Donner, J., J.M. Müller and J. Köppel, 2015: Urban heat: towards adapted German cities? J. Environ. Assess. Policy Manag., 17(02), 1550020, doi:10.1142/ S1464333215500209.
- Doran, R., et al., 2018: Consequence evaluations and moral concerns about climate change: insights from nationally representative surveys across four European countries. *J. Risk Res.*, 1–17, doi:10.1080/13669877.2018.14734 68.
- Dornelas, M., et al., 2014: Assemblage time series reveal biodiversity change but not systematic loss. *Science*, 344(6181), 296, doi:10.1126/science.1248484.
- Dottori, F., et al., 2020: Adapting to Rising River Flood Risk in the EU Under Climate Change. Publications Office of the European Union, Luxembourg, ISBN 978-9276129462.
- Dottori, F., et al., 2018: Increased human and economic losses from river flooding with anthropogenic warming. *Nat. Clim. Change*, **8**(9), 781–786, doi:10.1038/s41558-018-0257-z.
- Douville, H., K. Raghavan, J. Renwick, R.P. Allan, P.A. Arias, M. Barlow, R. Cerezo-Mota, A. Cherchi, T.Y. Gan, J. Gergis, D. Jiang, A. Khan, W. Pokam Mba, D. Rosenfeld, J. Tierney, and O. Zolina, 2021: Water Cycle Changes. In: *Climate Change 2021: The Physical Science Basis. Contribution of Working Group I* to the Sixth Assessment Report of the Intergovernmental Panel on Climate *Change*. [Masson-Delmotte, V., P. Zhai, A. Pirani, S. L. Connors, C. Péan, S. Berger, N. Caud, Y. Chen, L. Goldfarb, M. I. Gomis, M. Huang, K. Leitzell, E. Lonnoy, J. B. R. Matthews, T. K. Maycock, T. Waterfield, O. Yelekçi, R. Yu and B. Zhou (eds.)]. Cambridge University Press, Cambridge.
- DRMKC, 2020: *INFORM Global Risk Index 2021 (release: 31 August 2020 v 0.5.0)*. EC Disaster Risk Management Knowledge Centre, https://drmkc.jrc.ec.europa.eu/inform-index/INFORM-Risk/Results-and-data/moduleId/1782/id/419/controller/Admin/action/Results. Accessed 2021.
- Dubois, M., et al., 2016: Linking basin-scale connectivity, oceanography and population dynamics for the conservation and management of marine ecosystems. *Glob. Ecol. Biogeogr.*, 25(5), 503–515, doi:10.1111/geb.12431.
- Duijndam, S. and P. van Beukering, 2021: Understanding public concern about climate change in Europe, 2008–2017: the influence of economic factors and right-wing populism. *Clim. Policy*, **21**(3), 353–367, doi:10.1080/14693 062.2020.1831431.
- Dumont, B., et al., 2015: A meta-analysis of climate change effects on forage quality in grasslands: specificities of mountain and mediterranean areas. *Grass Forage Sci.*, **70**(2), 239–254, doi:10.1111/gfs.12169.
- Dunn, M., et al., 2017: To what extent are land resource managers preparing for high-end climate change in Scotland? *Clim. Change*, **141**(2), 181–195, doi:10.1007/s10584-016-1881-0.
- Dupont, L. and V. Van Eetvelde, 2013: Assessing the potential impacts of climate change on traditional landscapes and their heritage values on the local level:

case studies in the Dender basin in Flanders, Belgium. *Land Use Policy*, **35**, 179–191, doi:10.1016/j.landusepol.2013.05.010.

- Duvillard, P.-A., L. Ravanel, M. Marcer and P. Schoeneich, 2019: Recent evolution of damage to infrastructure on permafrost in the French Alps. *Reg. Environ. Change*, **19**(5), 1281–1293, doi:10.1007/s10113-019-01465-z.
- Dyderski, M.K., S. Paź, L.E. Frelich and A.M. Jagodziński, 2018: How much does climate change threaten European forest tree species distributions? *Glob. Change Biol.*, 24(3), 1150–1163, doi:10.1111/gcb.13925.
- Dzebo, A., H. Janetschek, C. Brandi and G. Iacobuta, 2019: Connections Between the Paris Agreement and the 2030 Agenda: the Case for Policy Coherence. SEI Working Paper, Stockholm Environment Institute, Stockholm.
- Dzebo, A. and J. Stripple, 2015: Transnational adaptation governance: an emerging fourth era of adaptation. *Glob. Environ. Change Hum. Policy Dimens.*, **35**, 423–435, doi:10.1016/j.gloenvcha.2015.10.006.
- EASAC, 2019: The Imperative of Climate Action to Protect Human Health in Europe. Opportunities for Adaptation to Reduce the Impacts, and for Mitigation to Capitalise on the Benefits of Decarbonisation. European Academies' Science Advisory Council, Halle (Saale). ISBN 978-3-8047-4011-2.
- Ebert, K., K. Ekstedt and J. Jarsjö, 2016: GIS analysis of effects of future Baltic sea level rise on the island of Gotland, Sweden. *Nat. Hazards Earth Syst. Sci.*, 16(7), 1571–1582, doi:10.5194/nhess-16-1571-2016.
- Ebi, K.L., et al., 2018: Monitoring and evaluation indicators for climate changerelated health impacts, risks, adaptation, and resilience. *Int. J. Environ. Res. Public Health*, **15**(9), 1943.
- Ebi, K.L., et al., 2021: Burning embers: synthesis of the health risks of climate change. Environ. Res. Lett., 16(4), 44042, doi:10.1088/1748-9326/abeadd.
- ECB, 2021a: Climate-related Risk and Financial Stability. ECB/ESRB Project Team on climate risk monitoring, Frankfurt, Germany, https://data.europa. eu/doi/10.2866/913118. Accessed 2021.
- ECB, 2021b: Shining a Light on Climate Risks: the ECB's Economy-wide Climate Stress Test. European Central Bank, Frankfurt. https://www.ecb.europa.eu/ press/blog/date/2021/html/ecb.blog210318~3bbc68ffc5.en.html Accessed 2021.
- Edelenbos, J., A. Van Buuren, D. Roth and M. Winnubst, 2017: Stakeholder initiatives in flood risk management: exploring the role and impact of bottomup initiatives in three "Room for the River" projects in the Netherlands. J. Environ. Plan. Manag., 60(1), 47–66, doi:10.1080/09640568.2016.1140025.
- Edgar, G.J., et al., 2014: Global conservation outcomes depend on marine protected areas with five key features. *Nature*, **506**(7487), 216–220.
- Edmonds, D.A., R.L. Caldwell, E.S. Brondizio and S.M.O. Siani, 2020: Coastal flooding will disproportionately impact people on river deltas. *Nat. Commun.*, 11(1), 1–8, doi:10.1038/s41467-020-18531-4.
- EEA, 2014: National Adaptation Policy Processes in European Countries 2014, EEA Report 4/2014. Publication Office of the European Union, Luxembourg ISBN 978-92-921-3484-6. (130 pp.).
- EEA, 2015: Overview of Climate Change Adaptation Platforms in Europe. EEA Technical Report 5/2015. Publication Office of the European Union, Luxembourg. ISBN 978-92-9213-643-7. (79 pp).
- EEA, 2016: Urban Adaptation to Climate Change in Europe 2016 Transforming Cities in a Changing Climate. Publications Office of the European Union, Luxembourg, ISBN 978-92-9213-742-7. (135 pp).
- EEA, 2017a: Climate Change, Impacts and Vulnerability in Europe 2016 An Indicator-based Report. EEA Report No 1/2017. Publications Office of the European Union, Luxembourg, ISBN 978-92-9213-835-6. (424 pp).
- EEA, 2017b: Pricing and Non-pricing Measures for Managing Water Demand in Europe. European Environment Agency, https://www.eea.europa.eu/ publications/water-management-in-europe-price. Accessed 2021
- EEA, 2018a: Climate-Adapt, 2019, Climate-Adapt. Sharing Adaptation Information Across Europe. EEA Report No 3/2018, Publications Office of the European Union, Luxemburg, ISBN 978-92-9213-945-2. (66 pp).

- EEA, 2018b: National Climate Change Vulnerability and Risk Assessments in Europe, 2018. EEA Report 1/2018, Publications Office of the European Union, Luxemburg, ISBN 978-92-9213-940-7. (79 pp).
- EEA, 2019a: Adaptation Challenges and Opportunities for the European Energy System – Building a Climate-resilient Low-carbon Energy System. EEA Report 1/2019, Publications Office of the European Union, Luxemburg, ISBN 978-92-9480-065-7. (122 pp).
- EEA, 2019b: Air Quality in Europe—2019 Report. EEA Report 10/2019, Publications Office of the European Union, Luxemburg, ISBN 978-92-9480-088-6. (99 pp).
- EEA, 2019c: *Climate Change Adaptation in the Agriculture Sector in Europe*. EEA Report 04/2019, Publications Office of the European Union, Luxemburg, ISBN 978-92-9480-072-5.(108 pp).
- EEA, 2020a: Monitoring and Evaluation of National Adaptation Policies Throughout the Policy Cycle. EEA Report 06/2020, Publications Office of the European Union, Luxemburg, ISBN 978-92-9480-243-9. (101 pp).
- EEA, 2020b: Urban Adaptation in Europe: How Cities and Towns Respond to Climate Change. EEA Report 12/2020, Publications Office of the European Union, Luxembourg, ISBN 978-92-9480-270-5. (186 pp).
- EEA, 2021a: Country Profiles—Climate-ADAPT. European Environment Agency, https://climate-adapt.eea.europa.eu/countries-regions/countries. Accessed 2021.
- EEA, 2021b: Natura 2000 Data the European Network of Protected Sites. European Environment Agency, https://www.eea.europa.eu/data-andmaps/data/natura-12. Accessed 2021.
- Efendić, A., 2018: The role of economic and social capital during the floods in Bosnia and Herzegovina. In: *Crisis Governance in Bosnia and Herzegovina, Croatia and Serbia: The Study of Floods in 2014* [Džihić, V. and M. Solska (eds.)]. Peter Lang, Bern. ISBN 978-30-3432-883-8.
- Efremov, Y.V. and D.Y. Shulyakov, 2018: Actions for protection of infrastructure against mudflows of Western Caucasus (in the Lagonaki Highlands). In: *Debris Flows: Disasters, Risk, Forecast, Protection*. Universal, Tbilisi, pp. 331– 337. ISBN 978-9941-26-283-8.
- Eigenbrod, F., P. Gonzalez, J. Dash and I. Steyl, 2015: Vulnerability of ecosystems to climate change moderated by habitat intactness. *Glob. Change Biol.*, 21(1), 275–286, doi:10.1111/gcb.12669.
- Elliott, M., et al., 2015: Force majeure: Will climate change affect our ability to attain Good Environmental Status for marine biodiversity? Viewpoint. *Mar. Pollut. Bull.*, **95**(1), 7–27, doi:10.1016/j.marpolbul.2015.03.015.
- Elmhagen, B., J. Kindberg, P. Hellström and A. Angerbjörn, 2015: A boreal invasion in response to climate change? Range shifts and community effects in the borderland between forest and tundra. *Ambio*, 44(1), 39–50, doi:10.1007/s13280-014-0606-8.
- Ercin, E., D. Chico and A.K. Chapagain, 2019: Vulnerabilities of the European Union's economy to hydrological extremes outside its borders. *Atmosphere*, **10**(10), 593, doi:10.3390/atmos10100593.
- Ercin, E., T.I.E. Veldkamp and J. Hunink, 2021: Cross-border climate vulnerabilities of the European Union to drought. *Nat. Commun.*, **12**(1), doi:10.1038/s41467-021-23584-0.
- Erfani, T., K. Pachos and J.J. Harou, 2018: Real-options water supply planning: multistage scenario trees for adaptive and flexible capacity expansion under probabilistic climate change uncertainty. *Water Resour. Res.*, 54(7), 5069– 5087, doi:10.1029/2017WR021803.
- Esteve, P., C. Varela-Ortega and T.E. Downing, 2018: A stakeholder-based assessment of barriers to climate change adaptation in a water-scarce basin in Spain. *Reg. Environ. Change*, **18**(8), 2505–2517.
- Estrada, F., W. Botzen and R. Tol, 2017: A global economic assessment of city policies to reduce climate change impacts. *Nat. Clim. Change*, **7**(6), 403, doi:10.1038/NCLIMATE3301.
- Ettinger, A.K., et al., 2020: Winter temperatures predominate in spring phenological responses to warming. *Nat. Clim. Change*, **10**(12), 1137–1142, doi:10.1038/s41558-020-00917-3.

- European Commission, 2011: *The EU Biodiversity Strategy to 2020*. European Commission, Luxembourg. ISBN 978-9279207624. 27 pp.
- European Commission, 2012: *Blue Growth Opportunities for Marine and Maritime Sustainable Growth*. Communication from the Commission to the European Parliament, the Council, the European Economic and Social Committee and the Committee of the Regions. European Commission, Luxembourg. (COM/2012/0494 final).
- European Commission, 2013: Green Infrastructure Enhancing Europe's Natural Capital. Communication from the Commission to the European Parliament, the Council, the European Economic and Social Committee and the Committee of the Regions. European Commission, Luxembourg. (COM/2013/0249 final).
- European Commission, 2014: Guidelines on Climate Change and Natura 2000: dealing with the impact of climate change, on the management of the Natura 2000 network of areas of high biodiversity value. European Commission, Luxembourg, doi:10.2779/29715 (105 pp).
- European Commission, 2016: Regulations (EU) 2016/2031 on protective measures against pests of plants, amending Regulations (EU) No 228/2013, (EU) No 652/2014 and (EU) No 1143/2014 of the European Parliament and of the Council and repealing Council Directives 69/46. *Off. J. Eur. Union*, 317(July), 4–103.
- European Commission, 2017: *Special Eurobarometer 459*. https://ec.europa.eu/clima/sites/clima/files/support/docs/report\_2017\_en.pdf. Accessed 2021.
- European Commission, 2018: *Evaluation of the EU Strategy on Adaptation to Climate Change*. https://ec.europa.eu/info/sites/default/files/swd\_ evaluation-of-eu-adaptation-strategy\_en.pdf. Accessed 2021.
- European Commission, 2019: *GHSL Global Human Settlement Layer. GHSL Data Package 2019 report.* Joint Research Centre, Luxembourg, https://ghsl. jrc.ec.europa.eu/download.php?ds=pop. Accessed 2021.
- European Commission, 2020: *EU Biodiversity Strategy for 2030*. Communication from the Commission to the European Parliament, the Council, the European Economic and Social Committee and the Committee of the Regions. European Commission, Brussels. (COM(2020) 380 final).
- European Commission, 2021a: Forging a Climate-resilient Europe The New EU Strategy on Adaptation to Climate Change. Communication from the Commission to the European Parliament, the Council, the European Economic and Social Committee and the Committee of the Regions. European Commission, Brussels. (COM(2021) 82 final).
- European Commission, 2021b: New EU Forest Strategy for 2030. Communication from the Commission to the European Parliament, the Council, the European Economic and Social Committee and the Committee of the Regions. European Commission, Brussels. (COM(2021) 572 final).
- European Social Survey, 2020: ESS Round 8: European Social Survey Round 8 Data (2016). Data File Edition 2.2. Norwegian Centre for Research Data, Norway, https://www.europeansocialsurvey.org/data/download.html?r=8. Accessed 2021.
- Eurostat, 2016: Urban Europe—Statistics on Cities, Towns and Suburbs. [M., K., T. Brandmüller, I. Lupu, A. Önnerfors, L. Corselli-Nordblad, C. Coyette, A. Johansson, H. Strandell and P. Wolff (eds.)]. Eurostat, Luxembourg, https:// ec.europa.eu/eurostat/documents/3217494/7596823/KS-01-16-691-EN-N. pdf/0abf140c-ccc7-4a7f-b236-682effcde10 f. Accessed 2021.
- Eurostat, 2020: Gross Value Added at Current Basic Prices, 2009 and 2019 (% Share of Total Gross Value Added). EUROSTAT Statistics explained. EUROSTAT, https://ec.europa.eu/eurostat/statistics-explained/index. php?title=File:Gross\_value\_added\_at\_current\_basic\_prices,\_2009\_ and\_2019\_(%25\_share\_of\_total\_gross\_value\_added).png#filelinks. Accessed 2021.
- Ewert, F., et al., 2015: Crop modelling for integrated assessment of risk to food production from climate change. *Environ. Model. Softw.*, **72**, 287–303, doi:10.1016/j.envsoft.2014.12.003.
- Eyring, V., N.P. Gillett, K.M. Achuta Rao, R. Barimalala, M. Barreiro Parrillo, N. Bellouin, C. Cassou, P.J. Durack, Y. Kosaka, S. McGregor, S. Min, O. Morgenstern, and Y. Sun, 2021: Human Influence on the Climate System. In:

Climate Change 2021: The Physical Science Basis. Contribution of Working Group I to the Sixth Assessment Report of the Intergovernmental Panel on Climate Change. [Masson-Delmotte, V., P. Zhai, A. Pirani, S. L. Connors, C. Péan, S. Berger, N. Caud, Y. Chen, L. Goldfarb, M. I. Gomis, M. Huang, K. Leitzell, E. Lonnoy, J. B. R. Matthews, T. K. Maycock, T. Waterfield, O. Yelekçi, R. Yu and B. Zhou (eds.)]. Cambridge University Press, Cambridge.

- Ezbakhe, F., R. Giné-Garriga and A. Pérez-Foguet, 2019: Leaving no one behind: evaluating access to water, sanitation and hygiene for vulnerable and marginalized groups. *Sci. Total. Environ.*, 683, 537–546, doi:10.1016/j. scitotenv.2019.05.207.
- Faillettaz, R., G. Beaugrand, E. Goberville and R.R. Kirby, 2019: Atlantic Multidecadal oscillations drive the basin-scale distribution of Atlantic bluefin tuna. *Sci. Adv.*, 5(1), 2–10, doi:10.1126/sciadv.aar6993.
- Falaschi, M., R. Manenti, W. Thuiller and G.F. Ficetola, 2019: Continental-scale determinants of population trends in European amphibians and reptiles. *Glob. Change Biol.*, 25(10), 3504–3515, doi:10.1111/qcb.14739.
- Falk, M. and L. Vanat, 2016: Gains from investments in snowmaking facilities. *Ecol. Econ.*, **130**, 339–349, doi:10.1016/j.ecolecon.2016.08.003.
- Fanta, V., M. Šálek and P. Sklenicka, 2019: How long do floods throughout the millennium remain in the collective memory? *Nat. Commun.*, **10**(1), 1105, doi:10.1038/s41467-019-09102-3.
- Fanzo, J., C. Davis, R. McLaren and J. Choufani, 2018: The effect of climate change across food systems: implications for nutrition outcomes. *Glob. Food Secur. Policy Econ. Environ.*, 18, 12–19, doi:10.1016/j.gfs.2018.06.001.
- FAOSTAT, 2019: *FAO Online Database*. Food and Agriculture Organization of the United Nations, FAO, Rome, http://faostat.fao.org.
- Fargeon, H., et al., 2020: Projections of fire danger under climate change over France: where do the greatest uncertainties lie? *Clim. Change*, **160**(3), 479– 493, doi:10.1007/s10584-019-02629-w.
- Fatorić, S. and R. Biesbroek, 2020: Adapting cultural heritage to climate change impacts in the Netherlands: barriers, interdependencies, and strategies for overcoming them. *Clim. Change*, **162**(2), 301–320, doi:10.1007/s10584-020-02831-1.
- Fatorić, S. and E. Seekamp, 2017: Are cultural heritage and resources threatened by climate change? A systematic literature review. *Clim. Change*, **142**, 227–254, doi:10.1007/s10584-017-1929-9.
- Fellmann, T., S. Helaine and O. Nekhay, 2014: Harvest failures, temporary export restrictions and global food security: the example of limited grain exports from Russia, Ukraine and Kazakhstan. *Food Sec.*, **6**(5), 727–742, doi:10.1007/s12571-014-0372-2.
- Felton, A., et al., 2016: How climate change adaptation and mitigation strategies can threaten or enhance the biodiversity of production forests: insights from Sweden. *Biol. Conserv.*, **194**, 11–20, doi:10.1016/j.biocon.2015.11.030.
- Feodoroff, P., 2021: Indigenous Female Bodies as Indicators of Change. In: 2021 Compendium of Indigenous Knowledge and Local Knowledge: Towards Inclusion of Indigenous Knowledge and Local Knowledge in Global Reports on Climate Change. [Mustonen, T., S. Harper, M. Rivera-Ferre, J. C. Postigo, A. Ayansina, T. Benjaminsen, R. Morgan and A. Okem (eds.)]. Snowchange Cooperative, Kontiolahti, Finland.
- Ferdinand, M., 2018: Subnational climate justice for the French Outre-mer: postcolonial politics and geography of an epistemic shift. *Isl. Stud. J.*, **13**(1), 119–134.
- Feridun, M. and H. Güngör, 2020: Climate-related prudential risks in the banking sector: a review of the emerging regulatory and supervisory practices. *Sustainability*, **12**(13), 5325, doi:10.3390/su12135325.
- Fernandes, J.A., et al., 2017: Estimating the ecological, economic and social impacts of ocean acidification and warming on UK fisheries. *Fish Fish.*, **18**(3), 389–411, doi:10.1111/faf.12183.
- Fernandes, P.M., et al., 2013: Prescribed burning in southern Europe: developing fire management in a dynamic landscape. *Front. Ecol. Environ.*, **11**(s1), e4–e14, doi:10.1890/120298.

- Fernandez-Anez, N., et al., 2021: Current wildland fire patterns and challenges in Europe: a synthesis of national perspectives. *Air Soil Water Res.*, 14, doi:10.1177/11786221211028185.
- Fernández-Manjarrés, J., et al., 2018: Forest adaptation to climate change along steep ecological gradients: the case of the Mediterranean-temperate transition in South-Western Europe. *Sustainability*, **10**(9), 3065, doi:10.3390/ su10093065.
- Fernandez Milan, B. and F. Creutzig, 2015: Reducing urban heat wave risk in the 21st century. *Curr. Opin. Environ. Sustain.*, **14**, 221–231, doi:10.1016/j. cosust.2015.08.002.
- Ferranti, E., et al., 2018: The hottest July day on the railway network: insights and thoughts for the future. *Meteorol. Appl.*, **25**(2), 195–208, doi:10.1002/ met.1681.
- Ferretto, A., et al., 2019: Potential carbon loss from Scottish peatlands under climate change. *Reg. Environ. Change*, **19**(7), 2101–2111, doi:10.1007/ s10113-019-01550-3.
- Feyen, L., et al., 2020: *Climate change impacts and adaptation in Europe*, JRC PESETA IV Final Report. Publications Office of the European Union, Luxembourg, ISBN 978-9276181231.
- Fielding, A.J., 2011: The impacts of environmental change on UK internal migration. *Glob. Environ. Change*, **21**, S121–S130, doi:10.1016/j. gloenvcha.2011.08.003.
- Fielding, J.L., 2018: Flood risk and inequalities between ethnic groups in the floodplains of England and Wales. *Disasters*, **42**(1), 101–123, doi:10.1111/ disa.12230.
- Figueiredo, R., P. Nunes, M.J.N.O. Panão and M.C. Brito, 2020: Country residential building stock electricity demand in future climate – Portuguese case study. *Energy Build.*, **209**, 109694, doi:10.1016/j.enbuild.2019.109694.
- Filijović, M. and I. Đorđević, 2014: Impact of "May" floods on state of human security in the Republic of Serbia. *Bezbednost*, 56(3), 115–128.
- Filipchuk, A., B. Moiseev, N. Malysheva and V. Strakhov, 2018: Russian forests: a new approach to the assessment of carbon stocks and sequestration capacity. *Environ. Dev.*, 26, 68–75, doi:10.1016/j.envdev.2018.03.002.
- Fischer, L.B. and M. Pfaffermayr, 2018: The more the merrier? Migration and convergence among European regions. *Reg. Sci. Urban Econ.*, **72**, 103–114, doi:10.1016/j.regsciurbeco.2017.04.007.
- Follos, F., et al., 2020: The evolution of minimum mortality temperatures as an indicator of heat adaptation: the cases of Madrid and Seville (Spain). *Sci. Total. Environ.*, **747**, 141259, doi:10.1016/j.scitotenv.2020.141259.
- Fontana, G., A. Toreti, A. Ceglar and G. De Sanctis, 2015: Early heat waves over Italy and their impacts on durum wheat yields. *Nat. Hazards Earth Syst. Sci.*, 15(7), 1631–1637, doi:10.5194/nhess-15-1631-2015.

Forbes, B.C., et al., 2016: Sea ice, rain-on-snow and tundra reindeer nomadism in Arctic Russia. *Biol. Lett.*, **12**(11), 20160466, doi:10.1098/rsbl.2016.0466.

- Fortibuoni, T., et al., 2015: Climate impact on Italian fisheries (Mediterranean Sea). *Reg. Environ. Change*, **15**(5), 931–937, doi:10.1007/s10113-015-0781-6.
- Forzieri, G., et al., 2018: Escalating impacts of climate extremes on critical infrastructures in Europe. *Glob. Environ. Change*, 48(November 2017), 97– 107, doi:10.1016/j.gloenvcha.2017.11.007.
- Forzieri, G., A. Cescatti, F.B. e Silva and L. Feyen, 2017: Increasing risk over time of weather-related hazards to the European population: a data-driven prognostic study. *Lancet Planet. Health*, 1(5), e200–e208, doi:10.1016/ S2542-5196(17)30082-7.
- Forzieri, G., et al., 2014: Ensemble projections of future streamflow droughts in Europe. *Hydrol. Earth Syst. Sci.*, **18**(1), 85–108, doi:10.5194/hess-18-85-2014.
- Forzieri, G., et al., 2016: Multi-hazard assessment in Europe under climate change. *Clim. Change*, **137**(1), 105–119, doi:10.1007/s10584-016-1661-x.
- Forzieri, G., et al., 2021: Emergent vulnerability to climate-driven disturbances in European forests. *Nat. Commun.*, **12**(1), 1081, doi:10.1038/s41467-021-21399-7.

- Fosas, D., et al., 2018: Mitigation versus adaptation: Does insulating dwellings increase overheating risk? *Build. Environ.*, **143**, 740–759, doi:10.1016/j. buildenv.2018.07.033.
- Fountoulakis, et al., 2016: Climate change but not unemployment explains the changing suicidality in Thessaloniki Greece (2000–2012). J. Affect. Disord., 193, 331–338.
- Fourcade, Y., S. Åström and E. Öckinger, 2019: Climate and land-cover change alter bumblebee species richness and community composition in subalpine areas. *Biodivers. Conserv.*, 28(3), 639–653, doi:10.1007/s10531-018-1680-1.
- Fowler, H.J., et al., 2021: Towards advancing scientific knowledge of climate change impacts on short-duration rainfall extremes. *Philos. Trans. Royal Soc. A Math. Phys. Eng. Sci.*, **379**(2195), 20190542, doi:10.1098/rsta.2019.0542.
- Fox-Kemper, B., H.T. Hewitt, C. Xiao, G. Aðalgeirsdóttir, S.S. Drijfhout, T.L. Edwards, N.R. Golledge, M. Hemer, R.E. Kopp, G. Krinner, A. Mix, D. Notz, S. Nowicki, I.S. Nurhati, L. Ruiz, J.-B. Sallée, A.B.A. Slangen, and Y. Yu, 2021: Ocean, Cryosphere and Sea Level Change. In: *Climate Change 2021: The Physical Science Basis. Contribution of Working Group I to the Sixth Assessment Report of the Intergovernmental Panel on Climate Change.* [Masson-Delmotte, V., P. Zhai, A. Pirani, S. L. Connors, C. Péan, S. Berger, N. Caud, Y. Chen, L. Goldfarb, M. I. Gomis, M. Huang, K. Leitzell, E. Lonnoy, J. B. R. Matthews, T. K. Maycock, T. Waterfield, O. Yelekçi, R. Yu and B. Zhou (eds.)]. Cambridge University Press, Cambridge.
- Frantzeskaki, N., et al., 2019: Transition pathways to sustainability in greater than 2°C climate futures of Europe. *Reg. Environ. Change*, **19**(3), 777–789, doi:10.1007/s10113-019-01475-x.
- Franzén, M. and E. Öckinger, 2012: Climate-driven changes in pollinator assemblages during the last 60 years in an Arctic mountain region in Northern Scandinavia. J. Insect Conserv., 16(2), 227–238, doi:10.1007/ s10841-011-9410-y.
- Fraschetti, S., et al., 2018: Light and Shade in Marine Conservation Across European and Contiguous Seas. Front. Mar. Sci., 5, 420, doi:10.3389/ fmars.2018.00420.
- Frederikse, T., et al., 2020: The causes of sea-level rise since 1900. *Nature*, **584**(7821), 393–397.
- Free, C.M., et al., 2019: Impacts of historical warming on marine fisheries production. *Science*, 363(6430), 979–983, doi:10.1126/science.aau1758.
- Froese, R., et al., 2018: Status and rebuilding of European fisheries. *Mar. Policy*, 93, 159–170, doi:10.1016/j.marpol.2018.04.018.
- Frolov, A.V., et al., 2014: Second Roshydromet Assessment Report on Climate Change and its consequences in Russian Federation. [Yasukevich, V. V., V. A. Govorkova, I. A. Korneva, T. V. Pavlova and E. N. Popova (eds.)].Roshydromet, Obninsk, Russia, http://downloads.igce.ru/publications/OD\_2\_2014/v2014/ htm/1.htm . (1004 pp).
- Fronzek, S., et al., 2019: Determining sectoral and regional sensitivity to climate and socio-economic change in Europe using impact response surfaces. *Reg. Environ. Change*, **19**(3), 679–693, doi:10.1007/s10113-018-1421-8.
- Fuchs, R., C. Brown and M. Rounsevell, 2020: Europe's Green Deal offshores environmental damage to other nations. *Nature*, **586**, 671–673, doi:10.1038/ d41586-020-02991-1.
- Fuhrer, J., P. Smith and A. Gobiet, 2014: Implications of climate change scenarios for agriculture in alpine regions – a case study in the Swiss Rhone catchment. *Sci. Total Environ.*, **493**, 1232–1241, doi:10.1016/j.scitotenv.2013.06.038.
- Fünfgeld, H., K. Lonsdale and K. Bosomworth, 2019: Beyond the tools: supporting adaptation when organisational resources and capacities are in short supply. *Clim. Change*, **153**(4), 625–641, doi:10.1007/s10584-018-2238-7.
  - Furberg, M., B. Evengård and M. Nilsson, 2011: Facing the limit of resilience: perceptions of climate change among reindeer herding Sami in Sweden. *Glob. Health Action*, 4(1), 8417, doi:10.3402/gha.v4i0.8417.
  - Gädeke, A., et al., 2021: Climate change reduces winter overland travel across the Pan-Arctic even under low-end global warming scenarios. *Environ. Res. Lett.*, **16**(2), 24049, doi:10.1088/1748-9326/abdcf2.

- Gallego-Sala, A.V., et al., 2010: Bioclimatic envelope model of climate change impacts on blanket peatland distribution in Great Britain. *Clim. Res.*, 45, 151–162.
- Galli, G., C. Solidoro and T. Lovato, 2017: Marine heat waves hazard 3D maps and the risk for low motility organisms in a warming Mediterranean Sea. *Front. Mar. Sci.*, 4(136), doi:10.3389/fmars.2017.00136.
- García-León, D., et al., 2021: Current and projected regional economic impacts of heatwaves in Europe. *Nat. Commun.*, **12**, 5807. doi:10.1038/s41467-021-26050-z.
- Garcia-Mozo, H., J. Oteros and C. Galan, 2015: Phenological changes in olive (Ola europaea L.) reproductive cycle in southern Spain due to climate change. Ann. Agric. Environ. Med., 22(3), 421–428, doi:10.5604/12321966.1167706.
- García Molinos, J., et al., 2016: Climate velocity and the future global redistribution of marine biodiversity. *Nat. Clim. Change*, **6**(1), 83–88, doi:10.1038/nclimate2769.
- Gariano, S.L. and F. Guzzetti, 2016: Landslides in a changing climate. *Earth-Sci. Rev.*, **162**, 227–252, doi:10.1016/j.earscirev.2016.08.011.
- Garnier, M. and I. Holman, 2019: Critical review of adaptation measures to reduce the vulnerability of European drinking water resources to the pressures of climate change. *Environ. Manag.*, 64(2), 138–153, doi:10.1007/ s00267-019-01184-5.
- Garonna, I., et al., 2014: Strong contribution of autumn phenology to changes in satellite-derived growing season length estimates across Europe (1982– 2011). *Glob. Change Biol.*, **20**(11), 3457–3470, doi:10.1111/gcb.12625.
- Garrabou, J., et al., 2019: Collaborative database to track mass mortality events in the Mediterranean Sea. *Front. Mar. Sci.*, **6**, 2775, doi:10.3389/ fmars.2019.00707.
- Garrote, L., et al., 2015: Quantitative assessment of climate change vulnerability of irrigation demands in Mediterranean Europe. *Water Resour. Manag.*, **29**(2), 325–338, doi:10.1007/s11269-014-0736-6.
- Gasbarro, F., T. Daddi and F. Iraldo, 2019: The role of past experience with a single climate physical risk in adaptation response to multiple climate physical risks: a multiple case study of Italian companies. *J. Manag. Sustain.*, 9(2), 162, doi:10.5539/jms.v9n2p162.
- Gasbarro, F., F. Iraldo and T. Daddi, 2017: The drivers of multinational enterprises' climate change strategies: a quantitative study on climate-related risks and opportunities. J. Clean. Prod., 160, 8–26, doi:10.1016/j.jclepro.2017.03.018.
- Gasbarro, F. and J. Pinkse, 2016: Corporate adaptation behaviour to deal with climate change: the influence of firm-specific interpretations of physical climate impacts. *Corp. Soc. Responsib. Environ. Manag.*, 23(3), 179–192, doi:10.1002/csr.1374.
- Gasbarro, F., F. Rizzi and M. Frey, 2016: Adaptation measures of energy and utility companies to cope with water scarcity induced by climate change. *Bus. Strat. Env.*, 25(1), 54–72, doi:10.1002/bse.1857.
- Gascon, M., et al., 2015: Mental health benefits of long-term exposure to residential green and blue spaces: a systematic review. *Int. J. Environ. Res. Public Health*, **12**(4), 4354–4379, doi:10.3390/ijerph120404354.
- Gasparrini, A., et al., 2017: Projections of temperature-related excess mortality under climate change scenarios. *Lancet Planet. Health*, 1(9), e360–e367, doi:10.1016/S2542-5196(17)30156-0.
- Gaudard, L., M. Gilli and F. Romerio, 2013: Climate change impacts on hydropower management. *Water Resour. Manag.*, 27(15), 5143–5156, doi:10.1007/s11269-013-0458-1.
- Gauly, M. and S. Ammer, 2020: Challenges for dairy cow production systems arising from climate changes. *Animal*, **14**(S1), S196–S203, doi:10.1017/S1751731119003239.
- Gauly, M., et al., 2013: Future consequences and challenges for dairy cow production systems arising from climate change in Central Europe a review. *Animal*, **7**(5), 843–859, doi:10.1017/S1751731112002352.
- Gaupp, F., J. Hall, S. Hochrainer-Stigler and S. Dadson, 2020: Changing risks of simultaneous global breadbasket failure. *Nat. Clim. Change*, **10**(1), 54–57, doi:10.1038/s41558-019-0600-z.

- Gaupp, F., et al., 2017: Dependency of crop production between global breadbaskets: a copula approach for the assessment of global and regional risk pools: dependency of crop production between global breadbaskets. *Risk Anal.*, **37**(11), 2212–2228, doi:10.1111/risa.12761.
- Gaüzère, P., F. Jiguet and V. Devictor, 2016: Can protected areas mitigate the impacts of climate change on bird's species and communities? *Divers. Distrib.*, 22(6), 625–637, doi:10.1111/ddi.12426.
- Gedan, K.B., et al., 2010: The present and future role of coastal wetland vegetation in protecting shorelines: answering recent challenges to the paradigm. *Clim. Change*, **106**(1), 7–29, doi:10.1007/s10584-010-0003-7.
- Geels, C., et al., 2015: Future premature mortality due to O-3, secondary inorganic aerosols and primary PM in Europe sensitivity to changes in climate, Anthropogenic emissions, population and building stock. *Int. J. Environ. Res. Public Health*, **12**(3), 2837–2869, doi:10.3390/ijerph120302837.
- Gemenne, F., 2011: Why the numbers don't add up: a review of estimates and predictions of people displaced by environmental changes. *Glob. Environ. Change Hum. Policy Dimens.*, **21**, 41–549, doi:10.1016/j. gloenvcha.2011.09.005.
- Gemenne, F. and J. Blocher, 2017: How can migration serve adaptation to climate change? Challenges to fleshing out a policy ideal. *Geogr. J.*, 183(4), 336–347.
- Geneletti, D. and L. Zardo, 2016: Ecosystem-based adaptation in cities: an analysis of European urban climate adaptation plans. *Land Use Policy*, **50**, 38–47, doi:10.1016/j.landusepol.2015.09.003.
- Georgopoulou, E., et al., 2015: A methodological framework and tool for assessing the climate change related risks in the banking sector. *J. Environ. Plan. Manag.*, **58**(5), 874–897, doi:10.1080/09640568.2014.899489.
- Germanwatch, 2020: Global Climate Risk Index 2020. germanwatch.org.

Gerveni, M., A. Fernandes Tomon Avelino and S. Dall'erba, 2020: Drivers of water use in the agricultural sector of the European Union 27. *Environ. Sci. Technol.*, 54(15), 9191–9199, doi:10.1021/acs.est.9b06662.

Ghizzi, L.G., et al., 2018: Effects of functional oils on ruminal fermentation, rectal temperature, and performance of dairy cows under high temperature humidity index environment. *Anim. Feed. Sci. Technol.*, 246(October), 158– 166, doi:10.1016/j.anifeedsci.2018.10.009.

- Gill, A.B., et al., 2018: Implications for the marine environment of energy extraction in the sea. In: *Offshore Energy and Marine Planning* [Yates, K.L. and C.J.A. Bradshaw(eds.)]. Routledge Taylor and Francis Group, London and New York, pp. 132–169.
- Gillingham, P.K., et al., 2015: The effectiveness of protected areas in the conservation of species with changing geographical ranges. *Biol. J. Linn. Soc.*, **115**(3), 707–717, doi:10.1111/bij.12506.
- Gobiet, A., et al., 2014: 21st century climate change in the European Alps—a review. *Sci. Total. Environ.*, **493**, 1138–1151, doi:10.1016/j. scitotenv.2013.07.050.
- Goderniaux, P., et al., 2015: Uncertainty of climate change impact on groundwater reserves – application to a chalk aquifer. J. Hydrol. Reg. Stud., 528, 108–121, doi:10.1016/j.jhydrol.2015.06.018.
- Goldberg, D.S., I. v. Rijn, M. Kiflawi and J. Belmaker, 2019: Decreases in length at maturation of Mediterranean fishes associated with higher sea temperatures. *ICES J. Mar. Sci.*, 76(4), 946–959, doi:10.1093/icesjms/fsz011.
- Goldstein, A., W.R. Turner, J. Gladstone and D.G. Hole, 2019: The private sector's climate change risk and adaptation blind spots. *Nat. Clim. Change*, 9(1), 18–25, doi:10.1038/s41558-018-0340-5.
- Golosov, V., et al., 2018: Assessment of soil erosion rate trends in two agricultural regions of European Russia for the last 60 years. *J. Soils Sediments*, **18**(12), 3388–3403, doi:10.1007/s11368-018-2032-1.
- Gordillo, F.J.L., et al., 2016: Effects of simultaneous increase in temperature and ocean acidification on biochemical composition and photosynthetic performance of common macroalgae from Kongsfjorden (Svalbard). *Polar Biol.*, **39**(11), 1993–2007, doi:10.1007/s00300-016-1897-y.

- Gormley, K.S.G., et al., 2015: Adaptive management, international co-operation and planning for marine conservation hotspots in a changing climate. *Mar. Policy*, **53**, 54–66, doi:10.1016/j.marpol.2014.11.017.
- Gosling, S.N., et al., 2018: PESETA III: Climate Change Impacts on Labour Productivity. ISBN 978-9279969126.
- Grafakos, S., et al., 2020: Integration of mitigation and adaptation in urban climate change action plans in Europe: a systematic assessment. *Renew. Sustain. Energy Rev.*, **121**, 109623, doi:10.1016/j.rser.2019.109623.
- Graham, E., J. Humbly and T. Dawson, 2017: Scotland's eroding heritage: a collaborative response to the impact of climate change. Archaeol. Rev. Camb., 32(2), 141–158, doi:10.17863/CAM.23645.
- Gralepois, M., et al., 2016: Is flood defense changing in nature? Shifts in the flood defense strategy in six European countries. *Ecol. Soc.*, **21**(4), 37, doi:10.5751/ES-08907-210437.
- Grantham Research Institute, 2021: *Climate Change Laws of the World*. Grantham Research Institute on Climate Change and the Environment, London, https://climate-laws.org/. Accessed 2021.
- Green, J.K., et al., 2019: Large influence of soil moisture on long-term terrestrial carbon uptake. *Nature*, **565**(7740), 476–479, doi:10.1038/s41586-018-0848-x.
- Greene, G., S. Paranjothy and S. Palmer, 2015: Resilience and vulnerability to the psychological harm from flooding: the role of social cohesion. *Am. J. Public Health*, **105**(9), 1792–1795, doi:10.2105/AJPH.2015.302709.
- Greve, P., et al., 2018: Global assessment of water challenges under uncertainty in water scarcity projections. *Nat. Sustain.*, 1(9), 486–494, doi:10.1038/ s41893-018-0134-9.
- Grillakis, M., A. Koutroulis and I. Tsanis, 2016: The 2°C global warming effect on summer European tourism through different indices. *Int. J. Biometeorol.*, 60(8), 1205–1215, doi:10.1007/s00484-015-1115-6.
- Grillakis, M.G., 2019: Increase in severe and extreme soil moisture droughts for Europe under climate change. *Sci. Total Environ.*, 660, 1245–1255, doi:10.1016/j.scitotenv.2019.01.001.
- Grizzetti, B., et al., 2017: Human pressures and ecological status of European rivers. *Sci. Rep.*, **7**(1), 205, doi:10.1038/s41598-017-00324-3.
- Groundstroem, F. and S. Juhola, 2019: A framework for identifying cross-border impacts of climate change on the energy sector. *Environ. Syst. Decis.*, **39**(1), 3–15.
- Guerra, C.A., M.J. Metzger, J. Maes and T. Pinto-Correia, 2016: Policy impacts on regulating ecosystem services: looking at the implications of 60 years of landscape change on soil erosion prevention in a Mediterranean silvopastoral system. *Landsc. Ecol.*, **31**(2), 271–290, doi:10.1007/s10980-015-0241-1.

Guerreiro, S., et al., 2018: Future heat-waves, droughts and floods in 571 European cities. *Environ. Res. Lett.*, **13**(3), doi:10.1088/1748-9326/aaaad3.

- Günther, A., et al., 2020: Prompt rewetting of drained peatlands reduces climate warming despite methane emissions. *Nat. Commun.*, **11**(1), 1644, doi:10.1038/s41467-020-15499-z.
- Guo, Y., et al., 2018: Quantifying excess deaths related to heatwaves under climate change scenarios: a multicountry time series modelling study. *PLoS Med.*, **15**(7), e1002629.
- Gutiérrez, C., et al., 2020: Future evolution of surface solar radiation and photovoltaic potential in Europe: investigating the role of aerosols. *Environ. Res. Lett.*, **15**, 34035, doi:10.1088/1748-9326/ab6666.
- Gutiérrez, J.M., R.G. Jones, G.T. Narisma, L.M. Alves, M. Amjad, I. V. Gorodetskaya,
  M. Grose, N.A.B. Klutse, S. Krakovska, J. Li, D. Martínez-Castro, L.O. Mearns,
  S.H. Mernild, T. Ngo-Duc, B. van den Hurk, and J.-H. Yoon, 2021: Atlas. In: *Climate Change 2021: The Physical Science Basis. Contribution of Working Group I to the Sixth Assessment Report of the Intergovernmental Panel on Climate Change*. [Masson-Delmotte, V., P. Zhai, A. Pirani, S. L. Connors, C.
  Péan, S. Berger, N. Caud, Y. Chen, L. Goldfarb, M. I. Gomis, M. Huang, K.
  Leitzell, E. Lonnoy, J. B. R. Matthews, T. K. Maycock, T. Waterfield, O. Yelekçi,
  R. Yu and B. Zhou (eds.)]. Cambridge University Press, Cambridge.

- Haasnoot, M., et al., 2020a: Defining the solution space to accelerate climate change adaptation. *Reg. Environ. Change*, **20**(2), 1–5, doi:10.1007/s10113-020-01623-8.
- Haasnoot, M., et al., 2020b: Adaptation to uncertain sea-level rise; how uncertainty in Antarctic mass-loss impacts the coastal adaptation strategy of the Netherlands. *Environ. Res. Lett.*, **15**(3), 34007, doi:10.1088/1748-9326/ ab666c.
- Haasnoot, M., J. Kwakkel, W. Walker and J. ter Maat, 2013: Dynamic adaptive policy pathways: a method for crafting robust decisions for a deeply uncertain world. *Glob. Environ. Change Policy Dimens.*, 23(2), 485–498, doi:10.1016/j.gloenvcha.2012.12.006.
- Haasnoot, M., J. Lawrence and A.K. Magnan, 2021a: Pathways to coastal retreat. Science, 372(6548), 1287, doi:10.1126/science.abi6594.
- Haasnoot, M., S. van 't Klooster and J. van Alphen, 2018: Designing a monitoring system to detect signals to adapt to uncertain climate change. *Glob. Environ. Change*, **52**, 273–285, doi:10.1016/j.gloenvcha.2018.08.003.
- Haasnoot, M., et al., 2019: Generic adaptation pathways for coastal archetypes under uncertain sea-level rise. *Environ. Res. Commun.*, 1, 071006, doi:10.1088/2515-7620/ab1871.
- Haasnoot, M., et al., 2021b: Long-term sea-level rise necessitates a commitment to adaptation: a first order assessment. *Clim. Risk Manag.*, 34, 100355, doi:10.1016/j.crm.2021.100355.
- Habel, J., M. Samways and T. Schmitt, 2019: Mitigating the precipitous decline of terrestrial European insects: requirements for a new strategy. *Biodivers. Conserv.*, 28(6), 1343–1360, doi:10.1007/s10531-019-01741-8.
- Haer, T., W.J.W. Botzen and J.C.J.H. Aerts, 2019: Advancing disaster policies by integrating dynamic adaptive behaviour in risk assessments using an agent-based modelling approach. *Environ. Res. Lett.*, **14**(4), 44022–44022, doi:10.1088/1748-9326/ab0770.
- Haer, T., T.G. Husby, W.J.W. Botzen and J.C.J.H. Aerts, 2020: The safe development paradox: an agent-based model for flood risk under climate change in the European Union. *Glob. Environ. Change*, **60**, 102009, doi:10.1016/j. gloenvcha.2019.102009.
- Hagenlocher, M., et al., 2019: Drought vulnerability and risk assessments: state of the art, persistent gaps, and research agenda. *Environ. Res. Lett.*, 14(8), 83002, doi:10.1088/1748-9326/ab225d.
- Halkos, G., A. Skouloudis, C. Malesios and K. Evangelinos, 2018: Bouncing back from extreme weather events: some preliminary findings on resilience barriers facing small and medium-sized enterprises. *Bus. Strateg. Environ.*, 27(4), 547–559, doi:10.1002/bse.2019.
- Hall, C.M., T. Baird, M. James and Y. Ram, 2016: Climate change and cultural heritage: conservation and heritage tourism in the Anthropocene. *J. Herit. Tour.*, **11**(1), 10–24, doi:10.1080/1743873X.2015.1082573.
- Hall, J.W., H. Harvey and L.J. Manning, 2019: Adaptation thresholds and pathways for tidal flood risk management in London. *Clim. Risk Manag.*, 24, 42–58, doi:10.1016/j.crm.2019.04.001.
- Hallegatte, S., et al., 2016: Shock Waves: Managing the Impacts of Climate Change on Poverty. Climate Change and Development Series. World Bank, Washington DC, doi:10.1596/978-1-4648-0673-5.
- Hallegatte, S. and J. Rozenberg, 2017: Climate change through a poverty lens. Nat. Clim. Change, 7(4), 250–256, doi:10.1038/nclimate3253.
- Halupka, L. and K. Halupka, 2017: The effect of climate change on the duration of avian breeding seasons: a meta-analysis. *Proc. R. Soc. B Biol. Sci.*, 284(1867), 20171710, doi:10.1098/rspb.2017.1710.
- Hamdy, M., S. Carlucci, P.-J. Hoes and J.L.M. Hensen, 2017: The impact of climate change on the overheating risk in dwellings—a Dutch case study. *Build. Environ.*, **122**, 307–323, doi:10.1016/j.buildenv.2017.06.031.
- Hamidov, A., et al., 2018: Impacts of climate change adaptation options on soil functions: a review of European case-studies. *Land Degrad. Dev.*, 29(8), 2378–2389, doi:10.1002/ldr.3006.
- Hamon, K.G., et al., 2021: Future socio-political scenarios for aquatic resources in Europe: an operationalized framework for marine fisheries projections. *Front. Mar. Sci.*, 8(March), 1–21, doi:10.3389/fmars.2021.578516.

- Handisyde, N., T.C. Telfer and L.G. Ross, 2017: Vulnerability of aquaculturerelated livelihoods to changing climate at the global scale. *Fish Fish.*, **18**(3), 466–488, doi:10.1111/faf.12186.
- Hanger, S., C. Haug, T. Lung and L. Bouwer, 2015: Mainstreaming climate change in regional development policy in Europe: five insights from the 2007–2013 programming period. *Reg. Environ. Change*, **15**(6), 973–985, doi:10.1007/ s10113-013-0549-9.
- Hanger, S., et al., 2018: Insurance, public assistance, and household flood risk reduction: a comparative study of Austria, England, and Romania. *Risk Anal.*, 38(4), 680–693, doi:10.1111/risa.12881.

Hanna, E. G. and P.W. Tait, 2015: Limitations to thermoregulation and acclimatization challenge human adaptation to global warming. *Int. J. Environ. Res. Public Health*, **12**(7), 8034–8074, doi:10.3390/ijerph120708034.

- Hannah, L., et al., 2013: Climate change, wine, and conservation. *Proc. Natl. Acad. Sci.*, **110**(17), 6907–6912, doi:10.1073/pnas.1210127110.
- Hansen, B.B., et al., 2014: Warmer and wetter winters: characteristics and implications of an extreme weather event in the High Arctic. *Environ. Res. Lett.*, 9(11), 114021, doi:10.1088/1748-9326/9/11/114021.
- Hao, Z., F. Hao, V.P. Singh and X. Zhang, 2018: Changes in the severity of compound drought and hot extremes over global land areas. *Environ. Res. Lett.*, **13**(12), 124022, doi:10.1088/1748-9326/aaee96.
- Harkin, D., et al., 2020: Impacts of Climate Change on Cultural Heritage. MCCIP Science Review, 2020, 616–641, doi:10.14465/2020.ARC26.CHE.
- Harman, B.P., S. Heyenga, B.M. Taylor and C.S. Fletcher, 2015: Global lessons for adapting coastal communities to protect against storm surge inundation. J. Coast. Res., 31(4), 790–801, doi:10.2112/JCOASTRES-D-13-00095.1.
- Harris, J., N. Rodenhouse and R. Holmes, 2019: Decline in beetle abundance and diversity in an intact temperate forest linked to climate warming. *Biol. Conserv.*, 240, doi:10.1016/j.biocon.2019.108219.
- Harrison, P.A., et al., 2019: Differences between low-end and high-end climate change impacts in Europe across multiple sectors. *Reg. Environ. Change*, 16, 695–709, doi:10.1007/s10113-018-1352-4.
- Harrison, P.A., R.W. Dunford, I.P. Holman and M.D.A. Rounsevell, 2016: Climate change impact modelling needs to include cross-sectoral interactions. *Nat. Clim. Change*, 6(9), 885, doi:10.1038/nclimate3039.
- Harte, M., R. Tiller, G. Kailis and M. Burden, 2019: Countering a climate of instability: the future of relative stability under the Common Fisheries Policy. *ICES J. Mar. Sci.*, 76(7), 1951–1958, doi:10.1093/icesjms/fsz109.
- Hartmann, T. and T. Spit, 2016: Legitimizing differentiated flood protection levels – consequences of the European flood risk management plan. *Environ. Sci. Policy*, **55**, 361–367, doi:10.1016/j.envsci.2015.08.013.
- Haugen, A. and J. Mattsson, 2011: Preparations for climate change's influences on cultural heritage. *Int. J. Clim. Change Strateg. Manag.*, 3(4), 386–401, doi:10.1108/17568691111175678.
- Hausner, V. H., S. Engen, C. Brattland and P. Fauchald, 2020: Sámi knowledge and ecosystem-based adaptation strategies for managing pastures under threat from multiple land uses. J. Appl. Ecol., 57(9), 1656–1665, doi:10.1111/1365-2664.13559.
- Haussig, J., et al., 2018: Early start of the West Nile fever transmission season 2018 in Europe. *Euro Surveill.*, **23**(32), 7–12, doi:10.2807/1560-7917. ES.2018.23.32.1800428.
- Hayashi, N., 2017: The human dimension of climate change research in Greenland: towards a new form of knowledge generation. *Low Temp. Sci.*, 75, 131–141, doi:10.14943/lowtemsci.75.131.
- Hayes, K. and B. Poland, 2018: Addressing mental health in a changing climate: incorporating mental health indicators into climate change and health vulnerability and adaptation assessments. *Int. J. Environ. Res. Public Health*, 15(9), 1806.
- Hazarika, R., et al., 2021: Multi-actor perspectives on afforestation and reforestation strategies in Central Europe under climate change. *Ann. For. Sci.*, **78**(3), 60, doi:10.1007/s13595-021-01044-5.

- Heathcote, J., H. Fluck and M. Wiggins, 2017: Predicting and adapting to climate change: challenges for the historic environment. *Hist. Environ. Policy Pract.*, 8(2), 89–100, doi:10.1080/17567505.2017.1317071.
- Hedlund, J., S. Fick, H. Carlsen and M. Benzie, 2018: Quantifying transnational climate impact exposure: new perspectives on the global distribution of climate risk. *Glob. Environ. Change Policy Dimens.*, **52**, 75–85, doi:10.1016/j. gloenvcha.2018.04.006.
- Heidrich, O., et al., 2016: National climate policies across Europe and their impacts on cities strategies. J. Environ. Manag., 168, 36–45, doi:10.1016/j. jenvman.2015.11.043.
- Heikkinen, M., et al., 2020a: Transnational municipal networks and climate change adaptation: a study of 377 cities. J. Clean. Prod., 257, 120474, doi:10.1016/j.jclepro.2020.120474.
- Heikkinen, R.K., et al., 2020b: Fine-grained climate velocities reveal vulnerability of protected areas to climate change. *Sci. Rep.*, **10**(1), 1678, doi:10.1038/ s41598-020-58638-8.
- Heinicke, J., S. Ibscher, V. Belik and T. Amon, 2019: Cow individual activity response to the accumulation of heat load duration. *J. Therm. Biol.*, **82**(March), 23–32, doi:10.1016/j.jtherbio.2019.03.011.
- Heinz, F., et al., 2015: Emergence of tick-borne encephalitis in new endemic areas in Austria: 42 years of surveillance. *Euro Surveill.*, 20(13), 9–16, doi:10.2807/1560-7917.ES2015.20.13.21077.
- Helama, S., J. Holopainen and T. Partonen, 2013: Temperature-associated suicide mortality: contrasting roles of climatic warming and the suicide prevention program in Finland. *Environ. Health Prev. Med.*, 18(5), 349–355, doi:10.1007/s12199-013-0329-7.
- Helle, T. and I. Kojola, 2008: Demographics in an alpine reindeer herd: effects of density and winter weather. *Ecography*, **31**(2), 221–230, doi:10.1111/ j.0906-7590.2008.4912.x.
- Hellmann, F., R. Alkemade and O. Knol, 2016: Dispersal based climate change sensitivity scores for European species. *Ecol. Indic.*, **71**, 41–46, doi:10.1016/j. ecolind.2016.06.013.
- Hennessy, D., L. Delaby, A. van den Pol-van Dasselaar and L. Shalloo, 2020: Increasing grazing in dairy cow milk production systems in Europe. *Sustainability*, **12**(6), doi:10.3390/su12062443.
- Heracleous, C. and A. Michael, 2018: Assessment of overheating risk and the impact of natural ventilation in educational buildings of Southern Europe under current and future climatic conditions. *Energy*, **165**, 1228–1239, doi:10.1016/j.energy.2018.10.051.
- Hermans, L.M., M. Haasnoot, J. ter Maat and J.H. Kwakkel, 2017: Designing monitoring arrangements for collaborative learning about adaptation pathways. *Environ. Sci. Policy*, 69, 29–38, doi:10.1016/j.envsci.2016.12.005.
- Hermoso, V., M. Clavero, D. Villero and L. Brotons, 2017: EU's conservation efforts need more strategic investment to meet continental commitments. *Conserv. Lett.*, **10**(2), 231–237, doi:10.1111/conl.12248.
- Hermoso, V., D. Villero, M. Clavero and L. Brotons, 2018: Spatial prioritisation of EU's LIFE-Nature programme to strengthen the conservation impact of Natura 2000. J. Appl. Ecol., 55(4), 1575–1582, doi:10.1111/1365-2664.13116.
- Hernández-Morcillo, M., et al., 2018: Scanning agroforestry-based solutions for climate change mitigation and adaptation in Europe. *Environ. Sci. Policy*, 80(November 2017), 44–52, doi:10.1016/j.envsci.2017.11.013.
- Hertig, E., 2019: Distribution of Anopheles vectors and potential malaria transmission stability in Europe and the Mediterranean area under future climate change. *Parasites Vectors*, **12**, doi:10.1186/s13071-018-3278-6.
- Herzog, F. and I. Seidl, 2018: Swiss alpine summer farming: current status and future development under climate change. *Rangel. J.*, 40(5), 501–511, doi:10.1071/RJ18031.
- Hewitt, C.D., et al., 2020: Making society climate resilient: international progress under the global framework for climate services. *Bull. Am. Meteorol. Soc.*, 101(2), E237–E252.
- Hickman, C., 2019: Children and climate change: exploring children's feelings about climate change using free association narrative interview

methodology. In: *Climate Psychology: On Indifference to Disaster* [Hoggett, P.(ed.)]. Springer International Publishing, Cham, pp. 41–59. ISBN 978-3030117412.

- Hidalgo, M., et al., 2019: Accounting for ocean connectivity and hydroclimate in fish recruitment fluctuations within transboundary metapopulations. *Ecol. Appl.*, **29**(5), doi:10.1002/eap.1913. PMID - 31144784.
- Hillebrand, H., et al., 2018: Biodiversity change is uncoupled from species richness trends: consequences for conservation and monitoring. J. Appl. Ecol., 55(1), 169–184, doi:10.1111/1365-2664.12959.
- Hinkel, J., et al., 2018: The ability of societies to adapt to twenty-first-century sea-level rise. *Nat. Clim. Change*, 8(7), 570–578, doi:10.1038/s41558-018-0176-z.
- Hinkel, J., et al., 2019: Meeting user needs for sea level rise information: a decision analysis perspective. *Earth's Future*, 7(3), 320–337, doi:10.1029/2018EF001071.
- Hjerne, O., et al., 2019: Climate driven changes in timing, composition and magnitude of the Baltic Sea phytoplankton spring bloom. *Front. Mar. Sci.*, **6**, 482, doi:10.3389/fmars.2019.00482.
- Hlásny, T., et al., 2014: Climate change increases the drought risk in Central European forests: What are the options for adaptation? *For. J.*, **60**(1), 5–18, doi:10.2478/forj-2014-0001.
- Hlásny, T., et al., 2021: Devastating outbreak of bark beetles in the Czech Republic: drivers, impacts, and management implications. *For. Ecol. Manag.*, **490**, 119075, doi:10.1016/j.foreco.2021.119075.
- Hock, R., et al., 2019: High Mountain Areas. In: *IPCC Special Report on the Ocean and Cryosphere in a Changing Climate*. [Masson-Delmotte, V., P. Zhai, H.-O. Pörtner, D. Roberts, J. Skea, P. R. Shukla, A. Pirani, W. Moufouma Okia, R. P. C. Péan, S. Connors, J. B. R. Matthews, Y. Chen, X. Zhou, M. I. Gomis, E. Lonnoy, T. Maycock, M. Tignor and T. Waterfield (eds.)], Cambridge University Press, Cambridge, pp. 1–94. ISBN 978-0321267979.
- Hoegh-Guldberg, O., et al., 2018: Impacts of 1.5°C Global Warming on Natural and Human Systems. In: Global Warming of 1.5°C. An IPCC Special Report on the Impacts of Global Warming of 1.5°C Above Pre-industrial Levels and Related Global Greenhouse Gas Emission Pathways, in the Context of Strengthening the Global Response to the Threat of Climate Change, Sustainable Development, and Efforts to Eradicate Poverty. [Masson-Delmotte, V., P. Zhai, H.-O. Pörtner, D. Roberts, J. Skea, P. R. Shukla, A. Pirani, W. Moufouma-Okia, C. Péan, R. Pidcock, S. Connors, J. B. R. Matthews, Y. Chen, X. Zhou, M. I. Gomis, E. Lonnoy, T. Maycock, M. Tignor and T. Waterfield (eds.)]. Cambridge University Press, Cambridge, pp. 175–311.
- Hoffmann, R., et al., 2020: A meta-analysis of country-level studies on environmental change and migration. *Nat. Clim. Change*, **10**(10), 904–912, doi:10.1038/s41558-020-0898-6.
- Holgersen, S. and A. Malm, 2015: "Green fix" as crisis management or, in which world is Malmö the world's greenest city? *Geograf. Ann. Ser. B Hum. Geogr.*, 97(4), 275–290, doi:10.1111/geob.12081.
- Holman, I.P., et al., 2018: Improving the representation of adaptation in climate change impact models. *Reg. Environ. Change*, **19**(3), 711–721, doi:10.1007/ s10113-018-1328-4.
- Holman, I.P., C. Brown, V. Janes and D. Sandars, 2017: Can we be certain about future land use change in Europe? A multi-scenario, integrated-assessment analysis. *Agric. Syst.*, **151**, 126–135, doi:10.1016/j.agsy.2016.12.001.
- Holscher, K., N. Frantzeskaki and D. Loorbach, 2019: Steering transformations under climate change: capacities for transformative climate governance and the case of Rotterdam, the Netherlands. *Reg. Environ. Change*, **19**(3), 791–805, doi:10.1007/s10113-018-1329-3.
- Holt, J., et al., 2018: Climate-driven change in the North Atlantic and Arctic oceans can greatly reduce the circulation of the North Sea. *Geophys. Res. Lett.*, 45(21), 11827–811836, doi:10.1029/2018GL078878.
- Holt, J., et al., 2016: Potential impacts of climate change on the primary production of regional seas: a comparative analysis of five European seas. *Prog. Oceanogr.*, **140**, 91–115, doi:10.1016/j.pocean.2015.11.004.

Holzkämper, A., 2020: Varietal adaptations matter for agricultural water use – a simulation study on grain maize in Western Switzerland. Agric. Water Manag., 237, 106202–106202, doi:10.1016/j.agwat.2020.106202.

Hopkins, C.R., D.M. Bailey and T. Potts, 2016a: Perceptions of practitioners: managing marine protected areas for climate change resilience. *Ocean. Coast. Manag.*, **128**, 18–28, doi:10.1016/j.ocecoaman.2016.04.014.

Hopkins, C.R., D.M. Bailey and T. Potts, 2016b: Scotland's Marine Protected Area network: reviewing progress towards achieving commitments for marine conservation. *Mar. Policy*, **71**, 44–53, doi:10.1016/j.marpol.2016.05.015.

Horstkotte, T., C. Sandström and J. Moen, 2014: Exploring the multiple use of boreal landscapes in northern Sweden: the importance of social-ecological diversity for mobility and flexibility. *Hum. Ecol.*, **42**(5), 671–682, doi:10.1007/ s10745-014-9687-z.

Howard, A.J., 2013: Managing global heritage in the face of future climate change: the importance of understanding geological and geomorphological processes and hazards. *Int. J. Herit. Stud.*, **19**(7), 632–658, doi:10.1080/135 27258.2012.681680.

Howard, J., et al., 2017: Clarifying the role of coastal and marine systems in climate mitigation. *Front. Ecol. Environ.*, **15**(1), 42–50, doi:10.1002/fee.1451.

Howard, S., S. Howard and S. Howard, 2020: Quantitative market analysis of the European Climate Services sector – the application of the kMatrix big data market analytical tool to provide robust market intelligence. *Clim. Serv.*, **17**, 100108–100108, doi:10.1016/j.cliser.2019.100108.

Howlett, M. and A. Kemmerling, 2017: Calibrating climate change policies: the causes and consequences of sustained under-reaction. *J. Environ. Policy Plan.*, **19**(6), 625–637, doi:10.1080/1523908X.2017.1324772.

Hudson, P., 2018: A comparison of definitions of affordability for flood risk adaption measures: a case study of current and future risk-based flood insurance premiums in Europe. *Mitig. Adapt. Strateg. Glob. Change*, 23(7), 1019–1038, doi:10.1007/s11027-017-9769-5.

Hudson, P., W. Botzen, L. Feyen and J. Aerts, 2016: Incentivising flood risk adaptation through risk based insurance premiums: trade-offs between affordability and risk reduction. *Ecol. Econ.*, **125**, 1–13, doi:10.1016/j. ecolecon.2016.01.015.

Huete-Stauffer, C., et al., 2011: Paramuricea clavata (Anthozoa, Octocorallia) loss in the Marine Protected Area of Tavolara (Sardinia, Italy) due to a mass mortality event. *Mar. Ecol.*, **32**(Suppl), 107–116, doi:10.1111/j.1439-0485.2011.00429.x.

Hunt, A., et al., 2017: Climate and weather service provision: economic appraisal of adaptation to health impacts. *Clim. Serv.*, 7, 78–86, doi:10.1016/j. cliser.2016.10.004.

Huntington, H.P., et al., 2017: How small communities respond to environmental change: patterns from tropical to polar ecosystems. *Ecol. Soc.*, 22(3).

Ibrahim, A. and S.L.J. Pelsmakers, 2018: Low-energy housing retrofit in North England: overheating risks and possible mitigation strategies. *Build. Serv. Eng. Res. Technol.*, **39**(2), 161–172, doi:10.1177/0143624418754386.

Ide, T., M. Brzoska, J.F. Donges and C.F. Schleussner, 2020: Multi-method evidence for when and how climate-related disasters contribute to armed conflict risk. *Glob. Environ. Change Policy Dimens.*, **62**, doi:10.1016/j. gloenvcha.2020.102063.

IEA, 2018: The Future of Cooling – Opportunities for Energy Efficient Air Conditioning. International Energy Agency, France, https://webstore.iea. org/download/direct/1036?fileName=The\_Future\_of\_Cooling.pdf. Accessed 2020.

IFPRI, 2018: 2018 Global Food Policy Report. International Food Policy Research Institute, Washington, DC, http://www.ifpri.org/publication/2018-globalfood-policy-report. Accessed 2021.

Iglesias, A. and L. Garrote, 2015: Adaptation strategies for agricultural water management under climate change in Europe. *Agric. Water Manag.*, **155**, 113–124, doi:10.1016/j.agwat.2015.03.014.

Ikpewe, I.E., A.R. Baudron, A. Ponchon and P.G. Fernandes, 2021: Bigger juveniles and smaller adults: changes in fish size correlate with warming seas. J. Appl. Ecol., 58(4), 847–856, doi:10.1111/1365-2664.13807. Inuit Circumpolar Council, 2020: Food Sovereignty and Self-governance: Inuit Role in Managing Arctic Marine Resources. Anchorage, AK, https:// www.culturalsurvival.org/sites/default/files/FSSG%20Report\_%20LR%20 %281%29.pdf. Accessed 2020.

Iosub, M., A. Enea and I. Mine 2019: Flash Flood Impact on the Cultural Heritage in Moldova Region, Romania. Case Study: Jijia Valley. 19th SGEM International Multidisciplinary Scientific GeoConference EXPO Proceedings, SGEM, Sofia, doi:10.5593/sgem2019/2.2/S11.103.

IPBES, 2018: The Regional Assessment Report on Biodiversity and Ecosystem Services for Europe and Central Asia. [Rounsevell, M., M. Fischer, A. Torre-Marin Rando and A. Mader (eds.)]. IPBES Secretariat, Bonn, Germany, http://www.ipbes.dk/wp-content/uploads/2018/09/EuropaCentralAsia\_ SPM\_2018.pdf. (892 pp).

IPCC, 2019: Special Report: The Ocean and Cryosphere in a Changing Climate. [Pörtner, H.-O., D. C. Roberts, V. Masson-Delmotte, P. Zhai, M. Tignor, E. Poloczanska, K. Mintenbeck, M. Nicolai, A. Okem, J. Petzold, B. Rama and N. Weyer (eds.)]. Cambridge University Press, Cambridge (1170 pp).

IPCC, 2021: Climate Change 2021: The Physical Science Basis. Contribution of Working Group I to the Sixth Assessment Report of the Intergovernmental Panel on Climate Change [Masson-Delmotte, V., P. Zhai, A. Pirani, S.L. Connors, C. Péan, S. Berger, N. Caud, Y. Chen, L. Goldfarb, M.I. Gomis, M. Huang, K. Leitzell, E. Lonnoy, J.B.R. Matthews, T.K. Maycock, T. Waterfield, O. Yelekçi, R. Yu, and B. Zhou (eds.)]. Cambridge University Press, Cambridge. In Press.

Irvine, E.A., K.P. Shine and M. A. Stringer, 2016: What are the implications of climate change for trans-Atlantic aircraft routing and flight time? *Transp. Res. Part D Transp. Environ.*, 47, 44–53, doi:10.1016/j.trd.2016.04.014.

Isaksson, K. and S. Heikkinen, 2018: Sustainability transitions at the Frontline. Lock-in and potential for change in the local planning arena. *Sustainability*, **10**(3), doi:10.3390/su10030840.

Ito, A., et al., 2020: Pronounced and unavoidable impacts of low-end global warming on northern high-latitude land ecosystems. *Environ. Res. Lett.*, 15(4), 44006, doi:10.1088/1748-9326/ab702b.

Ivanov, V.P., et al., 2016: Invasion of the Caspian Sea by the comb jellyfish Mnemiopsis Leidyi (Ctenophora). *Biol. Invasions*, 2(3), 255–258, doi:10.1023/A:1010098624728.

Izaguirre, C., et al., 2021: Climate change risk to global port operations. *Nat. Clim. Change*, **11**(1), 14–20, doi:10.1038/s41558-020-00937-z.

Jacob, D., et al., 2018: Climate impacts in Europe under +1.5°C global warming. *Earth's Future*, **6**, 264–285, doi:10.1002/eft2.286.

Jacob, D., et al., 2014: EURO-CORDEX: new high-resolution climate change projections for European impact research. *Reg. Environ. Change*, 14(2), 563–578, doi:10.1007/s10113-013-0499-2.

Jacob, D.J. and D.A. Winner, 2009: Effect of climate change on air quality. *Atmosp. Environ.*, **43**(1), 51–63, doi:10.1016/j.atmosenv.2008.09.051.

Jacob, K.H., 2015: Sea level rise, storm risk, denial, and the future of coastal cities. *Bull. At. Sci.*, **71**(5), 40–50, doi:10.1177/0096340215599777.

Jactel, H., et al., 2017: Tree diversity drives forest stand resistance to natural disturbances. *Curr. For. Rep.*, 3(3), 223–243, doi:10.1007/s40725-017-0064-1.

Jaenson, T., et al., 2012: Changes in the geographical distribution and abundance of the tick Ixodes ricinus during the past 30 years in Sweden. *Parasites Vectors*, 5, doi:10.1186/1756-3305-5-8.

Jäger, H., G. Peratoner, U. Tappeiner and E. Tasser, 2020: Grassland biomass balance in the European Alps: current and future ecosystem service perspectives. *Ecosyst. Serv.*, **45**(July), 101163–101163, doi:10.1016/j. ecoser.2020.101163.

Jäger, J., et al., 2015: Assessing policy robustness of climate change adaptation measures across sectors and scenarios. *Clim. Change*, **128**(3), 395–407, doi:10.1007/s10584-014-1240-y.

Jantke, K., J. Müller, N. Trapp and B. Blanz, 2016: Is climate-smart conservation feasible in Europe? Spatial relations of protected areas, soil carbon, and land values. *Environ. Sci. Policy*, **57**, 40–49, doi:10.1016/j.envsci.2015.11.013.

- Jarić, I., et al., 2019: Susceptibility of European freshwater fish to climate change: species profiling based on life-history and environmental characteristics. *Glob. Change Biol.*, **25**(2), 448–458, doi:10.1111/gcb.14518.
- Jenkins, K., et al., 2014a: Implications of climate change for thermal discomfort on underground railways. *Transp. Res. Part D Transp. Environ.*, **30**, 1–9, doi:10.1016/j.trd.2014.05.002.
- Jenkins, K., et al., 2014b: Probabilistic spatial risk assessment of heat impacts and adaptations for London. *Clim. Change*, **124**(1), 105–117, doi:10.1007/ s10584-014-1105-4.
- Jiang, L., et al., 2020: Effects of sea-level rise on tides and sediment dynamics in a Dutch tidal bay. *Ocean Sci.*, **16**, 307–321, doi:uuid/E5C4F306-9A38-4407-8AED-A8523359437B.
- Johannessen, Å., et al., 2019: Transforming urban water governance through social (triple-loop) learning. *Environ. Policy Gov.*, **0**(0), doi:10.1002/eet.1843.
- Jokinen, S., J.J. Virtasalo, T.S. Jilbert and J. Kaiser, 2018: A 1500-year multiproxy record of coastal hypoxia from the northern Baltic Sea indicates unprecedented deoxygenation over the 20th century. *Biogeosciences*, 15, 3975–4001, doi:10.1016/S0016-7037(00)00539-1.
- Joly, M. and E.I. Ungureanu, 2018: Global warming and skiing: analysis of the future of skiing in the Aosta valley. *Worldw. Hosp. Tour. Themes*, **10**(2), 161– 171, doi:10.1108/WHATT-12-2017-0077.
- Jones, A.W. and A. Phillips, 2016: Voluntary business engagement in climate change: a study of the ClimateWise principles. J. Clean. Prod., 137, 131–143, doi:10.1016/j.jclepro.2016.07.064.
- Jones, B. and B.C. O'Neill, 2016: Spatially explicit global population scenarios consistent with the Shared Socioeconomic Pathways. *Environ. Res. Lett.*, 11(8), doi:10.1088/1748-9326/11/8/084003.
- Jones, E., et al., 2019: The state of desalination and brine production: a global outlook. *Sci. Total Environ.*, 657, 1343–1356, doi:10.1016/j. scitotenv.2018.12.076.
- Jones, P.J.S., L.M. Lieberknecht and W. Qiu, 2016: Marine spatial planning in reality: introduction to case studies and discussion of findings. *Mar. Policy*, 71, 256–264, doi:10.1016/j.marpol.2016.04.026.
- Jongman, B., et al., 2014: Increasing stress on disaster-risk finance due to large floods. *Nat. Clim. Change*, **4**(4), 264–268, doi:10.1038/NCLIMATE2124.
- Jongman, B., P.J. Ward and J. Aerts, 2012: Global exposure to river and coastal flooding: long term trends and changes. *Glob. Environ. Change Policy Dimens.*, 22(4), 823–835, doi:10.1016/j.gloenvcha.2012.07.004.
- Jongman, B., et al., 2015: Declining vulnerability to river floods and the global benefits of adaptation. *Proc. Natl. Acad. Sci.*, **112**(18), E2271–E2280, doi:10.1073/pnas.1414439112.
- Jore, S., et al., 2014: Climate and environmental change drives Ixodes ricinus geographical expansion at the northern range margin. *Parasites Vectors*, **7**, doi:10.1186/1756-3305-7-11.
- Jouzel, J. and A. Michelot, 2016: La justice climatique: enjeux et perspectives pour la France. *Avis CESE*, **10**, 66.
- JRCdatacatalogue, 2021: GHSL Global Human Settlement Layer. JRC, https://ghsl.jrc.ec.europa.eu/ghs\_bu2019.php. Accessed 2021.
- Juhola, S., E. Glaas, B.-O. Linnér and T.-S. Neset, 2016: Redefining maladaptation. *Environ. Sci. Policy*, **55**, 135–140, doi:10.1016/j.envsci.2015.09.014.
- Jurt, C., et al., 2015: Local perceptions in climate change debates: insights from case studies in the Alps and the Andes. *Clim. Change*, **133**(3), 511–523, doi:10.1007/s10584-015-1529-5.
- Juschten, M., et al., 2019: Out of the city heat—way to less or more sustainable futures? *Sustainability*, **11**(1), 214.
- Kabisch, N., et al., 2016: Nature-based solutions to climate change mitigation and adaptation in urban areas: perspectives on indicators, knowledge gaps, barriers, and opportunities for action. *Ecol. Soc.*, **21**(2), doi:10.5751/ES-08373-210239.
- Kaiser, N., et al., 2010: Depression and anxiety in the reindeer-herding Sami population of Sweden. *Int. J. Circumpolar Health*, **69**(4), 383–393, doi:10.3402/ijch.v69i4.17674.

- Kalikoski, D.C., et al., 2018: Understanding the impacts of climate change for fisheries and aquaculture: applying a poverty lens. In: *Impacts of Climate Change on Fisheries and Aquaculture: Synthesis of Current Knowledge, Adaptation and Mitigation Options* [Barange, M., T. Bahri, M.C.M. Beveridge, K.L. Cochrane, S. Funge-Smith, and F. Poulain (eds.)]. FAO Fisheries and Aquaculture Technical Paper No. 627. FAO, Rome. 628 pp.
- Kalkuhl, M. and L. Wenz, 2020: The impact of climate conditions on economic production. Evidence from a global panel of regions. J. Environ. Econ. Manag., 103, 102360, doi:10.1016/j.jeem.2020.102360.
- Kaloveloni, A., et al., 2015: Winners and losers of climate change for the genus Merodon (Diptera: Syrphidae) across the Balkan Peninsula. *Ecol. Model.*, **313**, 201–211, doi:10.1016/j.ecolmodel.2015.06.032.
- Kanters, J. and M. Wall, 2018: Experiences from the urban planning process of a solar neighbourhood in Malmö, Sweden. Urban. Plan. Transp. Res., 6(1), 54–80, doi:10.1080/21650020.2018.1478323.
- Karkanis, A., et al., 2018: Interference of weeds in vegetable crop cultivation, in the changing climate of Southern Europe with emphasis on drought and elevated temperatures: a review. *J. Agric. Sci.*, **156**(10), 1175–1185, doi:10.1017/S0021859619000108.
- Karlsson, B., 2014: Extended season for northern butterflies. Int. J. Biometeorol., 58, doi:10.1007/s00484-013-0649-8.
- Kattsov, V.M. and B.N. Porfiriev (eds.), 2020: Report on the Scientific and Methodological Framework for Adaptation Strategies to Climate Change in the Russian Federation (in the Field of Competence of Roshydromet). Amirit, Moscow-Saratov. 120 pp.
- Kaufman, J.D., K.R. Kassube and A.G. Ríus, 2017: Lowering rumen-degradable protein maintained energy-corrected milk yield and improved nitrogen-use efficiency in multiparous lactating dairy cows exposed to heat stress. J. Dairy Sci., 100(10), 8132–8145, doi:10.3168/jds.2017-13026.
- Kayaga, S. and I. Smout, 2014: Tariff structures and incentives for water demand management. *Proc. Inst. Civ. Eng. Water Manag.*, **167**(8), 448–456, doi:10.1680/wama.12.00120.
- Kebede, A.S., et al., 2021: Integrated assessment of the food-water-landecosystems nexus in Europe: implications for sustainability. *Sci. Total Environ.*, **768**, 144461–144461, doi:10.1016/j.scitotenv.2020.144461.
- Keeley, A.T.H., P. Beier and J.S. Jenness, 2021: Connectivity metrics for conservation planning and monitoring. *Biol. Conserv.*, 255, 109008, doi:10.1016/j.biocon.2021.109008.
- Kellens, W., T. Terpstra and P. De Maeyer, 2013: Perception and communication of flood risks: a systematic review of empirical research. *Risk Anal.*, 33(1), 24–49, doi:10.1111/j.1539-6924.2012.01844.x.
- Kelley, C.P., et al., 2015: Climate change in the Fertile Crescent and implications of the recent Syrian drought. *Proc. Natl. Acad. Sci. U.S.A.*, **112**(11), 3241– 3246, doi:10.1073/pnas.1421533112.
- Kellomäki, S., et al., 2018: Temporal and spatial change in diameter growth of boreal Scots pine, Norway spruce, and birch under recent-generation (CMIP5) global climate model projections for the 21st century. *Forests*, 9(3), 118, doi:10.3390/f9030118.
- Kendrovski, V., et al., 2017: Quantifying projected heat mortality impacts under 21st-century warming conditions for selected European countries. *Int. J. Environ. Res. Public Health*, **14**(7), 729, doi:10.3390/ijerph14070729.
- Kendrovski, V. and O. Schmoll, 2019: Priorities for protecting health from climate change in the WHO European Region: recent regional activities. *Bundesgesundheitsbl. Gesundheitsforsch. Gesundheitsschutz*, 62(5), 537– 545, doi:10.1007/s00103-019-02943-9.
- Keogan, K., et al., 2021: No evidence for fitness signatures consistent with increasing trophic mismatch over 30 years in a population of European shag Phalacrocorax aristotelis. *J. Anim. Ecol.*, **90**(2), 432–446, doi:10.1111/1365-2656.13376.
- Kerimov, A.M., Z. T. Akshayakov and H.A. Anakhaev, 2020: Mudflow risk in the Kabardino-Balkaria Republic (Central Caucasus) by the example of Chereck and Baksan river valleys. *Eurasian Union Sci.*, 9, 6.

- Kernecker, M., et al., 2019: Experience versus expectation: farmers' perceptions of smart farming technologies for cropping systems across Europe. *Precis. Aqric.*, doi:10.1007/s11119-019-09651-z.
- Kerr, J.T., et al., 2015: Climate change impacts on bumblebees converge across continents. *Science*, **349**(6244), 177–180, doi:10.1126/science.aaa7031.
- Kersting, D.K., N. Bensoussan and C. Linares, 2013: Long-term responses of the endemic reef-builder Cladocora caespitosa to Mediterranean warming. *Plos One*, 8(8), doi:10.1371/journal.pone.0070820.
- Kešetović, Ž., P. Marić and V. Ninković, 2017: Crisis communication of local authorities in emergency situations – communicating "May floods" in the Republic of Serbia. *Lex Localis*, **15**(1), 93–109, doi:10.4335/15.1.93-109(2017).
- Keskitalo, E., G. Vulturius and P. Scholten, 2014: Adaptation to climate change in the insurance sector: examples from the UK, Germany and the Netherlands. *Nat. Hazards*, **71**(1), 315–334, doi:10.1007/s11069-013-0912-7.
- Ketabchi, H., D. Mahmoodzadeh, B. Ataie-Ashtiani and C.T. Simmons, 2016: Sea-level rise impacts on seawater intrusion in coastal aquifers: review and integration. J. Hydrol., V(535), 235–255.
- Khabarov, N., et al., 2016: Forest fires and adaptation options in Europe. *Reg. Environ. Change*, **16**(1), 21–30, doi:10.1007/s10113-014-0621-0.
- Khan, Z., P. Linares and J. García-González, 2016: Adaptation to climate-induced regional water constraints in the Spanish energy sector: an integrated assessment. *Energy Policy*, 97, 123–135, doi:10.1016/j.enpol.2016.06.046.
- Kiesel, J., et al., 2020: Effective design of managed realignment schemes can reduce coastal flood risks. *Estuar. Coast. Shelf Sci.*, 242, 106844, doi:10.1016/j.ecss.2020.106844.
- Kim, G.-U., K.-H. Seo and D. Chen, 2019: Climate change over the Mediterranean and current destruction of marine ecosystem. *Sci. Rep.*, 9(1), 9, doi:10.1038/ s41598-019-55303-7.
- Kingsborough, A., E. Borgomeo and J.W. Hall, 2016: Adaptation pathways in practice: mapping options and trade-offs for London's water resources. *Sustain. Cities Soc.*, 27, 386–397, doi:10.1016/j.scs.2016.08.013.
- Kirwan, M., et al., 2016: Overestimation of marsh vulnerability to sea level rise. *Nat. Clim. Change*, **6**(3), 253–260, doi:10.1038/NCLIMATE2909.
- Kivinen, S., 2015: Many a little makes a mickle: cumulative land cover changes and traditional land use in the Kyrö reindeer herding district, northern Finland. *Appl. Geogr.*, 63, 204–211, doi:10.1016/j.apgeog.2015.06.013.
- Kivinen, S., et al., 2012: Forest fragmentation and landscape transformation in a reindeer husbandry area in Sweden. *Environ. Manag.*, **49**(2), 295–304, doi:10.1007/s00267-011-9788-z.
- Klein, G., et al., 2016: Shorter snow cover duration since 1970 in the Swiss Alps due to earlier snowmelt more than to later snow onset. *Clim. Change*, **139**(3), 637–649, doi:10.1007/s10584-016-1806-y.
- Klijn, F., H. Kreibich, H. de Moel and E. Penning-Rowsell, 2015: Adaptive flood risk management planning based on a comprehensive flood risk conceptualisation. *Mitig. Adapt. Strateg. Glob. Change*, **20**(6), 845–864, doi:10.1007/s11027-015-9638-z.
- Klimenko, V.V., E. V. Fedotova and A.G. Tereshin, 2018a: Vulnerability of the Russian power industry to the climate change. *Energy*, **142**, 1010–1022, doi:10.1016/j.energy.2017.10.069.
- Klimenko, V.V., A.V. Klimenko, A.G. Tereshin and E. V. Fedotova, 2018b: Impact of climate change on energy production, distribution, and consumption in Russia. *Therm. Eng.*, 65(5), 247–257, doi:10.1134/S0040601518050051.
- Kløcker Larsen, R., C. Österlin and L. Guia, 2018: Do voluntary corporate actions improve cumulative effects assessment? Mining companies' performance on Sami lands. *Extr. Ind. Soc.*, 5(3), 375–383, doi:10.1016/j.exis.2018.04.003.
- Kløcker Larsen, R. and K. Raitio, 2019: Implementing the state duty to consult in land and resource decisions: perspectives from Sami communities and Swedish state officials. *Arct. Rev. Law Polit.*, **10**(0), 4, doi:10.23865/arctic. v10.1323.
- Kløcker Larsen, R., K. Raitio, M. Stinnerbom and J. Wik-Karlsson, 2017: Samistate collaboration in the governance of cumulative effects assessment: a

critical action research approach. *Environ. Impact Assess. Rev.*, **64**, 67–76, doi:10.1016/j.eiar.2017.03.003.

- Klostermann, J., et al., 2018: Towards a framework to assess, compare and develop monitoring and evaluation of climate change adaptation in Europe. *Mitig. Adapt. Strateg. Glob. Change*, 23(2), 187–209, doi:10.1007/s11027-015-9678-4.
- Knittel, N., et al., 2020: A global analysis of heat-related labour productivity losses under climate change—implications for Germany's foreign trade. *Clim. Change*, **160**(2), 251–269, doi:10.1007/s10584-020-02661-1.
- Knox, J., A. Daccache, T. Hess and D. Haro, 2016: Meta-analysis of climate impacts and uncertainty on crop yields in Europe. *Environ. Res. Lett.*, **11**(11), 113004, doi:10.1088/1748-9326/11/11/113004.
- Kok, K., et al., 2019: New European socio-economic scenarios for climate change research: operationalising concepts to extend the shared socioeconomic pathways. *Reg. Environ. Change*, **19**(3), 643–654, doi:10.1007/ s10113-018-1400-0.
- Koks, E., 2018: Moving flood risk modelling forwards. *Nat. Clim. Change*, **8**(7), 561–562, doi:10.1038/s41558-018-0185-y.
- Koks, E., R. Pant, S. Thacker and J.W. Hall, 2019a: Understanding business disruption and economic losses due to electricity failures and flooding. *Int. J. Disaster Risk Sci.*, **10**(4), 421–438, doi:10.1007/s13753-019-00236-y.
- Koks, E.E., et al., 2019b: The macroeconomic impacts of future river flooding in Europe. *Environ. Res. Lett.*, 14(8), 84042, doi:10.1088/1748-9326/ab3306.
- Kondo, M.C., J.M. Fluehr, T. McKeon and C.C. Branas, 2018: Urban green space and its impact on human health. *Int. J. Environ. Res. Public Health*, **15**(3), 445.
- Konnova, L.A. and Y.V. Lvova, 2019: Permafrost degradation in security context livelihoods in the Arctic Zone of the Russian Federation. *Probl. Technosphere Risk Manag.*, 3(51), 27–33.
- Korpinen, S., et al., 2021: Combined effects of human pressures on Europe's marine ecosystems. *Ambio*, **50**(7), 1325–1336, doi:10.1007/s13280-020-01482-x. PMID - 33507497.
- Koubi, V., 2019: Climate change and conflict. Annu. Rev. Polit. Sci., 22(1), 343– 360, doi:10.1146/annurev-polisci-050317-070830.
- Kouloukoui, D., et al., 2021: Factors influencing the perception of exposure to climate risks: evidence from the world's largest carbon-intensive industries. J. Clean. Prod., 306, 127160, doi:10.1016/j.jclepro.2021.127160.
- Kourtis, I.M. and V.A. Tsihrintzis, 2021: Adaptation of urban drainage networks to climate change: a review. *Sci. Total Environ.*, **771**, 145431, doi:10.1016/j. scitotenv.2021.145431.
- Koutroulis, A.G., M.G. Grillakis, I.K. Tsanis and D. Jacob, 2018: Mapping the vulnerability of European summer tourism under 2°C global warming. *Clim. Change*, **151**(2), 157–171, doi:10.1007/s10584-018-2298-8.
- Koutroulis, A.G., et al., 2019: Global water availability under high-end climate change: a vulnerability based assessment. *Glob. Planet. Change*, **175**, 52– 63, doi:10.1016/j.gloplacha.2019.01.013.
- Kovats, R.S., R. Valentini, L.M. Bouwer, E. Georgopoulou, D. Jacob, E. Martin, M. Rounsevell, and J.-F. Soussana, 2014: Europe. In: *Climate Change 2014: Impacts, Adaptation, and Vulnerability. Part B: Regional Aspects. Contribution of Working Group II to the Fifth Assessment Report of the Intergovernmental Panel of Climate Change*. [Barros, V. R., C. B. Field, D. J. Dokken, M. D. Mastrandrea, K. J. Mach, T. E. Bilir, M. Chatterjee, K. L. Ebi, Y. O. Estrada, R. C. Genova, B. Girma, E. S. Kissel, A. N. Levy, S. MacCracken, P. R. Mastrandrea and L. L. White (eds.)]. Cambridge University Press, Cambridge, UK and New York, NY, USA, pp. 1267–1326.
- Krause, A., T. Knoke and A. Rammig, 2020: A regional assessment of land-based carbon mitigation potentials: bioenergy, BECCS, reforestation, and forest management. *Glob. Change Biol. Bioenergy*, **12**(5), 346–360, doi:10.1111/ gcbb.12675.
- Kreibich, H., 2011: Do perceptions of climate change influence precautionary measures? Int. J. Clim. Change Strateg. Manag., 3(2), 189–199, doi:10.1108/17568691111129011.

- Kreibich, H., P. Bubeck, M. Van Vliet and H. De Moel, 2015: A review of damagereducing measures to manage fluvial flood risks in a changing climate. *Mitig. Adapt. Strateg. Glob. Change*, **20**(6), 967–989, doi:10.1007/s11027-014-9629-5.
- Kreienkamp, F., et al., 2021: *Rapid Attribution of Heavy Rainfall Events Leading to the Severe Flooding in Western Europe During July 2021*. [worldweatherattribution (ed.)]. https://www.worldweatherattribution. org/wp-content/uploads/Scientific-report-Western-Europe-floods-2021attribution.pdf. Accessed 2021. (51 pp).
- Kreiss, C.M., et al., 2020: Future Socio-political scenarios for aquatic resources in Europe: an operationalized framework for aquaculture projections. *Front. Mar. Sci.*, 7(September), doi:10.3389/fmars.2020.568159.
- Krikken, F., et al., 2021: Attribution of the role of climate change in the forest fires in Sweden 2018. *Nat. Hazards Earth Syst. Sci.*, **21**(7), 2169–2179, doi:10.5194/nhess-21-2169-2021.
- Kroeker, K.J., R.L. Kordas, R.N. Crim and G.G. Singh, 2010: Meta-analysis reveals negative yet variable effects of ocean acidification on marine organisms. *Ecol. Lett.*, **13**(11), 1419–1434, doi:10.1111/j.1461-0248.2010.01518.x. PMID - 20958904.
- Kulmer, V., M. Jury, S. Wong and D. Kortschak, 2020: Global resource consumption effects of borderless climate change: EU's indirect vulnerability. *Environ. Sustain. Indic.*, 8, 100071, doi:10.1016/j.indic.2020.100071.
- Kumar, P., et al., 2019: The nexus between air pollution, green infrastructure and human health. *Environ. Int.*, **133**, 105181, doi:10.1016/j.envint.2019.105181.
- Kwadijk, J.C.J., et al., 2010: Using adaptation tipping points to prepare for climate change and sea level rise: a case study in the Netherlands. *Wiley Interdiscip. Rev. Clim. Change*, **1**(5), 729–740, doi:10.1002/wcc.64.
- Kwiatkowski, L., O. Aumont and L. Bopp, 2019: Consistent trophic amplification of marine biomass declines under climate change. *Glob. Change Biol.*, 25(1), 218–229, doi:10.1111/gcb.14468.
- Lake, I., et al., 2019: Exploring Campylobacter seasonality across Europe using The European Surveillance System (TESSy), 2008 to 2016. *Euro Surveill.*, **24**(13), 35–46, doi:10.2807/1560-7917.ES.2019.24.13.180028.
- Lake, I., et al., 2017: Climate change and future pollen allergy in Europe. *Environ. Health Perspect.*, **125**(3), 385–391, doi:10.1289/EHP173.
- Lambertz, C., C. Sanker and M. Gauly, 2014: Climatic effects on milk production traits and somatic cell score in lactating Holstein-Friesian cows in different housing systems. J. Dairy Sci., 97(1), 319–329, doi:10.3168/jds.2013-7217.
- Lamond, J. and E. Penning-Rowsell, 2014: The robustness of flood insurance regimes given changing risk resulting from climate change. *Clim. Risk Manag.*, **2**, 1–10, doi:10.1016/j.crm.2014.03.001.
- Lamperti, F., V. Bosetti, A. Roventini and M. Tavoni, 2019: The public costs of climate-induced financial instability. *Nat. Clim. Change*, 9(11), 829–833, doi:10.1038/s41558-019-0607-5.
- Lamperti, F., et al., 2018: Faraway, so close: coupled climate and economic dynamics in an agent-based integrated assessment model. *Ecol. Econ.*, **150**, 315–339, doi:10.1016/j.ecolecon.2018.03.023.
- Langer, G., et al., 2014: Limpets counteract ocean acidification induced shell corrosion by thickening of aragonitic shell layers. *Biogeosciences*, **11**(24), 7363–7368, doi:10.5194/bg-11-7363-2014.
- Latchininsky, A.V., 2017: Climate changes and locusts: what to expect? *Sci. Notes Russ. State Hydrometeorol. Univ.*, **46**, 134–143.
- Laufkoetter, C., et al., 2015: Drivers and uncertainties of future global marine primary production in marine ecosystem models. *Biogeosciences*, **12**(23), 6955–6984, doi:10.5194/bg-12-6955-2015.
- Lavrnic, S., M. Zapater-Pereyra and M. Mancini, 2017: Water scarcity and wastewater reuse standards in southern Europe: focus on agriculture. *Water Air Soil Pollut.*, **228**(7), doi:10.1007/s11270-017-3425-2.
- Lawrence, R. and R. Kløcker Larsen, 2019: Fighting to Be Herd: Impacts of the Proposed Boliden Copper Mine in Laver, Älvsbyn, Sweden for the Semisjaur Njarg Sami Reindeer Herding Community. Stockholm Environment Institute, Stockholm, https://www.sei.org/wp-content/uploads/2019/04/sei-reportfighting-to-be-herd-300419.pdf. Accessed 2021 (96 pp).

- Le Cozannet, G., et al., 2019: Quantifying uncertainties of sandy shoreline change projections as sea level rises. *Sci. Rep.*, **9**(1), 42, doi:10.1038/s41598-018-37017-4.
- Le Cozannet, G., et al., 2017: Sea level change and coastal climate services: the way forward. J. Mar. Sci. Eng., 5(4), doi:10.3390/jmse5040049.
- Lecocq, F., H. Winkler, J.P. Daka, J.P., S. Fu, J.S. Gerber, S. Kartha, V. Krey, H. Lofgren, T. Masui, R. Mathur, J.P. Pereira, B.K. Sovacool, M.V. Vilarino and N. Zhou, N., 2022: Mitigation and development pathways in the near- to midterm. In: WGIII AR6.
- Lee, H., et al., 2019: Implementing land-based mitigation to achieve the Paris Agreement in Europe requires food system transformation. *Environ. Res. Lett.*, **14**(10), 104009, doi:10.1088/1748-9326/ab3744.
- Lehikoinen, A., et al., 2019: Declining population trends of European mountain birds. *Glob. Change Biol.*, **25**(2), 577–588, doi:10.1111/gcb.14522.
- Leissner, J., et al., 2015: Climate for Culture: assessing the impact of climate change on the future indoor climate in historic buildings using simulations. *Herit. Sci.*, **3**(1), 38, doi:10.1186/s40494-015-0067-9.
- Lelieveld, J., et al., 2019: Cardiovascular disease burden from ambient air pollution in Europe reassessed using novel hazard ratio functions. *Eur. Heart J.*, **40**(20), 1590–1596, doi:10.1093/eurheartj/ehz135.
- Leskinen, P., M. Lindner, P.J. Verkerk, G.J. Nabuurs, J. Van Brusselen, E. Kulikova, M. Hassegawa and B. Lerink (eds.), 2020: *Russian Forests and Climate Change*. What Science Can Tell Us 11, European Forest Institute, Joensuu.
- Lesnikowski, A., R. Biesbroek, J.D. Ford and L. Berrang-Ford, 2021: Policy implementation styles and local governments: the case of climate change adaptation. *Env. Polit.*, **30**(5), 753–790, doi:10.1080/09644016.2020.1814 045.
- Lesnikowski, A., et al., 2016: National-level progress on adaptation. *Nat. Clim. Change*, **6**, 261–264.
- Lesnikowski, A., J.D. Ford, R. Biesbroek and L. Berrang-Ford, 2019: A policy mixes approach to conceptualizing and measuring climate change adaptation policy. *Clim. Change*, doi:10.1007/s10584-019-02533-3.
- Leventon, J., et al., 2017: Collaboration or fragmentation? Biodiversity management through the common agricultural policy. *Land Use Policy*, 64, 1–12, doi:10.1016/j.landusepol.2017.02.009.
- Lewis, K.M., G.L. van Dijken and K.R. Arrigo, 2020: Changes in phytoplankton concentration now drive increased Arctic Ocean primary production. *Science*, **369**(6500), 198–202, doi:10.1126/science.aay8380.
- Lhotka, O. and J. Kysely, 2015: Characterizing joint effects of spatial extent, temperature magnitude and duration of heat waves and cold spells over Central Europe. Int. J. Climatol., 35(7), 1232–1244, doi:10.1002/joc.4050.
- Liang, E., et al., 2016: Global warming-related tree growth decline and mortality on the north-eastern Tibetan plateau. *Clim. Change*, **134**(1-2), 163–176, doi:10.1007/s10584-015-1531-y.
- Linares, C., G. Martinez, V. Kendrovski and J. Diaz, 2020: A new integrative perspective on early warning systems for health in the context of climate change. *Environ. Res.*, **187**, doi:10.1016/j.envres.2020.109623.
- Lincke, D. and J. Hinkel, 2018: Economically robust protection against 21st century sea-level rise. *Glob. Environ. Change*, **51**, 67–73, doi:10.1016/j. gloenvcha.2018.05.003.
- Lincke, D. and J. Hinkel, 2021: Coastal migration due to 21st century sea-level rise. *Earth's Future*, **9**(5), 1–14, doi:10.1029/2020ef001965.
- Lincke, D., et al., 2020: The effectiveness of setback zones for adapting to sealevel rise in Croatia. *Reg. Environ. Change*, **20**(2), doi:10.1007/s10113-020-01628-3.
- Lindeboom, H.J., et al., 2011: Short-term ecological effects of an offshore wind farm in the Dutch coastal zone; a compilation. *Environ. Res. Lett.*, **6**(3), 35101–35114, doi:10.1088/1748-9326/6/3/035101.
- Lindegren, M., et al., 2018: Productivity and recovery of forage fish under climate change and fishing: North Sea sandeel as a case study. *Fish. Oceanogr.*, **27**(3), 212–221, doi:10.1111/fog.12246.
- Lindgren, E., et al., 2012: Monitoring EU emerging infectious disease risk due to climate change. *Science*, **336**(6080), 418–419, doi:10.1126/science.1215735.

Linnerooth-Bayer, J. and R. Mechler, 2015: Insurance for assisting adaptation to climate change in developing countries: a proposed strategy. In: *Climate Change and Insurance*. [E.N. Gurenko (ed.)]. Routledge, London, pp. 29–44.

- Lionello, P., 2012: The climate of the Venetian and North Adriatic region: variability, trends and future change. *Phys. Chem. Earth*, **40**, 1–8.
- Lionello, P., et al., 2021a: Extremes floods of Venice: characteristics, dynamics, past and future evolution. *Nat. Hazards Earth Syst. Sci.*, **21**, 2705–2731, doi:10.5194/nhess-21-2705-2021.

Lionello, P., R.J. Nicholls, G. Umgiesser and D. Zanchettin, 2021b: Venice flooding and sea level: past evolution, present issues and future projections. *Nat. Hazards Earth Syst. Sci.*, 21, 2633–2641, doi:10.5194/nhess-21-2633-2021.

- Litskas, V.D., et al., 2019: Impacts of climate change on tomato, a notorious pest and its natural enemy: small scale agriculture at higher risk. *Environ. Res. Lett.*, 14(8), 84041, doi:10.1088/1748-9326/ab3313.
- Liu-Helmersson, J., et al., 2016: Climate change and Aedes vectors: 21st century projections for dengue transmission in Europe. *EBioMedicine*, 7, 267–277, doi:10.1016/j.ebiom.2016.03.046.
- Llasat, M.C., et al., 2016: Trends in flash flood events versus convective precipitation in the Mediterranean region: the case of Catalonia. *J. Hydrol. Reg. Stud.*, **541**, 24–37, doi:10.1016/j.jhydrol.2016.05.040.
- Loboda, T., et al., 2017: Land Management and the Impact of the 2010 Extreme Drought Event on the Agricultural and Ecological Systems of European Russia. Springer International Publishing, Cham, ISBN 978-3319426365.
- Löf, A., 2013: Examining limits and barriers to climate change adaptation in an Indigenous reindeer herding community. *Clim. Dev.*, 5(4), 328–339, doi:10.1 080/17565529.2013.831338.
- Loopstra, R., 2020: An overview of food insecurity in Europe and what works and what doesn't work to tackle food insecurity. *Eur. J. Public. Health*, **30**, Supplement\_5, ckaa165.521, doi:10.1093/eurpub/ckaa165.521.
- Lopez-Doriga, U., J. Jimenez, H. Valdemoro and R. Nicholls, 2019: Impact of sealevel rise on the tourist-carrying capacity of Catalan beaches. *Ocean Coast. Manag.*, **170**, 40–50, doi:10.1016/j.ocecoaman.2018.12.028.
- López-Dóriga, U., J.A. Jiménez, A. Bisaro and J. Hinkel, 2020: Financing and implementation of adaptation measures to climate change along the Spanish coast. *Sci. Total Environ.*, **712**, 135685, doi:10.1016/j.scitotenv.2019.135685.
- Lorencova, E., et al., 2018: Participatory climate change impact assessment in three Czech cities: the case of heatwaves. *Sustainability*, **10**(6), doi:10.3390/ su10061906.
- Lorentzen, T., 2020: Climate change and winter road maintenance. *Clim. Change*, **161**(1), 225–242, doi:10.1007/s10584-020-02662-0.
- Lotze, H.K., et al., 2019: Global ensemble projections reveal trophic amplification of ocean biomass declines with climate change. *Proc. Natl. Acad. Sci. USA*, 116(26), 12907–12912, doi:10.1073/pnas.1900194116.
- Lourenco, T.C., et al., 2019: Are European decision-makers preparing for highend climate change? *Reg. Environ. Change*, **19**(3), 629–642, doi:10.1007/ s10113-018-1362-2.
- Lucas-Borja, M. E., et al., 2021: Changes in ecosystem properties after post-fire management strategies in wildfire-affected Mediterranean forests. J. Appl. Ecol., 58(4), 836–846, doi:10.1111/1365-2664.13819.
- Luijendijk, A., et al., 2018: The state of the world's beaches. *Sci. Rep.*, **8**(1), 6641, doi:10.1038/s41598-018-24630-6.
- Luís, S., et al., 2017: Beliefs on the local effects of climate change: causal attribution of flooding and shoreline retreat. *J. Integr. Coast. Zone Manag.*, 17(1), 19–35.
- Luís, S., et al., 2018: Psychosocial drivers for change: understanding and promoting stakeholder engagement in local adaptation to climate change in three European Mediterranean case studies. *J. Environ. Manag.*, 223, 165–174, doi:10.1016/j.jenvman.2018.06.020.
- Macalister, F., 2015: Preparing for the future: mitigating disasters and building resilience in the cultural heritage sector. J. Inst. Conserv., **38**(2), 115–129, do i:10.1080/19455224.2015.1068201.

- Macgregor, C.J., et al., 2019: Climate-induced phenology shifts linked to range expansions in species with multiple reproductive cycles per year. *Nat. Commun.*, **10**(1), 4455, doi:10.1038/s41467-019-12479-w.
- Mach, K.J., et al., 2019: Climate as a risk factor for armed conflict. *Nature*, **571**(7764), 193, doi:10.1038/s41586-019-1300-6.
- Mach, K.J. and A.R. Siders, 2021: Reframing strategic, managed retreat for transformative climate adaptation. *Science*, **372**(6548), 1294–1299, doi:10.1126/science.abh1894.
- Machado, I., et al., 2019: Assessment level and time scales of biodiversity indicators in the scope of the Marine Strategy Framework Directive A case study for the NE Atlantic. *Ecol. Indic.*, **105**, 242–253, doi:10.1016/j. ecolind.2019.05.067.
- Macias, D.M., E. Garcia-Gorriz and A. Stips, 2015: Productivity changes in the Mediterranean Sea for the twenty-first century in response to changes in the regional atmospheric forcing. *Front. Mar. Sci.*, 2, 1–13, doi:10.3389/ fmars.2015.00079.
- Macintyre, H.L., et al., 2018: Assessing urban population vulnerability and environmental risks across an urban area during heatwaves – implications for health protection. *Sci. Total Environ.*, **610–611**, 678–690, doi:10.1016/j. scitotenv.2017.08.062.
- Madine, C., K. Mustonen and T. Mustonen, 2018: Wave Knowledge, Traditional Wisdom. Snowchange Cooperative, http://www.snowchange.org/pages/wpcontent/uploads/2018/11/Cherish\_29112018.pdf. Accessed 2021.
- Madsen, H., et al., 2014: Review of trend analysis and climate change projections of extreme precipitation and floods in Europe. J. Hydrol., 519, 3634–3650, doi:10.1016/j.jhydrol.2014.11.003.
- Malinin, V.N., S.M. Gordeeva, I.V. Mitina and A.A. Pavlovsky, 2018: The negative consequences of storm surges and the "age-old" level rise in the Neva Bay. Вода И Экология: Проблемы И Решения, **1**(73), 48–58, doi:10.23968/2305–3488.2018.23.1.48–58.
- Mallory, C.D. and M.S. Boyce, 2018: Observed and predicted effects of climate change on Arctic caribou and reindeer. *Environ. Rev.*, **26**(1), 13–25, doi:10.1139/er-2017-0032.
- Malmo Stad, 2018: Comprehensive Plan for Malmo. Malmö City Council, Malmö.
- Mamet, S.D., C.D. Brown, A.J. Trant and C.P. Laroque, 2019: Shifting global Larix distributions: northern expansion and southern retraction as species respond to changing climate. *J. Biogeogr.*, 46(1), 30–44, doi:10.1111/jbi.13465.
- Mandel, A., et al., 2021: Risks on global financial stability induced by climate change. *Clim. Change*, **166**, 4, doi:10.1007/s10584-021-03092-2.
- Mangi, S.C., et al., 2018: The economic impacts of ocean acidification on shellfish fisheries and aquaculture in the UK. *Environ. Sci. Policy*, **86**, 95–105, doi:10.1016/j.envsci.2018.05.008.
- Manouseli, D., B. Anderson and M. Nagarajan, 2018: Domestic water demand during droughts in temperate climates: synthesising evidence for an integrated framework. *Water Resour. Manag.*, **32**(2), 433–447, doi:10.1007/ s11269-017-1818-z.
- Maragno, D., et al., 2018: Fine-scale analysis of urban flooding reduction from green infrastructure: an ecosystem services approach for the management of water flows. *Ecol. Model.*, 386, 1–10, doi:10.1016/j.ecolmodel.2018.08.002.
- Marani, M., et al., 2007: Biologically-controlled multiple equilibria of tidal landforms and the fate of the Venice lagoon. *Geophys. Res. Lett.*, **34**(11), L11402, doi:10.1029/2007GL030178.
- Marbà, N. and C.M. Duarte, 2010: Mediterranean warming triggers seagrass (Posidonia oceanica) shoot mortality. *Glob. Change Biol.*, **16**(8), 2366–2375, doi:10.1111/j.1365-2486.2009.02130.x.
- Marchal, et al., 2019: The (re)insurance industry's roles in the integration of nature-based solutions for prevention in disaster risk reduction—insights from a European survey. *Sustainability*, **11**(22), 6212, doi:10.3390/ su11226212.
- Marchau, V.W., P. Warren Bloemen and S. Popper (eds.), 2019: *Decision Making under Deep Uncertainty*. Springer Nature, Cham.

- Marchenko, P.E., M.M. Gyaurgieva, P. Dzhappuev and A.M. Khutuev, 2017: Susceptibility to mudflow processes of the upper Urukh River (Republic of North Ossetia-Alania). *News Kabard. Balkar. Sci. Cent. Russ. Acad. Sci.*, 5, 10.
- Mares, D.M. and K.W. Moffett, 2016: Climate change and interpersonal violence: a "global" estimate and regional inequities. *Clim. Change*, **135**(2), 297–310, doi:10.1007/s10584-015-1566-0.
- Marine Conservation Institute, 2021: *The Marine Protection Atlas*. https://mpatlas.org/. Accessed 2021.
- Marini, G., et al., 2020: A quantitative comparison of West Nile virus incidence from 2013 to 2018 in Emilia-Romagna, Italy. *PLoS Negl. Trop. Dis.*, 14(1), e7953, doi:10.1371/journal.pntd.0007953.
- Markovic, D., et al., 2017: Vulnerability of European freshwater catchments to climate change. *Glob. Change Biol.*, 23(9), 3567–3580.
- Marqués, L., et al., 2018: Last-century forest productivity in a managed dryedge Scots pine population: the two sides of climate warming. *Ecol. Appl.*, 28(1), 95–105, doi:10.1002/eap.1631.
- Martinez-Solanas, E., et al., 2018: Evaluation of the impact of ambient temperatures on occupational injuries in Spain. *Environ. Health Perspect.*, 126(6), doi:10.1289/EHP2590.
- Martinez, G.S., et al., 2018: Cold-related mortality vs heat-related mortality in a changing climate: a case study in Vilnius (Lithuania). *Environ. Res.*, **166**, 384–393, doi:10.1016/j.envres.2018.06.001.
- Martinez, G.S., et al., 2019: Heat-health action plans in Europe: challenges ahead and how to tackle them. *Environ. Res.*, **176**, 108548, doi:10.1016/j. envres.2019.108548.
- Marzeion, B. and A. Levermann, 2014: Loss of cultural world heritage and currently inhabited places to sea-level rise. *Environ. Res. Lett.*, 9(3), doi:10.1088/1748-9326/9/3/034001.
- Massey, E., R. Biesbroek, D. Huitema and A. Jordan, 2014: Climate policy innovation: the adoption and diffusion of adaptation policies across Europe. *Glob. Environ. Change Hum. Policy Dimens.*, **29**, 434–443, doi:10.1016/j. gloenvcha.2014.09.002.
- Matiu, M., et al., 2021: Observed snow depth trends in the European Alps: 1971 to 2019. *Cryosphere*, **15**(3), 1343–1382, doi:10.5194/tc-15-1343-2021.
- Matskovsky, V., et al., 2020: Estimated influence of extreme climate events in the 21st century on the radial growth of pine trees in Povolzhie region (European Russia). *IOP Conf. Ser. Earth Environ. Sci.*, **611**, 12047, doi:10.1088/1755-1315/611/1/012047.
- Matulla, C., et al., 2018: Climate Change driven evolution of hazards to Europe's transport infrastructure throughout the twenty-first century. *Theor. Appl. Climatol.*, **133**(1), 227–242, doi:10.1007/s00704-017-2127-4.
- Mauser, H., 2021: Key questions on forests in the EU. Knowledge to Action, 4.European Forest Institute, https://efi.int/publications-bank/k2a. Accessed 2021.
- Maynou, F., A. Sabatés and V. Raya, 2020: Changes in the spawning habitat of two small pelagic fish in the Northwestern Mediterranean. *Fish. Oceanogr.*, 29(2), 201–213, doi:10.1111/fog.12464.
- Mayr, B., T. Thaler and J. Hübl, 2020: Successful small-scale household relocation after a millennial flood event in Simbach, Germany 2016. *Water*, **12**(1), doi:10.3390/w12010156.
- Mazaris, A.D., et al., 2019: Threats to marine biodiversity in European protected areas. *Sci. Total Environ.*, **677**, 418–426, doi:10.1016/j.scitotenv.2019.04.333. PMID - 31059884.
- McCarty, J.L., et al., 2021: Reviews & syntheses: Arctic fire regimes and emissions in the 21st century. *Biogeosci. Discuss.*, 2021, 1–59, doi:10.5194/ bg-2021-83.
- McEvoy, S., M. Haasnoot and R. Biesbroek, 2021: How are European countries planning for sea level rise? *Ocean Coast. Manag.*, 203, 105512, doi:10.1016/j.ocecoaman.2020.105512.
- McGill, B.J., M. Dornelas, N.J. Gotelli and A.E. Magurran, 2015: Fifteen forms of biodiversity trend in the Anthropocene. *Trends Ecol. Evol.*, **30**(2), 104–113, doi:10.1016/j.tree.2014.11.006.

- McKnight, B. and M.K. Linnenluecke, 2019: Patterns of firm responses to different types of natural disasters. *Bus. Soc.*, 58(4), 813–840, doi:10.1177/0007650317698946.
- Medd, W., et al., 2015: The flood recovery gap: a real-time study of local recovery following the floods of June 2007 in Hull, North East England: the flood recovery gap. J. Flood Risk Manag., 8(4), 315–328, doi:10.1111/jfr3.12098.
- Mees, H. and P. Driessen, 2019: A framework for assessing the accountability of local governance arrangements for adaptation to climate change. J. Environ. Plan. Manag., 62(4), 671–691, doi:10.1080/09640568.2018.1428184.
- Mees, H.L.P., P.P.J. Driessen and H.A.C. Runhaar, 2014: Legitimate adaptive flood risk governance beyond the dikes: the cases of Hamburg, Helsinki and Rotterdam. *Reg. Environ. Change*, 14(2), 671–682, doi:10.1007/s10113-013-0527-2.
- Mehryar, S. and S. Surminski, 2021: National laws for enhancing flood resilience in the context of climate change: potential and shortcomings. *Clim. Policy*, 21(2), 133–151, doi:10.1080/14693062.2020.1808439.
- Meinel, U. and R. Schule, 2018: The difficulty of climate change adaptation in manufacturing firms: developing an action-theoretical perspective on the causality of adaptive inaction. *Sustainability*, **10**(2), doi:10.3390/ su10020569.
- Mekonnen, Z.A., et al., 2021: Arctic tundra shrubification: a review of mechanisms and impacts on ecosystem carbon balance. *Environ. Res. Lett.*, 16(5), 53001.
- Mendoza-Tinoco, D., et al., 2020: Flood footprint assessment: a multiregional case of 2009 central European floods. *Risk Anal.*, **40**(8), 1612–1631, doi:10.1111/risa.13497.
- Mentaschi, L., et al., 2020: Independence of future changes of river runoff in Europe from the pathway to global warming. *Climate*, **8**(2), 22, doi:10.3390/ cli8020022.
- Mentaschi, L., et al., 2018: Global long-term observations of coastal erosion and accretion. Sci. Rep., 8(1), 12876, doi:10.1038/s41598-018-30904-w.
- Menzel, A., et al., 2020: Climate change fingerprints in recent European plant phenology. *Glob. Change Biol.*, 26(4), 2599–2612, doi:10.1111/gcb.15000.
- Meredith, M., M. Sommerkorn, S. Cassotta, C. Derksen, A. Ekaykin, A. Hollowed, G. Kofinas, A. Mackintosh, J. Melbourne-Thomas, M.M.C. Muelbert, G. Ottersen, H. Pritchard, and E.A.G. Schuur, 2019: Polar Regions. In: *IPCC Special Report on the Ocean and Cryosphere in a Changing Climate*. [Pörtner, H.-O., D. C. Roberts, V. Masson-Delmotte, P. Zhai, M. Tignor, E. Poloczanska, K. Mintenbeck, A. Alegría, M. Nicolai, A. Okem, J. Petzold, B. Rama and N. M. Weyer (eds.)]. Cambridge University Press, Cambridge, pp. 203–320.
- Merkens, J.-L., L. Reimann, J. Hinkel and A.T. Vafeidis, 2016: Gridded population projections for the coastal zone under the Shared Socioeconomic Pathways. *Glob. Planet. Change*, **145**, 57–66, doi:10.1016/j.gloplacha.2016.08.009.
- Merz, B., et al., 2021: Causes, impacts and patterns of disastrous river floods. Nat. Rev. Earth Environ., 2(9), 592–609, doi:10.1038/s43017-021-00195-3.
- Messier, C., et al., 2019: The functional complex network approach to foster forest resilience to global changes. *For. Ecosyst.*, 6(1), 21, doi:10.1186/ s40663-019-0166-2.
- Messina, J.P., et al., 2019: The current and future global distribution and population at risk of dengue. *Nat. Microbiol.*, 4(9), 1508–1515, doi:10.1038/ s41564-019-0476-8.
- Metzger, J., et al., 2021: The flexibility gamble: challenges for mainstreaming flexible approaches to climate change adaptation. *J. Environ. Policy Plan.*, **23**(4), 543–558, doi:10.1080/1523908X.2021.1893160.
- Meyerhoff, J., K. Rehdanz and A. Wunsch, 2021: Preferences for coastal adaptation to climate change: evidence from a choice experiment. J. Environ. Econ. Policy, 1–17, doi:10.1080/21606544.2021.1894990.
- Míguez, B.M., et al., 2019: The European marine observation and data network (EMODnet): visions and roles of the gateway to marine data in Europe. *Front. Mar. Sci.*, **6**, 313, doi:10.3389/fmars.2019.00313.
- Miller, D.D., et al., 2018: Adaptation strategies to climate change in marine systems. *Glob. Change Biol.*, **24**(1), e1–e14, doi:10.1111/gcb.13829.

- Miller, J.L. and G. Pescaroli, 2018: Psychosocial capacity building in response to cascading disasters: a culturally informed approach. *Int. J. Disaster Risk Reduct.*, **30**, 164–171, doi:10.1016/j.ijdtr.2018.04.018.
- Mirra, I.M., T.M. Oliveira, A.M.G. Barros and P.M. Fernandes, 2017: Fuel dynamics following fire hazard reduction treatments in blue gum (Eucalyptus globulus) plantations in Portugal. *For. Ecol. Manag.*, **398**, 185–195, doi:10.1016/j. foreco.2017.05.016.
- Miskic, M., G. Coric and D. Vukosavljevic, 2017: Building financial and insurance resilience in the context of climate change. *Ekon. Poljopr.*, 64(3), 1019–1033, doi:10.5937/ekoPolj1703019M.
- Missirian, A. and W. Schlenker, 2017: Asylum applications respond to temperature fluctuations. *Science*, **358**(6370), 1610–1613, doi:10.1126/ science.aao0432.
- Mitchell, D., et al., 2018: Extreme heat-related mortality avoided under Paris Agreement goals. *Nat. Clim. Change*, 8(7), 551–553, doi:10.1038/s41558-018-0210-1.
- Mitter, H., et al., 2019: Exploring farmers' climate change perceptions and adaptation intentions: empirical evidence from Austria. *Environ. Manag.*, 63(6), 804–821, doi:10.1007/s00267-019-01158-7.
- Mochizuki, J., T. Schinko and S. Hochrainer-Stigler, 2018: Mainstreaming of climate extreme risk into fiscal and budgetary planning: application of stochastic debt and disaster fund analysis in Austria. *Reg. Environ. Change*, 18(7), 2161–2172, doi:10.1007/s10113-018-1300-3.
- Mokrech, M., et al., 2015: An integrated approach for assessing flood impacts due to future climate and socio-economic conditions and the scope of adaptation in Europe. *Clim. Change*, **128**(3), 245–260, doi:10.1007/s10584-014-1298-6.
- Molinaroli, E., S. Guerzoni and D. Suman, 2019: Do the adaptations of Venice and Miami to sea level rise offer lessons for other vulnerable coastal cities? *Environ. Manag.*, 64(4), 391–415, doi:10.1007/s00267-019-01198-z.
- Monasterolo, I., 2020: Climate change and the financial system. *Annu. Rev. Resour. Econ.*, **12**(1), 299–320, doi:10.1146/annurev-resource-110119-031134.
- Monge-Barrio, A. and A. Sánchez-Ostiz Gutiérrez, 2018: Passive Energy Strategies for Mediterranean Residential Buildings. Green Energy and Technology. Springer International Publishing, Cham, ISBN 97833196988239783319698830.
- Montero, J., et al., 2012: Influence of local factors in the relationship between mortality and heat waves: Castile-La Mancha (1975–2003). Sci. Total Environ., 414, 73–80.
- Moore, F.C. and D.B. Lobell, 2015: The fingerprint of climate trends on European crop yields. *Proc. Natl. Acad. Sci.*, **112**(9), 2670–2675, doi:10.1073/ pnas.1409606112.
- Morabito, M., et al., 2017: Increasing heatwave hazards in the southeastern European Union capitals. *Atmosphere*, **8**(7), doi:10.3390/atmos8070115.
- Morán-Ordóñez, A., et al., 2020: Future impact of climate extremes in the Mediterranean: soil erosion projections when fire and extreme rainfall meet. Land Degrad. Dev., 31(18), 3040–3054, doi:10.1002/ldr.3694.
- Morato, T., et al., 2020: Climate-induced changes in the suitable habitat of cold-water corals and commercially important deep-sea fishes in the North Atlantic. *Glob. Change Biol.*, **26**(4), 2181–2202, doi:10.1111/gcb.14996. PMID - 32077217.
- Morecroft, M.D., et al., 2019: Measuring the success of climate change adaptation and mitigation in terrestrial ecosystems. *Science*, **366**(6471), eaaw9256, doi:10.1126/science.aaw9256.
- Moreira, F., et al., 2020: Wildfire management in Mediterranean-type regions: paradigm change needed. *Environ. Res. Lett.*, **15**(1), 11001, doi:10.1088/1748-9326/ab541e.
- Moreno-Gené, J., L. Sánchez-Pulido, E. Cristobal-Fransi and N. Daries, 2018: The economic sustainability of snow tourism: the case of ski resorts in Austria, France, and Italy. *Sustainability*, **10**(9), 3012.
- Moreno, A., M. Neumann and H. Hasenauer, 2018: Climate limits on European forest structure across space and time. *Glob. Planet. Change*, **169**, 168–178, doi:10.1016/j.gloplacha.2018.07.018.

- Moretti, A., M. Pascale and A. F. Logrieco, 2019: Mycotoxin risks under a climate change scenario in Europe. *Trends Food Sci. Technol.*, 84, 38–40, doi:10.1016/j.tifs.2018.03.008.
- Morgan, E.R., et al., 2013: Global change and helminth infections in grazing ruminants in Europe: impacts, trends and sustainable solutions. *Agriculture*, 3(3), 484–502, doi:10.3390/agriculture3030484.
- Morin, C.W., et al., 2018: Unexplored opportunities: use of climate- and weather-driven early warning systems to reduce the burden of infectious diseases. *Curr. Envir. Health Rep.*, 5(4), 430–438, doi:10.1007/s40572-018-0221-0.
- Morin, S., et al., 2021: Pan-European meteorological and snow indicators of climate change impact on ski tourism. *Clim. Serv.*, doi:10.1016/j. cliser.2021.100215.
- Morote, Á.-F., J. Olcina and M. Hernández, 2019: The use of non-conventional water resources as a means of adaptation to drought and climate change in semi-arid regions: south-eastern Spain. *Water*, **11**(1), doi:10.3390/ w11010093.
- Moser, S.C., 2014: Communicating adaptation to climate change: the art and science of public engagement when climate change comes home. *Wiley Interdiscip. Rev. Clim. Change*, 5(3), 337–358, doi:10.1002/wcc.276.
- Moullec, F., et al., 2019: An end-to-end model reveals losers and winners in a warming Mediterranean Sea. Front. Mar. Sci., 6, 1–19, doi:10.3389/ fmars.2019.00345.
- Moutahir, H., et al., 2017: Likely effects of climate change on groundwater availability in a Mediterranean region of Southeastern Spain. *Hydrol. Process.*, **31**(1), 161–176, doi:10.1002/hyp.10988.
- Müller, B., et al., 2020: Modelling food security: bridging the gap between the micro and the macro scale. *Glob. Environ. Change*, **63**, 102085, doi:10.1016/j. gloenvcha.2020.102085.
- Mulligan, M., S. Burke and C. Douglas, 2014: Environmental change and migration between Europe and its neighbours. In: *People on the Move in a Changing Climate: The Regional Impact of Environmental Change on Migration* [Piguet, E. and F. Laczko(eds.)]. Springer Netherlands, Dordrecht, pp. 49–79. ISBN 978-9400769854.
- Mullon, C., et al., 2016: Quantitative pathways for Northeast Atlantic fisheries based on climate, ecological–economic and governance modelling scenarios. *Ecol. Model.*, **320**, 273–291, doi:10.1016/j.ecolmodel.2015.09.027.
- Mulville, M. and S. Stravoravdis, 2016: The impact of regulations on overheating risk in dwellings. *Build. Res. Inf.*, **44**(5-6), 520–534, doi:10.1080/09613218 .2016.1153355.
- Munari, C., 2011: Effects of the 2003 European heatwave on the benthic community of a severe transitional ecosystem (Comacchio Saltworks, Italy). *Mar. Pollut. Bull.*, 62(12), 2761–2770, doi:10.1016/j.marpolbul.2011.09.011.
- Munro, A., et al., 2017: Effect of evacuation and displacement on the association between flooding and mental health outcomes: a cross-sectional analysis of UK survey data. *Lancet Planet. Health*, 1(4), 134–141.
- Murrant, D., A. Quinn, L. Chapman and C. Heaton, 2017: Water use of the UK thermal electricity generation fleet by 2050: part 1 identifying the problem. *Energy Policy*, **108**, 844–858, doi:10.1016/j.enpol.2017.05.011.
- Mustonen, K., T. Mustonen, J. Kirillov and S. Council, 2018: *Traditional Knowledge of Northern Waters*. Snowchange Cooperative, Kontiolahti, Finland, http://www.snowchange.org/pages/wp-content/uploads/2018/12/ TraditionalKnowledge.pdf. Accessed 2021. (39 pp).
- Mustonen, T., 2018: Meaningful engagement and oral histories of the indigenous peoples of the north. *Nord. Geogr. Publ.*, **47**(5), 21–38.
- Mustonen, T., et al., 2021: 2021 Compendium of Indigenous Knowledge and Local Knowledge: Towards Inclusion of Indigenous Knowledge and Local Knowledge in Global Reports on Climate Change. Snowchange Cooperative, Kontiolahti, Finland.
- Mustonen, T. and N. Huusari, 2020: How to know about waters? Finnish traditional knowledge related to waters and implications for management reforms. *Rev. Fish Biol. Fish.*, **30**, 699–718, doi:10.1007/s11160-020-09619-7.

- Mustonen, T. and H. Kontkanen, 2019: Safe places: increasing Finnish waterfowl resilience through human-made wetlands. *Polar Sci.*, 21, 75–84, doi:10.1016/j.polar.2019.05.007.
- Myers-Smith, I.H., et al., 2020: Complexity revealed in the greening of the Arctic. *Nat. Clim. Change*, **10**(2), 106–117, doi:10.1038/s41558-019-0688-1.
- Myers, B.J.E., et al., 2017a: Global synthesis of the documented and projected effects of climate change on inland fishes. *Rev. Fish Biol. Fish.*, **27**(2), 339–361, doi:10.1007/s11160-017-9476-z.
- Myers, S.S., et al., 2017b: Climate change and global food systems: potential impacts on food security and undernutrition. *Annu. Rev. Public Health*, **38**(1), 259–277, doi:10.1146/annurev-publhealth-031816-044356.
- Mysiak, J. and C. Perez-Blanco, 2016: Partnerships for disaster risk insurance in the EU. *Nat. Hazards Earth Syst. Sci.*, **16**(11), 2403–2419, doi:10.5194/ nhess-16-2403-2016.
- Nagorny-Koring, N.C. and T. Nochta, 2018: Managing urban transitions in theory and practice – the case of the pioneer cities and transition cities projects. J. Clean. Prod., 175, 60–69, doi:10.1016/j.jclepro.2017.11.072.
- Narayan, S., et al., 2016: The effectiveness, costs and coastal protection benefits of natural and nature-based defences. *PLoS ONE*, **11**(5), e154735, doi:10.1371/journal.pone.0154735.
- Narita, D. and K. Rehdanz, 2017: Economic impact of ocean acidification on shellfish production in Europe. *J. Environ. Plan. Manag.*, **60**(3), 500–518, doi :10.1080/09640568.2016.1162705.
- Naumann, G., et al., 2018: Global changes in drought conditions under different levels of warming. *Geophys. Res. Lett.*, **45**(7), 3285–3296, doi:10.1002/2017GL076521.
- Naumann, G., C. Cammalleri, L. Mentaschi and L. Feyen, 2021: Increased economic drought impacts in Europe with anthropogenic warming. *Nat. Clim. Change*, **11**(June), doi:10.1038/s41558-021-01044-3.
- Naumann, G., et al., 2020: *Global Warming and Human Impacts of Heat and Cold Extremes in the EU*. JRC118540. Publications Office of the European Union, Luxembourg.
- Neset, T.-S., et al., 2019: Maladaptation in Nordic Agriculture. *Clim. Risk Manag.*, 23, 78–87, doi:10.1016/j.crm.2018.12.003.
- Netherer, S., B. Panassiti, J. Pennerstorfer and B. Matthews, 2019: Acute drought is an important driver of bark beetle infestation in Austrian Norway spruce stands. *Front. For. Glob. Change*, **2**(39), doi:10.3389/ffgc.2019.00039.
- Newson, S.E., et al., 2016: Long-term changes in the migration phenology of UK breeding birds detected by large-scale citizen science recording schemes. *Ibis*, **158**(3), 481–495, doi:10.1111/ibi.12367.
- Ng, A.K.Y., et al., 2018: Port decision maker perceptions on the effectiveness of climate adaptation actions. *Coast. Manag.*, 46(3), 148–175.
- Nicholls, R.J. and A.S. Kebede, 2012: Indirect impacts of coastal climate change and sea-level rise: the UK example. *Clim. Policy*, **12**(sup01), 28–S52, doi:10. 1080/14693062.2012.728792.
- Nicholls, R.J., et al., 2013: Planning for long-term coastal change: experiences from England and Wales. *Ocean Eng.*, **71**, 3–16, doi:10.1016/j. oceaneng.2013.01.025.
- Nielsen, A., T. Reitan, A.W. Rinvoll and A.K. Brysting, 2017: Effects of competition and climate on a crop pollinator community. *Agric. Ecosyst. Environ.*, 246, 253–260, doi:10.1016/j.agee.2017.06.006.
- Nila, M.U.S., et al., 2019: Predicting the effectiveness of protected areas of Natura 2000 under climate change. *Ecol. Process.*, 8(1), 13, doi:10.1186/ s13717-019-0168-6.
- Nilsen, I.B., I. Hanssen-Bauer, O.E. Tveito and W.K. Wong, 2021: Projected changes in days with zero-crossings for Norway. *Int. J. Climatol.*, 41(4), 2173–2188, doi:10.1002/joc.6913.
- Oberlack, C. and K. Eisenack, 2018: Archetypical barriers to adapting water governance in river basins to climate change. J. Inst. Econ., 14(3), 527–555, doi:10.1017/S1744137417000509.
- Ockendon, N., et al., 2018: One hundred priority questions for landscape restoration in Europe. *Biol. Conserv.*, **221**, 198–208, doi:10.1016/j. biocon.2018.03.002.

- OECD, 2013: Water and Climate Change Adaptation: Policies to Navigate Uncharted Waters. OECD Studies on Water. OECD, Paris, ISBN 97892642004329789264200449.
- OECD, 2015: Water Resources Allocation: Sharing Risks and Opportunities. OECD Studies on Water. OECD, Paris, ISBN 9789264229624978926422963 19789264234062.
- Oesterwind, D., et al., 2020: First evidence of a new spawning stock of Illex coindetii in the North Sea (NE-Atlantic). *Fish. Res.*, **221**, 105384, doi:10.1016/j.fishres.2019.105384.
- Ogar, E., G. Pecl and T. Mustonen, 2020: Science must embrace traditional and indigenous knowledge to solve our biodiversity crisis. *One Earth*, **3**(2), 162– 165, doi:10.1016/j.oneear.2020.07.006.
- Ogunbode, C.A., C. Demski, S.B. Capstick and R.G. Sposato, 2019: Attribution matters: revisiting the link between extreme weather experience and climate change mitigation responses. *Glob. Environ. Change*, **54**, 31–39, doi:10.1016/j.gloenvcha.2018.11.005.
- Ojanen, P. and K. Minkkinen, 2020: Rewetting offers rapid climate benefits for tropical and agricultural peatlands but not for forestry-drained peatlands. *Glob. Biogeochem. Cycles*, 34(7), doi:10.1029/2019GB006503.
- Oliveira, M., C. Delerue-Matos, M. Pereira and S. Morais, 2020: Environmental particulate matter levels during 2017 large forest fires and megafires in the center region of Portugal: a public health concern? *Int. J. Environ. Res. Public Health*, **17**(3), doi:10.3390/ijerph17031032.
- Oliveira, S., H. Andrade and T. Vaz, 2011: The cooling effect of green spaces as a contribution to the mitigation of urban heat: a case study in Lisbon. *Build. Environ.*, **46**(11), 2186–2194, doi:10.1016/j.buildenv.2011.04.034.
- Oliver, T.H., et al., 2017: Large extents of intensive land use limit community reorganization during climate warming. *Glob. Change Biol.*, 23(6), 2272– 2283, doi:10.1111/gcb.13587.
- Oppenheimer, M., B.C. Glavovic, J. Hinkel, R. van de Wal, A.K. Magnan, A. Abd-Elgawad, R. Cai, M. Cifuentes-Jara, R.M. DeConto, T. Ghosh, J. Hay, F. Isla, B. Marzeion, B. Meyssignac, and Z. Sebesvari, 2019: Sea Level Rise and Implications for Low-Lying Islands, Coasts and Communities Supplementary Material. In: *IPCC Special Report on the Ocean and Cryosphere in a Changing Climate*. [Pörtner, H.-O., D.C. Roberts, V. Masson-Delmotte, P. Zhai, M. Tignor, E. Poloczanska, K. Mintenbeck, A. Alegría, M. Nicolai, A. Okem, J. Petzold, B. Rama, N.M. Weyer (eds.)]. pp. 1–169.
- Orlov, A., et al., 2019: Economic losses of heat-induced reductions in outdoor worker productivity: a case study of Europe. *EconDisCliCha*, 3(3), 191–211, doi:10.1007/s41885-019-00044-0.
- Orlova-Bienkowskaja, M.J., et al., 2020: Current range of Agrilus planipennis Fairmaire, an alien pest of ash trees, in European Russia and Ukraine. *Ann. For. Sci.*, **77**(2), doi:10.1007/s13595-020-0930-z.
- Orru, H., et al., 2019: Ozone and heat-related mortality in Europe in 2050 significantly affected by changes in climate, population and greenhouse gas emission. *Environ. Res. Lett.*, **14**(7), doi:10.1088/1748-9326/ab1cd9.
- Orru, H., K.L. Ebi and B. Forsberg, 2017: The interplay of climate change and air pollution on health. *Curr. Environ. Health Rep.*, **4**(4), 504–513, doi:10.1007/ s40572-017-0168-6.
- Orru, K., M. Tillmann, K.L. Ebi and H. Orru, 2018: Making administrative systems adaptive to emerging climate change-related health effects: case of Estonia. *Atmosphere*, **9**(6), doi:10.3390/atmos9060221.
- OSPAR, 2009: Assessment of Climate Change Mitigation and Adaptation. Monitoring and Assessment Series. OSPAR Commission, London, https:// www.ospar.org/documents?v=7157. Accessed 2021 (41 pp).
- Ossa-Moreno, J., K.M. Smith and A. Mijic, 2017: Economic analysis of wider benefits to facilitate SuDS uptake in London, UK. *Sustain. Cities Soc.*, 28, 411–419, doi:10.1016/j.scs.2016.10.002.
- Österlin, C. and K. Raitio, 2020: Fragmented landscapes and planscapes—the double pressure of increasing natural resource exploitation on indigenous Sámi lands in Northern Sweden. *Resources*, **9**(9), 104, doi:10.3390/ resources9090104.

Outhwaite, C., et al., 2020: Complex long-term biodiversity change among invertebrates, bryophytes and lichens. *Nat. Ecol. Evol.*, 4(3), 384, doi:10.1038/ s41559-020-1111-z.

- Page, S.E. and A.J. Baird, 2016: Peatlands and global change: response and resilience. *Annu. Rev. Environ. Resour.*, **41**(1), 35–57, doi:10.1146/annurevenviron-110615-085520.
- Palkowski, C., S. von Schwarzenberg and A. Simo, 2019: Seasonal cooling performance of air conditioners: the importance of independent test procedures used for MEPS and labels. *Int. J. Refrig.*, **104**, 417–425, doi:10.1016/j.ijrefrig.2019.05.021.
- Palutikof, J.P., R.B. Street and E.P. Gardiner, 2019: Decision support platforms for climate change adaptation: an overview and introduction. *Clim. Change*, 153(4), 459–476, doi:10.1007/s10584-019-02445-2.
- Panagos, P., et al., 2017: Towards estimates of future rainfall erosivity in Europe based on REDES and WorldClim datasets. J. Hydrol., 548, 251–262, doi:10.1016/j.jhydrol.2017.03.006.
- Panagos, P., et al., 2015a: Estimating the soil erosion cover-management factor at the European scale. *Land Use Policy*, **48**, 38–50, doi:10.1016/j. landusepol.2015.05.021.
- Panagos, P., et al., 2015b: The new assessment of soil loss by water erosion in Europe. Environ. Sci. Policy, 54, 438–447, doi:10.1016/j.envsci.2015.08.012.
- Pansch, C., et al., 2018: Heat waves and their significance for a temperate benthic community: a near-natural experimental approach. *Glob. Change Biol.*, 24(9), 4357–4367, doi:10.1111/gcb.14282.
- Papadaskalopoulou, C., et al., 2015a: Challenges for water resources and their management in light of climate change: the case of Cyprus. *Desalination Water Treat.*, **53**(12), 3224–3233, doi:10.1080/19443994.2014.933619.
- Papadaskalopoulou, C., et al., 2016: Review of the current EU framework on adaptation to climate change and assessment of the relative adaptation framework in Cyprus. *Desalination Water Treat.*, **57**(5), 2219–2231, doi:10.1 080/19443994.2015.1107179.
- Papadaskalopoulou, C., et al., 2015b: Review and assessment of the adaptive capacity of the water sector in Cyprus against climate change impacts on water availability. *Resour. Conserv. Recycl.*, **105**, 95–112, doi:10.1016/j. resconrec.2015.10.017.
- Papadimitriou, L., I.P. Holman, R. Dunford and P.A. Harrison, 2019: Tradeoffs are unavoidable in multi-objective adaptation even in a post-Paris Agreement world. *Sci. Total Environ.*, 696, 134027–134027, doi:10.1016/j. scitotenv.2019.134027.
- Papalexiou, S.M. and A. Montanari, 2019: Global and regional increase of precipitation extremes under global warming. *Water Resour. Res.*, 55(6), 4901–4914, doi:10.1029/2018WR024067.
- Pape, R. and J. Löffler, 2012: Climate change, land use conflicts, predation and ecological degradation as challenges for reindeer husbandry in northern europe: what do we really know after half a century of research? *Ambio*, 41(5), 421–434, doi:10.1007/s13280-012-0257-6.
- Pappenberger, F., et al., 2015: The monetary benefit of early flood warnings in Europe. *Environ. Sci. Policy*, **51**, 278–291, doi:10.1016/j.envsci.2015.04.016.
- Paprotny, D., A. Sebastian, O. Morales-Nápoles and S.N. Jonkman, 2018a: Trends in flood losses in Europe over the past 150 years. *Nat. Commun.*, 9(1), 1985, doi:10.1038/s41467-018-04253-1.
- Paprotny, D., et al., 2021: Future losses of ecosystem services due to coastal erosion in Europe. *Sci. Total Environ.*, **760**, doi:10.1016/j. scitotenv.2020.144310. PMID - 33341636.
- Paprotny, D., et al., 2018b: Compound flood potential in Europe. *Hydrol. Earth. Syst. Sci. Discuss.*, **2018**, 1–34, doi:10.5194/hess-2018-132.
- Pardos, M., et al., 2021: The greater resilience of mixed forests to drought mainly depends on their composition: analysis along a climate gradient across Europe. For. Ecol. Manag., 481, 118687, doi:10.1016/j.foreco.2020.118687.
- Park, A. and C. Talbot, 2018: Information underload: ecological complexity, incomplete knowledge, and data deficits create challenges for the assisted migration of forest trees. *BioScience*, 68(4), 251–263, doi:10.1093/biosci/ biy001.

- Parks, D., 2019: Energy efficiency left behind? Policy assemblages in Sweden's most climate-smart city. *Eur. Plan. Stud.*, 27(2), 318–335, doi:10.1080/0965 4313.2018.1455807.
- Parrado, R., et al., 2020: Fiscal effects and the potential implications on economic growth of sea-level rise impacts and coastal zone protection. *Clim. Change*, **160**(2), 283–302, doi:10.1007/s10584-020-02664-y.
- Pasimeni, M.R., D. Valente, G. Zurlini and I. Petrosillo, 2019: The interplay between urban mitigation and adaptation strategies to face climate change in two European countries. *Environ. Sci. Policy*, **95**, 20–27, doi:10.1016/j. envsci.2019.02.002.
- Pastor, A.V., et al., 2019: Projecting future impacts of global change including fires on soil erosion to anticipate better land management in the forests of NW Portugal. *Water*, **11**(12), 2617, doi:10.3390/w11122617.
- Patterson, J.J., 2021: More than planning: diversity and drivers of institutional adaptation under climate change in 96 major cities. *Glob. Environ. Change*, 68, 102279, doi:10.1016/j.gloenvcha.2021.102279.
- Paudel, Y., W. Botzen and J. Aerts, 2015: Influence of climate change and socioeconomic development on catastrophe insurance: a case study of flood risk scenarios in the Netherlands. *Reg. Environ. Change*, **15**(8), 1717–1729, doi:10.1007/s10113-014-0736-3.
- Pavón-Jordán, D., et al., 2020: Positive impacts of important bird and biodiversity areas on wintering waterbirds under changing temperatures throughout Europe and North Africa. *Biol. Conserv.*, **246**, 108549, doi:10.1016/j. biocon.2020.108549.
- Pawankar, R., et al., 2013: WAO White Book on Allergy: Update 2013. World Allergy Organization, Milwaukee, Wisconsin.
- Payne, M.R., et al., 2021: Climate-risk to European fisheries and coastal communities. *Proc. Natl. Acad. Sci*, **118**, e2018086118, doi:10.1073/ pnas.2018086118.
- Paz, S., M. Negev, A. Clermont and M. Green, 2016: Health aspects of climate change in cities with Mediterranean climate, and local adaptation plans. *Int. J. Environ. Res. Public Health*, **13**(4), doi:10.3390/ijerph13040438.
- Pe'er, G., et al., 2020: Action needed for the EU Common Agricultural Policy to address sustainability challenges. *People Nat.*, 2(2), 305–316, doi:10.1002/ pan3.10080.
- Peaucelle, M., et al., 2019: Spatial variance of spring phenology in temperate deciduous forests is constrained by background climatic conditions. *Nat. Commun.*, **10**(1), 5388, doi:10.1038/s41467-019-13365-1.
- Pechan, A. and K. Eisenack, 2014: The impact of heat waves on electricity spot markets. *Energy Econ.*, 43, 63–71, doi:10.1016/j.eneco.2014.02.006.
- Peck, M. A., et al., 2020: Climate Change and European Fisheries and Aquaculture: 'CERES' Project Synthesis Report. Universität Hamburg, https:// www.fdr.uni-hamburg.de/record/804. Accessed 2020.
- Pedde, S., et al., 2019: Archetyping shared socioeconomic pathways across scales: an application to central Asia and European case studies. *Ecol. Soc.*, 24(4), doi:10.5751/ES-11241-240430.
- Pendrill, F., et al., 2019: Agricultural and forestry trade drives large share of tropical deforestation emissions. *Glob. Environ. Change*, **56**, 1–10, doi:10.1016/j.gloenvcha.2019.03.002.
- Penning-Rowsell, E., 2020: Floating architecture in the landscape: climate change adaptation ideas, opportunities and challenges. *Landsc. Res.*, 45(4), 395–411, doi:10.1080/01426397.2019.1694881.
- Penning-Rowsell, E.C. and S.J. Priest, 2015: Sharing the burden of increasing flood risk: who pays for flood insurance and flood risk management in the UK. *Mitig. Adapt. Strateg. Glob. Change*, **20**(6), 991–1009, doi:10.1007/ s11027-014-9622-z.
- Peñuelas, J., et al., 2017: Shifting from a fertilization-dominated to a warmingdominated period. *Nat. Ecol. Evol.*, 1(10), 1438–1445, doi:10.1038/s41559-017-0274-8.
- Peñuelas, J., et al., 2018: Assessment of the impacts of climate change on Mediterranean terrestrial ecosystems based on data from field experiments and long-term monitored field gradients in Catalonia. *Environ. Exp. Bot.*, **152**, 49–59, doi:10.1016/j.envexpbot.2017.05.012.

- Perevedentsev, Y.P. and T.R. Aukhadeev, 2014: Features of the wind regime in the Volga Federal District in the last decade. *Bull. Udmurt Univ. Series Biol. Sci. Earth*, 2, 112–121.
- Persson, A. and A. Dzebo, 2019: Exploring global and transnational governance of climate change adaptation. *Int. Environ. Agreem. Polit. Law Econ.*, **19**, 357–367.
- Persson, S., D. Harnesk and M. Islar, 2017: What local people? Examining the Gállok mining conflict and the rights of the Sámi population in terms of justice and power. *Geoforum*, 86, 20–29, doi:10.1016/j.geoforum.2017.08.009.
- Pescaroli, G., 2018: Perceptions of cascading risk and interconnected failures in emergency planning: implications for operational resilience and policy making. *Int. J. Disaster Risk Reduct.*, **30**, 269–280, doi:10.1016/j. ijdrr.2018.01.019.
- Peters, B., A. Jordan and J. Tosun, 2017: Over-reaction and under-reaction in climate policy: an institutional analysis. J. Environ. Policy Plan., 19(6), 612– 624, doi:10.1080/1523908X.2017.1348225.
- Petit, J. and G. Prudent, 2008: *Climate Change and Biodiversity in the European Union Overseas Entities*. IUCN, Gland, ISBN 978-2831713151.
- Petz, K., et al., 2016: Indicators and Modelling of Land Use, Land Management and Ecosystem Services. Methodological Documentation. PBL Netherlands Environmental Assessment Agency, The Hague, https://www.pbl.nl/sites/ default/files/downloads/pbl-2016-Indicators-and-modelling-of-land-useland-management-and-ecosystem-services-2386.pdf. Accessed 2021 (109 pp).
- Pfleiderer, P., C.-F. Schleussner, K. Kornhuber and D. Coumou, 2019: Summer weather becomes more persistent in a 2°C world. *Nat. Clim. Change*, 9(9), 666–671, doi:10.1038/s41558-019-0555-0.
- Pham, T.T.T., et al., 2021: Guidelines for co-creating climate adaptation plans for fisheries and aquaculture. *Clim. Change*, **164**, 3–4, doi:10.1007/s10584-021-03041-z.
- Phillips, H., 2015: The capacity to adapt to climate change at heritage sites— The development of a conceptual framework. *Environ. Sci. Policy*, **47**, 118– 125, doi:10.1016/j.envsci.2014.11.003.
- Pietrapertosa, F., V. Khokhlov, M. Salvia and C. Cosmi, 2018: Climate change adaptation policies and plans: a survey in 11 South East European countries. *Renew. Sustain. Energy Rev.*, 81, 3041–3050, doi:10.1016/j.rser.2017.06.116.
- Pietrapertosa, F., et al., 2021: Multi-level climate change planning: an analysis of the Italian case. *J. Environ. Manag.*, **289**, 112469, doi:10.1016/j. jenvman.2021.112469.
- Pinkse, J. and F. Gasbarro, 2019: Managing physical impacts of climate change: an attentional perspective on corporate adaptation. *Bus. Soc.*, 58(2), 333– 368, doi:10.1177/0007650316648688.
- Pinnegar, J.K., et al., 2021: Future socio-political scenarios for aquatic resources in Europe: a common framework based on shared-socioeconomic-pathways (SSPs). Front. Mar. Sci., 7 (February), 1–19, doi:10.3389/fmars.2020.568219.
- Pinto, C.A., T.M. Silveira and S.B. Teixeira, 2020: Beach nourishment practice in mainland Portugal (1950–2017): overview and retrospective. *Ocean Coast. Manag.*, **192**, doi:10.1016/j.ocecoaman.2020.105211.
- Piontek, F., et al., 2021: Integrated perspective on translating biophysical to economic impacts of climate change. *Nat. Clim. Change*, 1–10, doi:10.1038/ s41558-021-01065-y.
- Polce, C., et al., 2016: Global change impacts on ecosystem services: a spatially explicit assessment for Europe. *One Ecosyst.*, **1**, e9990.
- Polte, P., et al., 2021: Reduced reproductive success of Western Baltic herring (Clupea harengus) as a response to warming winters. *Front. Mar. Sci.*, **8**, 589242, doi:10.3389/fmars.2021.589242.
- Pons, M., J. Lopez-Moreno, M. Rosas-Casals and E. Jover, 2015: The vulnerability of Pyrenean ski resorts to climate-induced changes in the snowpack. *Clim. Change*, **131**(4), 591–605, doi:10.1007/s10584-015-1400-8.
- Poortinga, W., et al., 2019: Climate change perceptions and their individuallevel determinants: a cross-European analysis. *Glob. Environ. Change*, **55**, 25–35, doi:10.1016/j.gloenvcha.2019.01.007.

- Poppel, B., T. Andersen, H. Beach and N. Bernard, 2015: SLiCA: Arctic Living Conditions: Living Conditions and Quality of Life Among Inuit, Saami and Indigenous Peoples of Chukotka and the Kola Peninsula. Nordisk Ministerråd, Copenhagen.
- Porfiriev, B., et al., 2017: Climate change impact on economic growth and specific sectors' development of the Russian Arctic. *Arct. Ecol. Econ.*, 4(28), 13, doi:10.25283/2223-4594-2017-4-4-17.
- Porretta, D., et al., 2013: Effects of global changes on the climatic niche of the tick Ixodes ricinus inferred by species distribution modelling. *Parasites Vectors*, 6, doi:10.1186/1756-3305-6-271.
- Porter, J.J., D. Demeritt and S. Dessai, 2015: The right stuff? Informing adaptation to climate change in British Local Government. *Glob. Environ. Change*, **35**, 411–422, doi:10.1016/j.gloenvcha.2015.10.004.
- Portmann, F.T., S. Siebert and P. Döll, 2010: MIRCA2000—Global monthly irrigated and rainfed crop areas around the year 2000: a new high-resolution data set for agricultural and hydrological modeling. *Glob. Biogeochem. Cycles*, **24**(1), doi:10.1029/2008GB003435.
- Posledovich, D., et al., 2018: Phenological synchrony between a butterfly and its host plants: experimental test of effects of spring temperature. J. Anim. Ecol., 87(1), 150–161, doi:10.1111/1365-2656.12770.
- Post, E., et al., 2019: The polar regions in a 2°C warmer world. *Sci. Adv.*, **5**(12), eaaw9883, doi:10.1126/sciadv.aaw9883.
- Pot, W.D., et al., 2018: What makes long-term investment decisions forward looking: a framework applied to the case of Amsterdam's new sea lock. *Technol. Forecast Soc. Change*, **132**, 174–190, doi:10.1016/j. techfore.2018.01.031.
- Pot, W.D., A. Dewulf, G.R. Biesbroek and S. Verweij, 2019: What makes decisions about urban water infrastructure forward looking? A fuzzy-set qualitative comparative analysis of investment decisions in 40 Dutch municipalities. *Land Use Policy*, 82, 781–795, doi:10.1016/j.landusepol.2018.12.012.
- Potopová, V., et al., 2017: The impacts of key adverse weather events on the field-grown vegetable yield variability in the Czech Republic from 1961 to 2014. *Int. J. Climatol.*, **37**(3), 1648–1664, doi:10.1002/joc.4807.
- Pour, S.H., et al., 2020: Low impact development techniques to mitigate the impacts of climate-change-induced urban floods: current trends, issues and challenges. Sustain. Cities Soc., 62, 102373, doi:10.1016/j.scs.2020.102373.
- Pranzini, E., L. Wetzel and A.T. Williams, 2015: Aspects of coastal erosion and protection in Europe. J. Coast. Conserv., 19(4), 445–459, doi:10.1007/ s11852-015-0399-3.
- Pretzsch, H., et al., 2014: Forest stand growth dynamics in Central Europe have accelerated since 1870. Nat. Commun., 5(1), doi:10.1038/ncomms5967.
- Primicia, I., et al., 2015: Age, competition, disturbance and elevation effects on tree and stand growth response of primary Picea abies forest to climate. *For. Ecol. Manag.*, 354, 77–86, doi:10.1016/j.foreco.2015.06.034.
- Prislan, P., et al., 2019: Growing season and radial growth predicted for Fagus sylvatica under climate change. *Clim. Change*, **153**(1), 181–197, doi:10.1007/ s10584-019-02374-0.
- Pritchard, O.G., S.H. Hallett and T.S. Farewell, 2015: Probabilistic soil moisture projections to assess Great Britain's future clay-related subsidence hazard. *Clim. Change*, **133**(4), 635–650, doi:10.1007/s10584-015-1486-z.
- Prober, S.M., et al., 2019: Shifting the conservation paradigm: a synthesis of options for renovating nature under climate change. *Ecol. Monogr.*, 89(1), e1333–e1333, doi:10.1002/ecm.1333.
- Promberger, M., 2017: Resilience Among Vulnerable Households in Europe. IAB-Discussion Paper, Vol. 12/2017. Institut für Arbeitsmarkt- und Berufsforschung (IAB), Nürnberg. 44 pp.
- Prudhomme, C., et al., 2014: Hydrological droughts in the 21st century, hotspots and uncertainties from a global multimodel ensemble experiment. *Proc. Natl. Acad. Sci.*, **111**(9), 3262–3267, doi:10.1073/pnas.1222473110.
- Puđak, J., 2019: Lessons (not) learned on climate change adaptation policy: qualitative research on the case of floods in Western Balkan countries. *Soc. Ekol.*, **28**(1), 3–26, doi:10.17234/SocEkol.28.1.1.

- Pungas, L., 2019: Food self-provisioning as an answer to the metabolic rift: the case of 'Dacha Resilience' in Estonia. *J. Rural Stud.*, **68**, 75–86, doi:10.1016/j. jrurstud.2019.02.010.
- Pushnya, M.V. and Z.A. Shirinyan, 2015: A new harmful pest of soyabean in Krasnodar Territory. *Zashchita Karantin Rast.*, **10**, 27–29.
- Pye, S., et al., 2015: Energy Poverty and Vulnerable Consumers in the Energy Sector Across the EU: Analysis of Policies and Measures: INSIGHT\_E. https:// ec.europa.eu/energy/sites/ener/files/documents/INSIGHT\_E\_Energy%20 Poverty%20-%20Main%20Report\_FINAL.pdf. Accessed 2021.
- Qiu, C., et al., 2020: The role of northern peatlands in the global carbon cycle for the 21st century. *Glob. Ecol. Biogeogr.*, **29**(5), 956–973, doi:10.1111/ geb.13081.
- Queirós, A.M., J. Fernandes, L. Genevier and C.P. Lynam, 2018: Climate change alters fish community size-structure, requiring adaptive policy targets. *Fish Fish.*, **19**(4), 613–621, doi:10.1111/faf.12278.
- Quiroga, S. and C. Suárez, 2016: Climate change and drought effects on rural income distribution in the Mediterranean: a case study for Spain. *Nat. Hazards Earth Syst. Sci.*, **16**(6), 1369–1385, doi:10.5194/nhess-16-1369-2016.
- Radenković, S., et al., 2017: Living on the edge: Forecasting the trends in abundance and distribution of the largest hoverfly genus (Diptera: Syrphidae) on the Balkan Peninsula under future climate change. *Biol. Conserv.*, 212, 216–229, doi:10.1016/j.biocon.2017.06.026.
- Ragazzola, F., et al., 2013: Phenotypic plasticity of coralline algae in a high CO2 world. *Ecol. Evol.*, 3(10), 3436–3446, doi:10.1002/ece3.723.
- Ragazzola, F., et al., 2016: Impact of high CO2 on the geochemistry of the coralline algae *Lithothamnion glaciale*. *Sci. Rep.*, 6, 20572, doi:10.1038/ srep20572.
- Raitio, K., C. Allard and R. Lawrence, 2020: Mineral extraction in Swedish Sámi: the regulatory gap between Sami rights and Sweden's mining permitting practices. *Land Use Policy*, **99**, 105001, doi:10.1016/j. landusepol.2020.105001.
- Ramírez, F., et al., 2018: Spatial congruence between multiple stressors in the Mediterranean Sea may reduce its resilience to climate impacts. *Sci. Rep.*, 8(1), 14871, doi:10.1038/s41598-018-33237-w.
- Ranasinghe, R., A.C. Ruane, R. Vautard, N. Arnell, E. Coppola, F.A. Cruz, S. Dessai, A.S. Islam, M. Rahimi, D. Ruiz Carrascal, J. Sillmann, M.B. Sylla, C. Tebaldi, W. Wang and R. Zaaboul, 2021: Climate Change Information for Regional Impact and for Risk Assessment. In: *Climate Change 2021: The Physical Science Basis. Contribution of Working Group 1 to the Sixth Assessment Report of the Intergovernmental Panel on Climate Change*. [Masson-Delmotte, V., P. Zhai, A. Pirani, S. L. Connors, C. Péan, S. Berger, N. Caud, Y. Chen, L. Goldfarb, M. I. Gomis, M. Huang, K. Leitzell, E. Lonnoy, J. B. R. Matthews, T. K. Maycock, T. Waterfield, O. Yelekçi, R. Yu and B. Zhou (eds.)]. Cambridge University Press, Cambridge. In press.
- Randazzo, T., E. De Cian and M.N. Mistry, 2020: Air conditioning and electricity expenditure: the role of climate in temperate countries. *Econ. Model.*, **90**, 273–287, doi:10.1016/j.econmod.2020.05.001.
- Ranger, N., T. Reeder and J. Lowe, 2013: Addressing 'deep' uncertainty over long-term climate in major infrastructure projects: four innovations of the Thames Estuary 2100 Project. *Euro J. Decis. Process.*, 1(3), 233–262, doi:10.1007/s40070-013-0014-5.
- Ranzani, A., et al., 2018: Hydropower future: between climate change, renewable deployment, carbon and fuel prices. *Water*, **10**(9), doi:10.3390/ w10091197.
- Räsänen, A., et al., 2017: The need for non-climate services empirical evidence from Finnish municipalities. *Clim. Risk Manag.*, **16**, 29–42, doi:10.1016/j. crm.2017.03.004.
- Rasmont, P., et al., 2015: Climatic risk and distribution atlas of European bumblebees. *BioRisk*, 10, 1–236.

- Rasmus, S., S. Kivinen and M. Irannezhad, 2018: Basal ice formation in snow cover in Northern Finland between 1948 and 2016. *Environ. Res. Lett.*, 13(11), 114009, doi:10.1088/1748-9326/aae541.
- Rasmussen, P., T.O. Sonnenborg, G. Goncear and K. Hinsby, 2013: Assessing impacts of climate change, sea level rise, and drainage canals on saltwater intrusion to coastal aquifer. *Hydrol. Earth Syst. Sci.*, **17**(1), 421–443, doi:10.5194/hess-17-421-2013.
- Ray, A., L. Hughes, D.M. Konisky and C. Kaylor, 2017: Extreme weather exposure and support for climate change adaptation. *Glob. Environ. Change*, **46**, 104– 113, doi:10.1016/j.gloenvcha.2017.07.002.
- Ray, D.K., J.S. Gerber, G.K. MacDonald and P.C. West, 2015: Climate variation explains a third of global crop yield variability. *Nat. Commun.*, 6, 5989, doi:10.1038/ncomms6989.
- Raybaud, V., M. Bacha, R. Amara and G. Beaugrand, 2017: Forecasting climate-driven changes in the geographical range of the European anchovy (Engraulis encrasicolus). *ICES J. Mar. Sci.*, 74(5), 1288–1299, doi:10.1093/ icesjms/fsx003.
- Reckien, D., J. Flacke, M. Olazabal and O. Heidrich, 2015: The influence of drivers and barriers on urban adaptation and mitigation plans-an empirical analysis of European cities. *PLoS ONE*, **10**(8), doi:10.1371/journal.pone.0135597.
- Reckien, D., et al., 2018: How are cities planning to respond to climate change? Assessment of local climate plans from 885 cities in the EU-28. *J. Clean. Prod.*, **191**, 207–219, doi:10.1016/j.jclepro.2018.03.220.
- Reckien, D., et al., 2019: Dedicated versus mainstreaming approaches in local climate plans in Europe. *Renew. Sustain. Energy Rev.*, **112**, 948–959, doi:10.1016/j.rser.2019.05.014.
- Reimann, L., J.-L. Merkens and A.T. Vafeidis, 2018a: Regionalized shared socioeconomic pathways: narratives and spatial population projections for the Mediterranean coastal zone. *Reg. Environ. Change*, **18**(1), 235–245, doi:10.1007/s10113-017-1189-2.
- Reimann, L., et al., 2018b: Mediterranean UNESCO World Heritage at risk from coastal flooding and erosion due to sea-level rise. *Nat. Commun.*, 9(1), 4161, doi:10.1038/s41467-018-06645-9.
- Remling, E., 2018: Depoliticizing adaptation: a critical analysis of EU climate adaptation policy. *Environ. Polit.*, 27(3), 477–497, doi:10.1080/09644016. 2018.1429207.
- Restemeyer, B., M. van den Brink and J. Woltjer, 2018: Resilience unpacked – framing of 'uncertainty' and 'adaptability' in long-term flood risk management strategies for London and Rotterdam. *Eur. Plan. Stud.*, 26(8), 1559–1579, doi:10.1080/09654313.2018.1490393.
- Restemeyer, B., J. Woltjer and M. van den Brink, 2015: A strategy-based framework for assessing the flood resilience of cities a Hamburg case study. *Plan. Theory Pract.*, **16**(1), 45–62, doi:10.1080/14649357.2014.100 0950.
- Reusch, T.B.H., et al., 2018: The Baltic Sea as a time machine for the future coastal ocean. *Sci. Adv.*, **4**(5), doi:10.1126/sciadv.aar8195.
- Revich, B.A., V.V. Maleev and M.D. Smirnova, 2019: Climate Change and Public Health: Assessments, Indicators, Predictions [Revich, B. A. and K. A.O. (eds.)]. INP RAS, Moscow.
- Rey-Valette, H., S. Robert and B. Rulleau, 2019: Resistance to relocation in flood-vulnerable coastal areas: a proposed composite index. *Clim. Policy*, **19**(2), 206–218, doi:10.1080/14693062.2018.1482823.
- Rey, D., I.P. Holman and J.W. Knox, 2017: Developing drought resilience in irrigated agriculture in the face of increasing water scarcity. *Reg. Environ. Change*, **17**(5), 1527–1540, doi:10.1007/s10113-017-1116-6.
- Reyer, C., et al., 2014: Projections of regional changes in forest net primary productivity for different tree species in Europe driven by climate change and carbon dioxide. *Ann. For. Sci.*, **71**(2), 211–225, doi:10.1007/s13595-013-0306-8.
- Reyer, C.P.O., et al., 2017: Are forest disturbances amplifying or canceling out climate change-induced productivity changes in European forests? *Environ. Res. Lett.*, **12**(3), 34027, doi:10.1088/1748-9326/aa5ef1.

- Reyes-Paecke, S., et al., 2019: Irrigation of green spaces and residential gardens in a Mediterranean metropolis: gaps and opportunities for climate change adaptation. *Landsc. Urban Plan.*, **182**(arch 2018), 34–43, doi:10.1016/j. landurbplan.2018.10.006.
- Rianna, G., A. Reder, L. Pagano and P. Mercogliano, 2020: Assessing future variations in landslide occurrence due to climate changes: insights from an Italian test case, In: Geotechnical Research for Land Protection and Development. [Calvetti, F., Cotecchia F., Galli A., Jommi C. (eds) ] Springer, Cham, doi:10.1007/978-3-030-21359-6\_27, pp. 255–264.
- Ribas, A., J. Olcina and D. Sauri, 2020: More exposed but also more vulnerable? Climate change, high intensity precipitation events and flooding in Mediterranean Spain. *Disaster Prev. Manag. Int. J.*, **29**(3), 229–248, doi:10.1108/DPM-05-2019-0149.
- Ricart, S., J. Olcina and A.M. Rico, 2019: Evaluating public attitudes and farmers' beliefs towards climate change adaptation: awareness, perception, and populism at European level. *Land*, 8(1), 4, doi:10.3390/land8010004.
- Riebesell, U., et al., 2018: Toxic algal bloom induced by ocean acidification disrupts the pelagic food web. *Nat. Sci. Data*, **8**(12), 1082–1086, doi:10.1038/ s41558-018-0344-1.
- Rilov, G., et al., 2019: Adaptive marine conservation planning in the face of climate change: What can we learn from physiological, ecological and genetic studies? *Glob. Ecol. Conserv.*, **17**, doi:10.1016/j.gecco.2019.e00566.
- Rivetti, I., et al., 2014: Global warming and mass mortalities of benthic invertebrates in the Mediterranean Sea. *PLoS ONE*, 9(12), doi:10.1371/ journal.pone.0115655.
- Roberts, C. and F.W. Geels, 2019: Conditions for politically accelerated transitions: historical institutionalism, the multi-level perspective, and two historical case studies in transport and agriculture. *Technol. Forecast Soc. Change*, **140**, 221–240, doi:10.1016/j.techfore.2018.11.019.
- Roberts, C.M., et al., 2017: Marine reserves can mitigate and promote adaptation to climate change. *Proc. Natl. Acad. Sci.*, **114**(24), 6167–6175, doi:10.1073/pnas.1701262114.
- Robinson, J., et al., 2017: Far-field connectivity of the UK's four largest marine protected areas: four of a kind? *Earths Future*, **5**(5), 475–494, doi:10.1002/2016ef000516.
- Roebeling, P.C., L. Costa, L. Magalhaes-Filho and V. Tekken, 2013: Ecosystem service value losses from coastal erosion in Europe: historical trends and future projections. *J. Coast. Conserv.*, **17**(3), 389–395, doi:10.1007/s11852-013-0235-6.
- Rogers, K., et al., 2019: Wetland carbon storage controlled by millennial-scale variation in relative sea-level rise. *Nature*, 567(7746), 91–95, doi:10.1038/ s41586-019-0951-7.
- Rohat, G., et al., 2019: Influence of changes in socioeconomic and climatic conditions on future heat-related health challenges in Europe. *Glob. Planet. Change*, **172**, 45–59, doi:10.1016/j.gloplacha.2018.09.013.
- Rojas-Downing, M.M., A.P. Nejadhashemi, T. Harrigan and S.A. Woznicki, 2017: Climate change and livestock: impacts, adaptation, and mitigation. *Clim. Risk Manag.*, **16**, 145–163, doi:10.1016/j.crm.2017.02.001.
- Roldán, E., M. Gómez, M. Pino and J. Díaz, 2015: The impact of extremely high temperatures on mortality and mortality cost. *Int. J. Environ. Health Res*, 25(3), 277–287.
- Romagosa, F. and J. Pons, 2017: Exploring local stakeholders' perceptions of vulnerability and adaptation to climate change in the Ebro delta. J. Coast. Conserv., 21(1), 223–232, doi:10.1007/s11852-017-0493-9.
- Román, M.V., I. Arto and A. Ansuategi, 2018: International trade and the distribution of economy-wide benefits from the disbursement of climate finance. *Clim. Dev.*, 1–16, doi:10.1080/17565529.2018.1521330.
- Rosbakh, S., et al., 2021: Siberian plants shift their phenology in response to climate change. *Glob. Change Biol.*, **27**(18), 4435–4448, doi:10.1111/ gcb.15744.
- Rosenzweig, B.R., et al., 2018: Pluvial flood risk and opportunities for resilience. *WIREs Water*, **5**(6), e1302, doi:10.1002/wat2.1302.

- Roson, R. and M. Sartori, 2016: Estimation of climate change damage functions for 140 regions in the GTAP 9 data base. J. Glob. Econ. Anal., 1(2), doi:10.21642/JGEA.010202AF.
- Rosqvist, N.I. and P. Eriksson, 2021: Impacts of climate warming on reindeer herding demand new land use strategies. *Ambio*, doi:10.1007/s13280-021-01655-2.
- Rotter, M., E. Hoffmann, A. Pechan and R. Stecker, 2016: Competing priorities: how actors and institutions influence adaptation of the German railway system. *Clim. Change*, **137**(3), 609–623, doi:10.1007/s10584-016-1702-5.
- Roudier, P., et al., 2016: Projections of future floods and hydrological droughts in Europe under a +2°C global warming. *Clim. Change*, **135**(2), 341–355, doi:10.1007/s10584-015-1570-4.
- Rubel, F. and M. Kottek, 2010: Observed and projected climate shifts 1901– 2100 depicted by world maps of the Köppen-Geiger climate classification. *Meteorol. Z.*, **19**(2), 135–141.
- Rudd, A.C., et al., 2020: Investigating potential future changes in surface water flooding hazard and impact. *Hydrol. Process.*, **34**(1), 139–149, doi:10.1002/ hyp.13572.
- Rufat, S., E. Tate, C.T. Emrich and F. Antolini, 2019: How valid are social vulnerability models? *Ann. Am. Assoc. Geogr.*, **109**(4), 1131–1153, doi:10. 1080/24694452.2018.1535887.
- Ruffault, J., et al., 2020: Increased likelihood of heat-induced large wildfires in the Mediterranean Basin. *Sci. Rep.*, **10**(1), 13790, doi:10.1038/s41598-020-70069-z.
- Ruiz-Díaz, R., et al., 2020: Social-ecological vulnerability to climate change in small-scale fisheries managed under spatial property rights systems. *Mar. Policy*, **121**, 104192, doi:10.1016/j.marpol.2020.104192.
- Ruiz-Pérez, G. and G. Vico, 2020: Effects of temperature and water availability on Northern European boreal forests. *Front. For. Glob. Change*, 3(34), doi:10.3389/ffgc.2020.00034.
- Ruiz-Ramos, M., et al., 2018: Adaptation response surfaces for managing wheat under perturbed climate and CO2 in a Mediterranean environment. *Agric. Syst.*, **159**, 260–274, doi:10.1016/j.agsy.2017.01.009.
- Rumpf, S.B., et al., 2018: Range dynamics of mountain plants decrease with elevation. *Proc. Natl. Acad. Sci.*, **115**(8), 1848, doi:10.1073/pnas.1713936115.
- Runhaar, H., et al., 2018: Mainstreaming climate adaptation: taking stock about "what works" from empirical research worldwide. *Reg. Environ. Change*, **18**(4), 1201–1210, doi:10.1007/s10113-017-1259-5.
- Russel, D., et al., 2020: Policy coordination for national climate change adaptation in Europe: all process, but little power. *Sustainability*, **12**(13), doi:10.3390/su12135393.
- Russo, S., J. Sillmann and E.M. Fischer, 2015: Top ten European heatwaves since 1950 and their occurrence in the coming decades. *Environ. Res. Lett.*, **10**(12), 124003–124003, doi:10.1088/1748-9326/10/12/124003.
- Sadoff, C.W., et al., 2015: Securing Water, Sustaining Growth: Report of the GWP/OECD Task Force on Water Security and Sustainable Growth, University of Oxford, Oxford, ISBN 978-1-874370-55-0. 180 pp.
- Sadr, S.M.K., et al., 2020: Strategic planning of the integrated urban wastewater system using adaptation pathways. *Water Res.*, **182**, 116013, doi:10.1016/j. watres.2020.116013.
- Sahyoun, R., P. Guidetti, A. Di Franco and S. Planes, 2016: Patterns of fish connectivity between a marine protected area and surrounding fished areas. *PLoS ONE*, **11**(12), doi:10.1371/journal.pone.0167441.
- Salem, R., A. Bahadori-Jahromi and A. Mylona, 2019: Investigating the impacts of a changing climate on the risk of overheating and energy performance for a UK retirement village adapted to the nZEB standards. *Build. Serv. Eng. Res. Technol.*, **40**(4), 470–491, doi:10.1177/0143624419844753.
- Salihoglu, B., S.S. Arkin, E. Akoglu and B.A. Fach, 2017: Evolution of future Black Sea fish stocks under changing environmental and climatic conditions. *Front. Mar. Sci.*, **4**, 113, doi:10.3389/fmars.2017.00339.
- Salmoral, G., et al., 2019: A probabilistic risk assessment of the national economic impacts of regulatory drought management on irrigated agriculture. *Earth's Future*, **7**(2), 178–196, doi:10.1029/2018EF001092.

- Samaniego, L., et al., 2018: Anthropogenic warming exacerbates European soil moisture droughts. *Nat. Clim. Change*, 8(5), 421–426, doi:10.1038/s41558-018-0138-5.
- San-Miguel-Ayanz, J., et al., 2019: Forest Fires in Europe, Middle East and North Africa 2018. Luxembourg, https://data.europa.eu/doi/10.2760/1128. Accessed 2020. (EUR 29856 EN).
- Sanchez-Guevara, C., et al., 2019: Assessing population vulnerability towards summer energy poverty: case studies of Madrid and London. *Energy Build.*, **190**, 132–143, doi:10.1016/j.enbuild.2019.02.024.
- Sanderson, F.J., et al., 2016: Assessing the performance of EU nature legislation in protecting target bird species in an era of climate change. *Conserv. Lett.*, 9(3), 172–180, doi:10.1111/conl.12196.
- Sanderson, H., et al. (ed.), 2018: Adapting to Climate Change in Europe. Exploring Sustainable Pathways – From Local Measures to Wider Policies. Elsevier, Amsterdam, ISBN 978-0128498873. 368 pp.
- Sandström, P., et al., 2016: On the decline of ground lichen forests in the Swedish boreal landscape: implications for reindeer husbandry and sustainable forest management. *Ambio*, 45(4), 415–429, doi:10.1007/s13280-015-0759-0.
- Sanginés de Cárcer, P., et al., 2018: Vapor–pressure deficit and extreme climatic variables limit tree growth. *Glob. Change Biol.*, 24(3), 1108–1122, doi:10.1111/gcb.13973.
- Sanker, C., C. Lambertz and M. Gauly, 2013: Climatic effects in Central Europe on the frequency of medical treatments of dairy cows. *Animal*, 7(2), 316– 321, doi:10.1017/S1751731112001668.
- Santini, L., S. Saura and C. Rondinini, 2016: Connectivity of the global network of protected areas. *Divers. Distrib.*, 22(2), 199–211, doi:10.1111/ddi.12390.
- Sanz-Barbero, B., et al., 2018: Heat wave and the risk of intimate partner violence. Sci. Total Environ., 644, 413–419.
- Saraiva, S., et al., 2019: Uncertainties in projections of the Baltic Sea ecosystem driven by an ensemble of global climate models. *Front. Earth Sci.*, **6**, 1, doi:10.3389/feart.2018.00244.
- Sayol, J.M. and M. Marcos, 2018: Assessing flood risk under sea level rise and extreme sea levels scenarios: application to the Ebro delta (Spain). J. Geophys. Res. Oceans, 123(2), 794–811, doi:10.1002/2017jc013355.
- Schaffner, F. and A. Mathis, 2014: Dengue and dengue vectors in the WHO European region: past, present, and scenarios for the future. *Lancet Infect. Dis.*, **14**(12), 1271–1280, doi:10.1016/s1473-3099(14)70834-5.
- Schelhaas, M.J., et al., 2015: Alternative forest management strategies to account for climate change-induced productivity and species suitability changes in Europe. *Reg. Environ. Change*, **15**(8), 1581–1594, doi:10.1007/ s10113-015-0788-z.
- Schéré, C.M., T.P. Dawson and K. Schreckenberg, 2020: Multiple conservation designations: what impact on the effectiveness of marine protected areas in the Irish Sea? *Int. J. Sustain. Dev. World Ecol.*, 27(7), 1–15, doi:10.1080/135 04509.2019.1706058.
- Schewe, J., et al., 2019: State-of-the-art global models underestimate impacts from climate extremes. *Nat. Commun.*, **10**(1), 1005, doi:10.1038/s41467-019-08745-6.
- Schewe, J., et al., 2014: Multimodel assessment of water scarcity under climate change. Proc. Natl. Acad. Sci., 111(9), 3245–3250, doi:10.1073/ pnas.1222460110.
- Schiemann, F. and A. Sakhel, 2018: Carbon disclosure, contextual factors, and information asymmetry: the case of physical risk reporting. *Eur. Account. Rev.*, 1–28, doi:10.1080/09638180.2018.1534600.
- Schifano, P., et al., 2012: Changes in the effects of heat on mortality among the elderly from 1998–2010: results from a multicenter time series study in Italy. *Environ. Health*, **11**(1), 58.
- Schinko, T., R. Mechler and S. Hochrainer-Stigler, 2017: A methodological framework to operationalize climate risk management: managing sovereign climate-related extreme event risk in Austria. *Mitig. Adapt. Strateg. Glob. Change*, 22(7), 1063–1086, doi:10.1007/s11027-016-9713-0.

- Schleussner, C.-F., et al., 2016: Differential climate impacts for policy-relevant limits to global warming: the case of 1.5°C and 2°C. *Earth Syst. Dyn.*, 7(2), 327–351, doi:10.5194/esd-7-327-2016.
- Schleypen, J.R., M.N. Mistry, F. Saeed and S. Dasgupta, 2021: Sharing the burden: quantifying climate change spillovers in the European Union under the Paris Agreement. *Spat. Econ. Anal.*, 1–16, doi:10.1080/17421772.2021. 1904150.
- Schlogl, M. and C. Matulla, 2018: Potential future exposure of European land transport infrastructure to rainfall-induced landslides throughout the 21st century. *Nat. Hazards Earth Syst. Sci.*, **18**(4), 1121–1132, doi:10.5194/ nhess-18-1121-2018.
- Schöner, W., et al., 2019: Spatiotemporal patterns of snow depth within the Swiss-Austrian Alps for the past half century (1961 to 2012) and linkages to climate change. Int. J. Climatol., 39(3), 1589–1603, doi:10.1002/joc.5902.
- Schuerch, M., et al., 2018: Future response of global coastal wetlands to sealevel rise. *Nature*, 561(7722), 231–234, doi:10.1038/s41586-018-0476-5.
- Schuldt, B., et al., 2020: A first assessment of the impact of the extreme 2018 summer drought on Central European forests. *Basic Appl. Ecol.*, **45**, 86–103, doi:10.1016/j.baae.2020.04.003.
- Schuster, C., J. Honold, S. Lauf and T. Lakes, 2017: Urban heat stress: novel survey suggests health and fitness as future avenue for research and adaptation strategies. *Environ. Res. Lett.*, **12**(4), 44021, doi:10.1088/1748-9326/aa5f35.
- Scott, D., M. Rutty, B. Amelung and M. Tang, 2016: An inter-comparison of the Holiday Climate Index (HCI) and the Tourism Climate Index (TCI) in Europe. *Atmosphere*, 7(6), 80.
- Scott, D., R. Steiger, H. Dannevig and C. Aall, 2019: Climate change and the future of the Norwegian alpine ski industry. *Curr. Issues Tour.*, 1–14, doi:10. 1080/13683500.2019.1608919.
- Scoville-Simonds, M., H. Jamali and M. Hufty, 2020: The hazards of mainstreaming: climate change adaptation politics in three dimensions. *World Dev.*, **125**, 104683, doi:10.1016/j.worlddev.2019.104683.
- Seddon, N., et al., 2020: Understanding the value and limits of nature-based solutions to climate change and other global challenges. *Phil. Trans. R. Soc. B*, **375**, doi:10.1098/rstb.2019.0120.
- Sedlmeier, K., H. Feldmann and G. Schädler, 2018: Compound summer temperature and precipitation extremes over central Europe. *Theor. Appl. Climatol.*, **131**(3), 1493–1501, doi:10.1007/s00704-017-2061-5.
- Sedmáková, D., et al., 2019: Growth-climate responses indicate shifts in the competitive ability of European beech and Norway spruce under recent climate warming in East-Central Europe. *Dendrochronologia*, 54, 37–48, doi:10.1016/j.dendro.2019.02.001.
- Seebauer, S. and C. Winkler, 2020: Should I stay or should I go? Factors in household decisions for or against relocation from a flood risk area. *Glob. Environ. Change*, **60**, 102018, doi:10.1016/j.gloenvcha.2019.102018.
- Šeho, M., S. Ayan, G. Huber and G. Kahveci, 2019: A review on Turkish hazel (Corylus colurna L.): a promising tree species for future assisted migration attempts. *South East Eur. For.*, **10**(1), 53–63, doi:10.15177/seefor.19-04.
- Seibold, S., et al., 2019: Arthropod decline in grasslands and forests is associated with landscape-level drivers. *Nature*, **574**(7780), 671, doi:10.1038/s41586-019-1684-3.
- Seidl, R., M.-J. Schelhaas, W. Rammer and P.J. Verkerk, 2014: Increasing forest disturbances in Europe and their impact on carbon storage. *Nat. Clim. Change*, 4(9), 806–810, doi:10.1038/nclimate2318.
- Selby, J., O.S. Dahi, C. Fröhlich and M. Hulme, 2017: Climate change and the Syrian civil war revisited. *Polit. Geogr.*, **60**, 232–244, doi:10.1016/j. polgeo.2017.05.007.
- Selig, E.R., et al., 2014: Global priorities for marine biodiversity conservation. *PLoS ONE*, **9**(1), doi:10.1371/journal.pone.0082898.
- Semenza, J. and J. Suk, 2018: Vector-borne diseases and climate change: a European perspective. FEMS Microbiol. Lett., 365(2), doi:10.1093/femsle/ fnx244.

- Semenza, J., et al., 2016: Climate change projections of West Nile virus infections in Europe: implications for blood safety practices. *Environ. Health*, 15, doi:10.1186/s12940-016-0105-4.
- Semenza, J.C., 2020: Cascading risks of waterborne diseases from climate change. Nat. Immunol., 21(5), 484–487, doi:10.1038/s41590-020-0631-7.
- Semenza, J.C. and S. Paz, 2021: Climate change and infectious disease in Europe: impact, projection and adaptation. *Lancet Reg. Health Eur.*, doi:10.1016/j. lanepe.2021.100204.
- Semenza, J.C., et al., 2017: Environmental suitability of vibrio infections in a warming climate: an early warning system. *Environ. Health Perspect.*, 125(10), 107004.
- Senapati, N., P. Stratonovitch, M.J. Paul and M.A. Semenov, 2019: Drought tolerance during reproductive development is important for increasing wheat yield potential under climate change in Europe. J. Exp. Bot., 70(9), 2549–2560, doi:10.1093/jxb/ery226.
- Seneviratne, S.I., X. Zhang, M. Adnan, W. Badi, C. Dereczynski, A. Di Luca, S. Ghosh, I. Iskandar, J. Kossin, S. Lewis, F. Otto, I. Pinto, M. Satoh, S.M. Vicente-Serrano, M. Wehner, and B. Zhou, 2021: Weather and Climate Extreme Events in a Changing Climate. In: *Climate Change 2021: The Physical Science Basis. Contribution of Working Group I to the Sixth Assessment Report of the Intergovernmental Panel on Climate Change*. [Masson-Delmotte, V., P. Zhai, A. Pirani, S. L. Connors, C. Péan, S. Berger, N. Caud, Y. Chen, L. Goldfarb, M. I. Gomis, M. Huang, K. Leitzell, E. Lonnoy, J. B. R. Matthews, T. K. Maycock, T. Waterfield, O. Yelekçi, R. Yu and B. Zhou (eds.)]. Cambridge University Press, Cambridge. In press.
- Senf, C., et al., 2018: Canopy mortality has doubled in Europe's temperate forests over the last three decades. *Nat. Commun.*, **9**(1), 4978, doi:10.1038/ s41467-018-07539-6.
- Sergienko, V.G. and A.V. Konstantinov, 2016: Forecast of influence of climate change on ecosystems and natural diversity species of Russian flora and fauna biotic complexes. *Proc. St. Petersbg. Res. Inst. For.*, **2**, 29–44.
- Serpa, D., et al., 2015: Impacts of climate and land use changes on the hydrological and erosion processes of two contrasting Mediterranean catchments. *Sci. Total. Environ.*, **538**, 64–77, doi:10.1016/j.scitotenv.2015.08.033.
- Sesana, E., A. Gagnon, C. Bertolin and J. Hughes, 2018: Adapting cultural heritage to climate change risks: perspectives of cultural heritage experts in Europe. *Geosciences*, 8(8), 305, doi:10.3390/geosciences8080305.
- Sesana, E., A.S. Gagnon, A. Bonazza and J.J. Hughes, 2020: An integrated approach for assessing the vulnerability of World Heritage Sites to climate change impacts. J. Cult. Herit., 41, 211–224, doi:10.1016/j. culher.2019.06.013.
- Settele, J., J. Bishop and S.G. Potts, 2016: Climate change impacts on pollination. *Nat. Plants*, **2**(7), 16092–16092, doi:10.1038/nplants.2016.92.
- Sguotti, C., et al., 2019: Non-linearity in stock–recruitment relationships of Atlantic cod: insights from a multi-model approach. *ICES J. Mar. Sci.*, 77(4), 1492–1502, doi:10.1093/icesjms/fsz113.
- Sharifi, A., 2021: Co-benefits and synergies between urban climate change mitigation and adaptation measures: a literature review. *Sci. Total Environ.*, **750**, 141642, doi:10.1016/j.scitotenv.2020.141642.
- Sheil, D. and F. Bongers, 2020: Interpreting forest diversity-productivity relationships: volume values, disturbance histories and alternative inferences. *For. Ecosyst.*, 7(1), doi:10.1186/s40663-020-0215-x.
- Shen, J., et al., 2020: An early-stage analysis of climate-adaptive designs for multi-family buildings under future climate scenario: case studies in Rome, Italy and Stockholm, Sweden. J. Build. Eng., 27, 100972, doi:10.1016/j. jobe.2019.100972.
- Sheridan, S. and M. Allen, 2018: Temporal trends in human vulnerability to excessive heat. *Environ. Res. Lett.*, 13(4), doi:10.1088/1748-9326/aab214.
- Shiklomanov, N.I., D.A. Streletskiy, T.B. Swales and V.A. Kokorev, 2017: Climate change and stability of urban infrastructure in Russian permafrost regions: prognostic assessment based on GCM climate projections. *Geogr. Rev.*, 107(1), 125–142, doi:10.1111/gere.12214.

- Sieber, I.M., P.A. Borges and B. Burkhard, 2018: Hotspots of biodiversity and ecosystem services: the outermost regions and overseas countries and territories of the European Union. *One Ecosyst.*, **3**, e24719, doi:10.3897/ oneeco.3.e24719.
- Siebert, S., H. Webber, G. Zhao and F. Ewert, 2017: Heat stress is overestimated in climate impact studies for irrigated agriculture. *Environ. Res. Lett.*, **12**(5), 54023, doi:10.1088/1748-9326/aa702 f.
- Sieg, T., et al., 2019: Integrated assessment of short-term direct and indirect economic flood impacts including uncertainty quantification. *PLoS ONE*, 14(4), e212932, doi:10.1371/journal.pone.0212932.
- Sierra, J., et al., 2016: Vulnerability of Catalan (NW Mediterranean) ports to wave overtopping due to different scenarios of sea level rise. *Reg. Environ. Change*, 16(5), 1457–1468, doi:10.1007/s10113-015-0879-x.
- Silanikove, N. and D.N. Koluman, 2015: Impact of climate change on the dairy industry in temperate zones: predications on the overall negative impact and on the positive role of dairy goats in adaptation to earth warming. *Small Rumin. Res.*, **123**(1), 27–34, doi:10.1016/j.smallrumres.2014.11.005.
- Silva, R., et al., 2017: Future global mortality from changes in air pollution attributable to climate change. *Nat. Clim. Change*, 7(9), 647–651, doi:10.1038/NCLIMATE3354.
- Simonet, G. and S. Fatorić, 2016: Does "adaptation to climate change" mean resignation or opportunity? *Reg. Environ. Change*, **16**(3), 789–799, doi:10.1007/s10113-015-0792-3.
- Singh, C., et al., 2020: Assessing the feasibility of adaptation options: methodological advancements and directions for climate adaptation research and practice. *Clim. Change*, **162**(2), 255–277, doi:10.1007/s10584-020-02762-x.
- Sitnov, S.A., I.I. Mokhov and A.V. Jola, 2017: Influence of Siberian fires on carbon monoxide content in the atmosphere over the European part of Russia in the summer of 2016. Opt. Atmos. Ocean., 30(2), 146–152.
- Skarin, A. and B. Åhman, 2014: Do human activity and infrastructure disturb domesticated reindeer? The need for the reindeer's perspective. *Polar Biol.*, **37**(7), 1041–1054, doi:10.1007/s00300-014-1499-5.
- Skarin, A., et al., 2015: Wind farm construction impacts reindeer migration and movement corridors. *Landsc. Ecol.*, **30**(8), 1527–1540, doi:10.1007/s10980-015-0210-8.
- Skougaard Kaspersen, P., et al., 2017: Comparison of the impacts of urban development and climate change on exposing European cities to pluvial flooding. *Hydrol. Earth Syst. Sci.*, **21**(8), 4131–4147, doi:10.5194/hess-21-4131-2017.
- Slagstad, D., I.H. Ellingsen and P. Wassmann, 2011: Evaluating primary and secondary production in an Arctic Ocean void of summer sea ice: an experimental simulation approach. *Prog. Oceanogr.*, **90**(1-4), 117–131, doi:10.1016/j.pocean.2011.02.009.
- Slavíková, L., T. Hartmann and T. Thaler, 2020: Financial schemes for resilient flood recovery. *Environ. Hazards*, **19**(3), 223–227, doi:10.1080/17477891. 2019.1703624.
- Slezakova, K., S. Morais and M. Pereira, 2013: Forest fires in Northern region of Portugal: impact on PM levels. *Atmos. Res.*, **127**, 148–153, doi:10.1016/j. atmosres.2012.07.012.
- Smale, D.A., 2020: Impacts of ocean warming on kelp forest ecosystems. *New Phytol.*, **225**(4), 1447–1454, doi:10.1111/nph.16107.
- Smale, D.A., et al., 2019: Marine heatwaves threaten global biodiversity and the provision of ecosystem services. *Nat. Clim. Change*, 9(4), 306–312, doi:10.1038/s41558-019-0412-1.
- Smale, D.A., A.L.E. Yunnie, T. Vance and S. Widdicombe, 2015: Disentangling the impacts of heat wave magnitude, duration and timing on the structure and diversity of sessile marine assemblages. *PeerJ*, 3(1628), doi:10.7717/ peerj.863.
- Smid, M., et al., 2019: Ranking European capitals by exposure to heat waves and cold waves. Urban Clim., 27, 388–402, doi:10.1016/j.uclim.2018.12.010.

Soares, M. and C. Buontempo, 2019: Challenges to the sustainability of climate services in Europe. *Wiley Interdiscip. Rev. Change*, **10**(4), doi:10.1002/ wcc.587.

- Solidoro, C., et al., 2010: Response of the Venice Lagoon ecosystem to natural and anthropogenic pressures over the last 50 years. In: *Coastal Lagoons: Critican Habitats and Environmental Change*. [Kennish, M. J. and H.W. Paerl (eds.)]. Boca Raton, CRC Press, pp. 483–511.
- Solovyev, B., et al., 2017: Identifying a network of priority areas for conservation in the Arctic seas: practical lessons from Russia. *Aquat. Conserv. Mar. Freshw. Ecosyst.*, **27**(1), 30–51, doi:10.1002/aqc.2806.
- Soroye, P., T. Newbold and J. Kerr, 2020: Climate change contributes to widespread declines among bumble bees across continents. *Science*, 367(6478), 685, doi:10.1126/science.aax8591.
- Spandre, P., H. François, E. George-Marcelpoil and S. Morin, 2016: Panel based assessment of snow management operations in French ski resorts. J. Outdoor Recreat. Tour., 16, 24–36, doi:10.1016/j.jort.2016.09.002.
- Spandre, P., et al., 2019: Winter tourism under climate change in the Pyrenees and the French Alps: relevance of snowmaking as a technical adaptation. *Cryosphere*, **13**(4), 1325–1347, doi:10.5194/tc-13-1325-2019.
- Spekkers, M., et al., 2017: A comparative survey of the impacts of extreme rainfall in two international case studies. *Nat. Hazards Earth Syst. Sci.*, **17**(8), 1337–1355, doi:10.5194/nhess-17-1337-2017.
- Spencer, T., M. Schuerch, R.J. Nicholls, J. Hinkel, D. Lincke, A.T. Vafeidis, R. Reef, L. McFadden and S. Brown, 2016: Global coastal wetland change under sea-level rise and related stresses: the DIVA Wetland Change Model. *Glob. Planet. Change*, **139**, 15–30, doi:10.1016/j.gloplacha.2015.12.018.
- Spijkers, J. and W.J. Boonstra, 2017: Environmental change and social conflict: the northeast Atlantic mackerel dispute. *Reg. Environ. Change*, **17**(6), 1835– 1851, doi:10.1007/s10113-017-1150-4.
- Spinoni, J., et al., 2020: Future global meteorological drought hot spots: a study based on CORDEX data. J. Clim., 33(9), 3635–3661, doi:10.1175/ JCLI-D-19-0084.1.
- Spinoni, J., J. Vogt and P. Barbosa, 2015: European degree-day climatologies and trends for the period 1951–2011. Int. J. Climatol., 35(1), 25–36, doi:10.1002/ joc.3959.
- Spinoni, J., et al., 2018: Changes of heating and cooling degree-days in Europe from 1981 to 2100. Int. J. Climatol., 38, E191–E208, doi:10.1002/joc.5362.
- Spivak, A.C., et al., 2019: Global-change controls on soil-carbon accumulation and loss in coastal vegetated ecosystems. *Nat. Geosci.*, **12**(9), 685–692, doi:10.1038/s41561-019-0435-2.
- Springmann, M., et al., 2016: Global and regional health effects of future food production under climate change: a modelling study. *Lancet*, **387**(10031), 1937–1946, doi:10.1016/S0140-6736(15)01156-3.
- Sswat, M., et al., 2018a: Growth performance and survival of larval Atlantic herring, under the combined effects of elevated temperatures and CO2. *PLoS ONE*, 13(1), doi:10.1371/journal.pone.0191947.
- Sswat, M., et al., 2018b: Food web changes under ocean acidification promote herring larvae survival. *Nat. Ecol. Evol.*, 2(5), 836–840, doi:10.1038/s41559-018-0514-6.
- Stahl, K., et al., 2016: Impacts of European drought events: insights from an international database of text-based reports. *Nat. Hazards Earth Syst. Sci.*, 16(3), 801–819, doi:10.5194/nhess-16-801-2016.
- Stanev, E. V., et al., 2018: Understanding the dynamics of the oxicanoxic interface in the Black Sea. *Geophys. Res. Lett.*, **45**(2), 864–871, doi:10.1002/2017GL076206.
- Stecf, 2019: Monitoring the Performance of the Common Fisheries Policy. Publications Office of the European Union, Luxembourg.
- Steele, D.J., et al., 2019: Management and Drivers of Change of Pollinating Insects and Pollination Services. Technical Report. The Department for Environment, Food and Rural Affairs, London.
- Steiger, R., E. Posch, G. Tappeiner and J. Walde, 2020: The impact of climate change on demand of ski tourism – a simulation study based on stated preferences. *Ecol. Econ.*, **170**, 106589, doi:10.1016/j.ecolecon.2019.106589.

- Steiger, R. and D. Scott, 2020: Ski tourism in a warmer world: increased adaptation and regional economic impacts in Austria. *Tour. Manag.*, **77**, 104032, doi:10.1016/j.tourman.2019.104032.
- Steiger, R., et al., 2019: A critical review of climate change risk for ski tourism. *Curr. Issues Tour.*, **22**(11), 1343–1379, doi:10.1080/13683500.2017.141011 0.
- Steinhäuser, J.M. and K. Eisenack, 2020: How market design shapes the spatial distribution of power plant curtailment costs. *Energy Policy*, **144**, 111591, doi:10.1016/j.enpol.2020.111591.
- Steurer, R. and C. Clar, 2018: The ambiguity of federalism in climate policymaking: how the political system in Austria hinders mitigation and facilitates adaptation. J. Environ. Policy Plan., 20(2), 252–265, doi:10.1080/152390 8X.2017.1411253.
- Stiasny, M.H., et al., 2018: Effects of parental acclimation and energy limitation in response to high CO2 exposure in Atlantic cod. *Sci. Rep.*, **8**(1), 8348, doi:10.1038/s41598-018-26711-y.
- Stiasny, M.H., et al., 2019: Divergent responses of Atlantic cod to ocean acidification and food limitation. *Glob. Change Biol.*, 25(3), 839–849, doi:10.1111/gcb.14554.
- Stive, M.J.F., et al., 2013: A new alternative to saving our beaches from sea-level rise: the sand engine. J. Coast. Res., 1001–1008, doi:10.2112/ JCOASTRES-D-13-00070.1.
- Stoerk, T., G. Wagner and R.E.T. Ward, 2018: Policy brief—recommendations for improving the treatment of risk and uncertainty in economic estimates of climate impacts in the sixth intergovernmental panel on climate change assessment report. *Rev. Environ. Econ. Policy*, **12**(2), 371–376, doi:10.1093/ reep/rey005.
- Stoffel, M., D. Tiranti and C. Huggel, 2014: Climate change impacts on mass movements—case studies from the European Alps. *Sci. Total Environ.*, 493, 1255–1266, doi:10.1016/j.scitotenv.2014.02.102.
- Stojanov, R., et al., 2015: Adaptation to the impacts of climate extremes in Central Europe: a case study in a rural area in the Czech Republic. *Sustainability*, 7(9), doi:10.3390/su70912758.
- Storbjörk, S. and M. Hjerpe, 2021: Climate-proofing coastal cities: What is needed to go from envisioning to enacting multifunctional solutions for waterfront climate adaptation? *Ocean Coast. Manag.*, **210**, 105732, doi:10.1016/j.ocecoaman.2021.105732.
- Street, R.B., 2016: Towards a leading role on climate services in Europe: a research and innovation roadmap. *Clim. Serv.*, **1**, 2–5.
- Streletskiy, D.A., et al., 2019: Assessment of climate change impacts on buildings, structures and infrastructure in the Russian regions on permafrost. *Environ. Res. Lett.*, 14(2), 25003, doi:10.1088/1748-9326/aaf5e6.
- Stripple, J. and H. Bulkeley, 2019: Towards a material politics of socio-technical transitions: navigating decarbonisation pathways in Malmö. *Polit. Geogr.*, 72, 52–63, doi:10.1016/j.polgeo.2019.04.001.
- Sudre, B., et al., 2013: Mapping environmental suitability for malaria transmission, Greece. *Emerg. Infect. Dis.*, **19**(5), 784–786, doi:10.3201/ eid1905.120811.
- Suggitt, A.J., et al., 2018: Extinction risk from climate change is reduced by microclimatic buffering. *Nat. Clim. Change*, 8(8), 713–717, doi:10.1038/ s41558-018-0231-9.
- Surminski, S., 2018: Fit for purpose and fit for the future? An evaluation of the UK's new flood reinsurance pool. *Risk Manag. Insur. Rev.*, 21(1), 33–72, doi:10.1111/rmir.12093.
- Surminski, S., et al., 2015: Reflections on the current debate on how to link flood insurance and disaster risk reduction in the European Union. *Nat. Hazards*, **79**(3), 1451–1479, doi:10.1007/s11069-015-1832-5.
- Svetlitchnyi, O., 2020: Long-term forecast of changes in soil erosion losses during spring snowmelt caused by climate within the plain part of Ukraine. *J. Geol. Geogr. Geoecol.*, **29**(3), 591–605, doi:10.15421/112054.
- Swinburn, B., et al., 2019: The global syndemic of obesity, undernutrition, and climate change: the Lancet Commission report. *Lancet*, **393**(10173), 791–846, doi:10.1016/S0140-6736(18)32822-8.

1922

- Swinnen, J., et al., 2017: Production potential in the "bread baskets" of Eastern Europe and Central Asia. *Glob Food Sec*, **14**(September 2016), 38–53, doi:10.1016/j.gfs.2017.03.005.
- Szabó, B., E. Vincze and B. Czúcz, 2016: Flowering phenological changes in relation to climate change in Hungary. *Int. J. Biometeorol.*, **60**(9), 1347– 1356, doi:10.1007/s00484-015-1128-1.
- Szewczyk, W., J.C. Ciscar, I. Mongelli and A. Soria, 2018: JRC PESETA III Project: Economic Integration and Spillover Analysis, EUR 29456 EN. Publications Office of the European Union, Luxembourg, http://publications.jrc.ec.europa. eu/repository/bitstream/JRC113810/kjna29456enn\_jrc113810.pdf. Accessed 2021.
- Szewczyk, W., et al., 2020: Economic Analysis of Selected Climate Impacts: JRC PESETA IV Project: Task 14. Luxembourg, ISBN 978-9276184591.
- Szopa, S., V. Naik, B. Adhikary, P. Artaxo, T. Berntsen, W.D. Collins, S. Fuzzi, L. Gallardo, A. Kiendler Scharr, Z. Klimont, H. Liao, N. Unger, and P. Zanis, 2021: Short-Lived Climate Forcers. In: *Climate Change 2021: The Physical Science Basis. Contribution of Working Group I to the Sixth Assessment Report of the Intergovernmental Panel on Climate Change*. [Masson-Delmotte, V. P. Zhai, A. Pirani, S. L. Connors, C. Péan, S. Berger, N. Caud, Y. Chen, L. Goldfarb, M. I. Gomis, M. Huang, K. Leitzell, E. Lonnoy, J. B. R. Matthews, T. K. Maycock, T. Waterfield, O. Yelekçi, R. Yu and B. Zhou (eds.)]. Cambridge University Press, Cambridge. In press.
- Takakura, J.Y., et al., 2017: Cost of preventing workplace heat-related illness through worker breaks and the benefit of climate-change mitigation. *Environ. Res. Lett.*, **12**(6), 64010, doi:10.1088/1748-9326/aa72cc.
- Tanneberger, F., et al., 2017: The peatland map of Europe. *Mires Peat*, **19**(2015), 1–17, doi:10.19189/MaP.2016.OMB.264.
- Tanner, S.E., et al., 2019: Regional climate, primary productivity and fish biomass drive growth variation and population resilience in a small pelagic fish. *Ecol. Indic.*, **103**, 530–541, doi:10.1016/j.ecolind.2019.04.056.
- Tapia, C., et al., 2017: Profiling urban vulnerabilities to climate change: an indicator-based vulnerability assessment for European cities. *Ecol. Indic.*, 78, 142–155, doi:10.1016/j.ecolind.2017.02.040.
- Tarin-Carrasco, P., et al., 2021: Contribution of fine particulate matter to present and future premature mortality over Europe: a non-linear response. *Environ. Int.*, **153**, doi:10.1016/j.envint.2021.106517.
- Taucher, J., et al., 2020: Changing carbon-to-nitrogen ratios of organic-matter export under ocean acidification. *Nat. Clim. Change*, 2, 1–6, doi:10.1038/ s41558-020-00915-5.
- Taylor, A.L., S. Dessai and W. Bruine de Bruin, 2014: Public perception of climate risk and adaptation in the UK: a review of the literature. *Clim. Risk Manag.*, **4–5**, 1–16, doi:10.1016/j.crm.2014.09.001.
- Taylor, R., et al., 2020: Surveying perceptions and practices of high-end climate change. *Clim. Change*, **161**(1), 65–87, doi:10.1007/s10584-020-02659-9.
- TCFD, 2017: Implementing the Recommendations of the Task Force on Climate Related Financial Disclosures. https://www.fsb-tcfd.org/wp-content/ uploads/2017/12/FINAL-TCFD-Annex-Amended-121517.pdf. Accessed 2019.
- Teatini, P., et al., 2011: A new hydrogeologic model to predict anthropogenic uplift of Venice. Water Resour. Res., 47(12), W12507, doi:10.1029/2011WR010900.
- TEG, 2019: Taxonomy. Technical Report. EU Technical Expert Group on Sustainable Finance, Brussels, https://ec.europa.eu/info/sites/info/files/ business\_economy\_euro/banking\_and\_finance/documents/190618sustainable-finance-teg-report-taxonomy\_en.pdf. Accessed 2019.
- Tei, S., et al., 2017: Tree-ring analysis and modeling approaches yield contrary response of circumboreal forest productivity to climate change. *Glob. Change Biol.*, 23(12), 5179–5188, doi:10.1111/gcb.13780.
- Teixeira, C.M., et al., 2016: Environmental influence on commercial fishery landings of small pelagic fish in Portugal. *Reg. Environ. Change*, **16**(3), 709–716, doi:10.1007/s10113-015-0786-1.
- Teotónio, C., M. Rodríguez, P. Roebeling and P. Fortes, 2020: Water competition through the 'water-energy' nexus: assessing the economic impacts of climate change in a Mediterranean context. *Energy Econ.*, **85**, 104539, doi:10.1016/j.eneco.2019.104539.

- Terama, E., et al., 2019: Modelling population structure in the context of urban land use change in Europe. *Reg. Environ. Change*, **19**(3), 667–677, doi:10.1007/s10113-017-1194-5.
- Termeer, C., R. Biesbroek and M. van den Brink, 2012: Institutions for adaptation to climate change: comparing national adaptation strategies in Europe. *Eur. Polit. Sci.*, **11**(1), 41–53, doi:10.1057/eps.2011.7.
- Termeer, C.J.A.M. and A. Dewulf, 2018: A small wins framework to overcome the evaluation paradox of governing wicked problems. *Policy Soc.*, 1–17, do i:10.1080/14494035.2018.1497933.
- Termeer, C.J.A.M., A. Dewulf and G.R. Biesbroek, 2017: Transformational change: governance interventions for climate change adaptation from a continuous change perspective. *J. Environ. Plan. Manag.*, **60**(4), 558–576, do i:10.1080/09640568.2016.1168288.
- Terorotua, H., V.K.E. Duvat, A. Maspataud and J. Ouriqua, 2020: Assessing perception of climate change by representatives of public authorities and designing coastal climate services: lessons learnt from French Polynesia. *Front. Mar. Sci.*, 7, doi:10.3389/fmars.2020.00160.
- Terres, J.-M., et al., 2015: Farmland abandonment in Europe: identification of drivers and indicators, and development of a composite indicator of risk. *Land Use Policy*, **49**, 20–34, doi:10.1016/j.landusepol.2015.06.009.
- Teuling, A.J., et al., 2017: Observational evidence for cloud cover enhancement over western European forests. Nat. Commun., 8, 14065, doi:10.1038/ncomms14065. https://www.nature.com/articles/ ncomms14065#supplementary-information. https://www.nature.com/ articles/ncomms14065#supplementary-information.
- Thackeray, S.J., et al., 2016: Phenological sensitivity to climate across taxa and trophic levels. *Nature*, 535(7611), 241–U294, doi:10.1038/nature18608.
- Thaler, T., 2021: Just retreat—how different countries deal with it: examples from Austria and England. *J. Environ. Stud. Sci.*, **3**(14), 412–419, doi:10.1007/s13412-021-00694-1.
- Thaler, T., et al., 2019: Drivers and barriers of adaptation initiatives how societal transformation affects natural hazard management and risk mitigation in Europe. *Sci. Total Environ.*, 650, 1073–1082, doi:10.1016/j. scitotenv.2018.08.306.
- Thaler, T. and S. Fuchs, 2020: Financial recovery schemes in Austria: how planned relocation is used as an answer to future flood events. *Environ. Hazards*, **19**(3), 268–284, doi:10.1080/17477891.2019.1665982.
- Thieblemont, R., et al., 2019: Likely and high-end impacts of regional sealevel rise on the shoreline change of European sandy coasts under a high greenhouse gas emissions scenario. *Water*, **11**(12), doi:10.3390/w11122607.
- Thiery, W., et al., 2021: Intergenerational inequities in exposure to climate extremes. *Science*, **374**(6564), 158–160, doi:10.1126/science.abi7339.
- Thompson, M.P. and D.E. Calkin, 2011: Uncertainty and risk in wildland fire management: a review. J. Environ. Manag., 92(8), 1895–1909, doi:10.1016/j. jenvman.2011.03.015.
- Thomsen, J., et al., 2013: Food availability outweighs ocean acidification effects in juvenile Mytilus edulis: laboratory and field experiments. *Glob. Change Biol.*, **19**(4), 1017–1027, doi:10.1111/gcb.12109.
- Thomsen, J., et al., 2017: Naturally acidified habitat selects for ocean acidification-tolerant mussels. *Sci. Adv.*, 3(4), e1602411, doi:10.1126/ sciadv.1602411.
- Thomson, H., N. Simcock, S. Bouzarovski and S. Petrova, 2019: Energy poverty and indoor cooling: an overlooked issue in Europe. *Energy Build.*, **196**, 21– 29, doi:10.1016/j.enbuild.2019.05.014.
- Tian, Q., G. Huang, K.M. Hu and D. Niyogi, 2019: Observed and global climate model based changes in wind power potential over the Northern Hemisphere during 1979–2016. *Energy*, **167**, 1224–1235, doi:10.1016/j. energy.2018.11.027.
- Tian, Z., S. Zhang, J. Deng and B.D. Hrynyszyn, 2020: Evaluation on overheating risk of a typical Norwegian residential building under future extreme weather conditions. *Energies*, **13**(3), 658.

Tiggeloven, T., et al., 2020: Global-scale benefit–cost analysis of coastal flood adaptation to different flood risk drivers using structural measures. *Nat. Hazards Earth Syst. Sci.*, 20(4), 1025–1044, doi:10.5194/nhess-20-1025-2020.

- Tillson, A.-A., T. Oreszczyn and J. Palmer, 2013: Assessing impacts of summertime overheating: some adaptation strategies. *Build. Res. Inf.*, **41**(6), 652–661, doi :10.1080/09613218.2013.808864.
- Tjaden, N., et al., 2017: Modelling the effects of global climate change on Chikungunya transmission in the 21st century. *Sci. Rep.*, 7, doi:10.1038/ s41598-017-03566-3.
- Tobin, I., et al., 2016: Climate change impacts on the power generation potential of a European mid-century wind farms scenario. *Environ. Res. Lett.*, 11(3), doi:10.1088/1748-9326/11/3/034013.
- Todd, N. and A.-J. Valleron, 2015: Space–time covariation of mortality with temperature: a systematic study of deaths in France, 1968–2009. *Environ. Health Perspect.*, **123**(7), 659–664, doi:10.1289/ehp.1307771.
- Toimil, A., P. Diaz-Simal, I. Losada and P. Camus, 2018: Estimating the risk of loss of beach recreation value under climate change. *Tour. Manag.*, 68, 387–400, doi:10.1016/j.tourman.2018.03.024.
- Tokarevich, N., et al., 2017: Impact of air temperature variation on the ixodid ticks habitat and tick-borne encephalitis incidence in the Russian Arctic: the case of the Komi Republic. *Int. J. Circumpolar Health*, **76**, doi:10.1080/2242 3982.2017.1298882.
- Topilin, A.V., 2016: Migration and the general labor market of the EAEU: challenges and ways of integration. *Migr. Socio-Econ. Dev.*, 1(1), 39–62.
- Toreti, A., et al., 2019a: The exceptional 2018 European water seesaw calls for action on adaptation. *Earth's Future*, 7(6), 652–663, doi:10.1029/2019EF001170.
- Toreti, A., et al., 2019b: Using reanalysis in crop monitoring and forecasting systems. Agric. Syst., 168, 144–153, doi:10.1016/j.agsy.2018.07.001.
- Toth, D., M. Maitah, K. Maitah and V. Jarolínová, 2020: The impacts of calamity logging on the development of spruce wood prices in Czech forestry. *Forests*, 11(3), 283.
- Tramblay, Y., et al., 2020: Challenges for drought assessment in the Mediterranean region under future climate scenarios. *Earth-Sci. Rev.*, 210, 103348, doi:10.1016/j.earscirev.2020.103348.
- Trawöger, L., 2014: Convinced, ambivalent or annoyed: Tyrolean ski tourism stakeholders and their perceptions of climate change. *Tour. Manag.*, 40, 338–351.
- Trnka, M., et al., 2014: Adverse weather conditions for European wheat production will become more frequent with climate change. *Nat. Clim. Change*, **4**(7), 637–643, doi:10.1038/nclimate2242.
- Tryland, M., et al., 2019: Infectious disease outbreak associated with supplementary feeding of semi-domesticated reindeer. *Front. Vet. Sci.*, 6, doi:10.3389/fvets.2019.00126.
- Turco, M., et al., 2016: Decreasing fires in Mediterranean Europe. PLoS ONE, 11(3), e150663, doi:10.1371/journal.pone.0150663.
- Turco, M., et al., 2018: Exacerbated fires in Mediterranean Europe due to anthropogenic warming projected with non-stationary climate-fire models. *Nat. Commun.*, 9(1), 3821, doi:10.1038/s41467-018-06358-z.
- Turunen, M.T., et al., 2016: Coping with difficult weather and snow conditions: reindeer herders' views on climate change impacts and coping strategies. *Clim. Risk Manag.*, **11**, 15–36, doi:10.1016/j.crm.2016.01.002.
- Tyler, N.J.C., 2010: Climate, snow, ice, crashes, and declines in populations of reindeer and caribou (Rangifer tarandus L.). *Ecol. Monogr.*, 80(2), 197–219, doi:10.1890/09-1070.1.
- Tyler, N.J.C., et al., 2007: Saami reindeer pastoralism under climate change: applying a generalized framework for vulnerability studies to a subarctic social–ecological system. *Glob. Environ. Change*, **17**(2), 191–206, doi:10.1016/j.gloenvcha.2006.06.001.
- Uboni, A., et al., 2016: Long-term trends and role of climate in the population dynamics of eurasian reindeer. *PLoS ONE*, **11**(6), e158359, doi:10.1371/journal.pone.0158359.

- Uggla, Y. and R. Lidskog, 2016: Climate risks and forest practices: forest owners' acceptance of advice concerning climate change. *Scand. J. For. Res.*, **31**(6), 618–625, doi:10.1080/02827581.2015.1134648.
- Umgiesser, G., 1999: Valutazione degli effetti degli interventi morbidi e diffusi sulla riduzione delle punte di marea a Venezia. *Chioggia Burano Atti Ist. Veneto Sci. Lett. Arti*, **157**, 231–286.
- Umgiesser, G., 2004: Effetti idrodinamici prodotti da opere fisse alle bocche di porto della Laguna di Venezia. Parte II: Riduzione delle punte di marea ed effetti sul ricambio idrico. Atti Ist. Veneto Ss. Ll. Aa., 162(2), 335–376.
- Umgiesser, G., 2020: The impact of operating the mobile barriers in Venice (MOSE) under climate change. J. Nat. Conserv., 54, 125783, doi:10.1016/j. jnc.2019.125783.
- UN/DESA, 2018: World Urbanization Prospects: The 2018 Revision, Online Edition. United Nations – Department of Economic and Social Affairs, Population Division, https://population.un.org/wup/Download/.
- Undorf, S., et al., 2020: Learning from the 2018 heatwave in the context of climate change: are high-temperature extremes important for adaptation in Scotland? *Environ. Res. Lett.*, **15**, 34051, doi:10.1088/1748-9326/ab6999.
- UNEP, 2021: Adaptation Gap Report 2020. United Nations Environment Programme (UNEP), Nairobi, Kenya, https://wedocs.unep. org/20.500.11822/34721. Accessed 2021.
- UNEP/UNECE, 2016: GEO-6 Assessment for the Pan-European Region (Rev. 1). UNEP/UNECE, Nairobi, Kenya.
- Urban, M.C., 2015: Accelerating extinction risk from climate change. *Science*, **348**(6234), 571, doi:10.1126/science.aaa4984.
- Urbieta, I.R., M. Franquesa, O. Viedma and J.M. Moreno, 2019: Fire activity and burned forest lands decreased during the last three decades in Spain. *Ann. For. Sci.*, **76**(3), 90, doi:10.1007/s13595-019-0874-3.
- Uriarte, I., et al., 2021: Opposite phenological responses of zooplankton to climate along a latitudinal gradient through the European Shelf. *ICES J. Mar. Sci.*, doi:10.1093/icesjms/fsab008.
- Urvois, T., et al., 2021: Climate change impact on the potential geographical distribution of two invading Xylosandrus ambrosia beetles. *Sci. Rep.*, **11**(1), 1339, doi:10.1038/s41598-020-80157-9.
- Van Alphen, J., 2016: The Delta Programme and updated flood risk management policies in the Netherlands. J. Flood Risk Manag., 9(4), 310–319, doi:10.1111/ jfr3.12183.
- van der Kooij, J., G.H. Engelhard and D.A. Righton, 2016: Climate change and squid range expansion in the North Sea. J. Biogeogr., 43(11), 2285–2298, doi:10.1111/jbi.12847.
- van der Spek, A.J.F., 2018: The development of the tidal basins in the Dutch Wadden Sea until 2100: the impact of accelerated sea-level rise and subsidence on their sediment budget – a synthesis. *Neth. J. Geosci.*, **97**(3), 71–78, doi:10.1017/njg.2018.10.
- van der Velde, M., et al., 2018: In-season performance of European Union wheat forecasts during extreme impacts. *Sci. Rep.*, 8, doi:10.1038/s41598-018-33688-1.
- van Duinen, R., T. Filatova, P. Geurts and A. van der Veen, 2015: Coping with drought risk: empirical analysis of farmers' drought adaptation in the southwest Netherlands. *Reg. Environ. Change*, **15**(6), 1081–1093, doi:10.1007/ s10113-014-0692-y.
- van Ginkel, K.C.H., et al., 2020: Climate change induced socio-economic tipping points: review and stakeholder consultation for policy relevant research. *Environ. Res. Lett.*, **15**(2), 23001, doi:10.1088/1748-9326/ab6395.
- van Leeuwen, C. and P. Darriet, 2016: The impact of climate change on viticulture and wine quality. J. Wine Econ., 11(1), 150–167, doi:10.1017/jwe.2015.21.
- van Loenhout, J.A. F. and D. Guha-Sapir, 2016: How resilient is the general population to heatwaves? A knowledge survey from the ENHANCE project in Brussels and Amsterdam. *BMC Res. Notes*, 9(1), 499.
- van Loenhout, J.A. F., J.M. Rodriguez-Llanes and D. Guha-Sapir, 2016: Stakeholders' perception on national heatwave plans and their local implementation in Belgium and the Netherlands. *Int. J. Environ. Res. Public Health*, **13**(11), 1120, doi:10.3390/ijerph13111120.

van Slobbe, E., et al., 2016: The future of the Rhine: stranded ships and no more salmon? *Reg. Environ. Change*, **16**(1), 31–41, doi:10.1007/s10113-014-0683-z.

van Valkengoed, A.M. and L. Steg, 2019: Meta-analyses of factors motivating climate change adaptation behaviour. *Nat. Clim. Change*, **9**(2), 158–163, doi:10.1038/s41558-018-0371-y.

van Vliet, M., et al., 2016a: Multi-model assessment of global hydropower and cooling water discharge potential under climate change. *Glob. Environ. Change Policy Dimens.*, 40, 156–170, doi:10.1016/j.gloenvcha.2016.07.007.

van Vliet, M.T.H., J. Sheffield, D. Wiberg and E.F. Wood, 2016b: Impacts of recent drought and warm years on water resources and electricity supply worldwide. *Environ. Res. Lett.*, **11**(12), 124021, doi:10.1088/1748-9326/11/12/124021.

Vandentorren, S., et al., 2006: August 2003 heat wave in France: risk factors for death of elderly people living at home. *Eur. J. Public Health*, **16**(6), 583–591.

Vanos, J.K., J.W. Baldwin, O. Jay and K.L. Ebi, 2020: Simplicity lacks robustness when projecting heat-health outcomes in a changing climate. *Nat. Commun.*, **11**(1), 6079, doi:10.1038/s41467-020-19994-1.

Varela-Ortega, C., et al., 2016: How can irrigated agriculture adapt to climate change? Insights from the Guadiana Basin in Spain. *Reg. Environ. Change*, 16(1), 59–70, doi:10.1007/s10113-014-0720-y.

Vasilakopoulos, P., D.E. Raitsos, E. Tzanatos and C.D. Maravelias, 2017: Resilience and regime shifts in a marine biodiversity hotspot. *Sci. Rep.*, **7**(1), 13647, doi:10.1038/s41598-017-13852-9.

Vasiliev, D. and S. Greenwood, 2021: The role of climate change in pollinator decline across the Northern Hemisphere is underestimated. *Sci. Total Environ.*, **775**, 145788, doi:10.1016/j.scitotenv.2021.145788.

Vaskov, I.M., 2016: Glacial mudflows of Central Caucasus at the beginning of XXI century. In: *IV International Conference: Mud flows: Disasters, Risk, Forecast, Protection*. [Plusnin, V.M, S.A. Makarov,G.V., Autova and A.I. Shehovtsov (eds.)]. Publishing House of V.B. Sochava Institute of Geography RAS, Siberian Branch, Irkutsk, Russia, pp. 36–45.

Vautard, R., et al., 2020: Human contribution to the record-breaking June and July 2019 heatwaves in Western Europe. *Environ. Res. Lett.*, **15**(9), doi:10.1088/1748-9326/aba3d4.

Vávra, J., et al., 2018: Food self-provisioning in Europe: an exploration of sociodemographic factors in five regions. *Rural Sociol.*, **83**(2), 431–461, doi:10.1111/ruso.12180.

Venghaus, S. and J.F. Hake, 2018: Nexus thinking in current EU policies – the interdependencies among food, energy and water resources. *Environ. Sci. Policy*, **90**, 183–192, doi:10.1016/j.envsci.2017.12.014.

Venter, Z.S., N.H. Krog and D.N. Barton, 2020: Linking green infrastructure to urban heat and human health risk mitigation in Oslo, Norway. *Sci. Total Environ.*, **709**, 136193, doi:10.1016/j.scitotenv.2019.136193.

Vercruysse, J., et al., 2018: Control of helminth ruminant infections by 2030. *Parasitology*, **145**(13), 1655–1664, doi:10.1017/S003118201700227X.

Verhagen, W., A.J.A. van Teeffelen and P.H. Verburg, 2018: Shifting spatial priorities for ecosystem services in Europe following land use change. *Ecol. Indic.*, **89**, 397–410, doi:10.1016/j.ecolind.2018.01.019.

Vermaat, J.E., et al., 2017: Differentiating the effects of climate and land use change on European biodiversity: a scenario analysis. *Ambio*, **46**(3), 277–290, doi:10.1007/s13280-016-0840-3.

Verschuur, J., E.E. Koks and J.W. Hall, 2020: Port disruptions due to natural disasters: insights into port and logistics resilience. *Transport. Res. Part D Transport. Environ.*, 85, doi:10.1016/j.trd.2020.102393.

Verschuuren, J., 2015: Connectivity: is Natura 2000 only an ecological network on paper? In: *The Habitats Directive in its EU Environmental Law Context* [Born, C.H., A. Cliquet, H. Schoukens, D. Misonne and G. Van Hoorick(eds.)]. Routledge, Abingdon, pp. 285–302. Vicedo-Cabrera, A.M., et al., 2021: The burden of heat-related mortality attributable to recent human-induced climate change. *Nat. Clim. Change*, 11(6), 492–500, doi:10.1038/s41558-021-01058-x.

Vieira, A.R., S. Dores, M. Azevedo and S.E. Tanner, 2019: Otolith increment widthbased chronologies disclose temperature and density-dependent effects on demersal fish growth. *ICES J. Mar. Sci.*, **77**(2), 633–644, doi:10.1093/icesjms/ fsz243.

Viguié, V., et al., 2021: When adaptation increases energy demand: a systematic map of the literature. *Environ. Res. Lett.*, **16**(3), 33004, doi:10.1088/1748-9326/abc044.

Viguié, V., et al., 2020: Early adaptation to heat waves and future reduction of air-conditioning energy use in Paris. *Environ. Res. Lett.*, **15**(7), 75006, doi:10.1088/1748-9326/ab6a24.

Vilà-Cabrera, A., A.C. Premoli and A.S. Jump, 2019: Refining predictions of population decline at species' rear edges. *Glob. Change Biol.*, 0(0), doi:10.1111/gcb.14597.

Virk, G., et al., 2014: The effectiveness of retrofitted green and cool roofs at reducing overheating in a naturally ventilated office in London: direct and indirect effects in current and future climates. *Indoor Built Environ.*, 23(3), 504–520, doi:10.1177/1420326X14527976.

Visser, H., A.C. Petersen and W. Ligtvoet, 2014: On the relation between weather-related disaster impacts, vulnerability and climate change. *Clim. Change*, **125**(3), 461–477, doi:10.1007/s10584-014-1179-z.

Vitali, V., U. Büntgen and J. Bauhus, 2018: Seasonality matters—The effects of past and projected seasonal climate change on the growth of native and exotic conifer species in Central Europe. *Dendrochronologia*, **48**, 1–9, doi:10.1016/j.dendro.2018.01.001.

Vogel, M.M., et al., 2019: Concurrent 2018 hot extremes across northern hemisphere due to human-induced climate change. *Earth's Future*, **7**(7), 692–703, doi:10.1029/2019ef001189.

Vors, L.S. and M.S. Boyce, 2009: Global declines of caribou and reindeer. *Globl. Change Biol.*, **15**(11), 2626–2633, doi:10.1111/j.1365-2486.2009.01974.x.

Voss, R., et al., 2019: Ecological-economic sustainability of the Baltic cod fisheries under ocean warming and acidification. *J. Environ. Manag.*, 238, 110–118, doi:10.1016/j.jenvman.2019.02.105.

Vousdoukas, M.I., et al., 2020: Economic motivation for raising coastal flood defenses in Europe. *Nat. Commun.*, **11**(1), 2119, doi:10.1038/s41467-020-15665-3.

Vousdoukas, M.I., et al., 2018a: Climatic and socioeconomic controls of future coastal flood risk in Europe. *Nat. Clim. Change*, 8(9), 776–780, doi:10.1038/ s41558-018-0260-4.

Vousdoukas, M.I., et al., 2018b: Global probabilistic projections of extreme sea levels show intensification of coastal flood hazard. *Nat. Commun.*, 9(1), 2360, doi:10.1038/s41467-018-04692-w.

Vulturius, G., et al., 2018: The relative importance of subjective and structural factors for individual adaptation to climate change by forest owners in Sweden. *Reg. Environ. Change*, **18**(2), 511–520, doi:10.1007/s10113-017-1218-1.

Wada, Y., 2016: Modeling groundwater depletion at regional and global scales: present state and future prospects. *Surv. Geophys.*, **37**(2), 419–451, doi:10.1007/s10712-015-9347-x.

Waite, T., et al., 2017: The English national cohort study of flooding and health: cross-sectional analysis of mental health outcomes at year one. *BMC Public Health*, **17**, doi:10.1186/s12889-016-4000-2.

Waits, A., et al., 2018: Human infectious diseases and the changing climate in the Arctic. *Environ. Int.*, **121**, 703–713, doi:10.1016/j.envint.2018.09.042.

Wakelin, S.L., et al., 2015: Modelling the combined impacts of climate change and direct anthropogenic drivers on the ecosystem of the northwest European continental shelf. J. Mar. Syst., 152, 51–63, doi:10.1016/j. jmarsys.2015.07.006.

Walker, G. and K. Burningham, 2011: Flood risk, vulnerability and environmental justice: evidence and evaluation of inequality in a UK context. *Crit. Soc. Policy*, **31**(2), 216–240, doi:10.1177/0261018310396149.

- Wall, M., et al., 2015: pH Up-regulation as a potential mechanism for the coldwater coral Lophelia pertusa to sustain growth in aragonite undersaturated conditions. *Biogeosciences*, **12**(23), 6869–6880, doi:10.5194/bg-12-6869-2015.
- Walsh, C., 2018: Metageographies of coastal management: negotiating spaces of nature and culture at the Wadden Sea. *Area*, **50**(2), 177–185, doi:10.1111/ area.12404.
- Wamsler, C., 2016: From risk governance to city–citizen collaboration: capitalizing on individual adaptation to climate change. *Environ. Policy Gov.*, 26(3), 184–204, doi:10.1002/eet.1707.
- Wanders, N., et al., 2019: High-resolution global water temperature modeling. Water Resour. Res., 55(4), 2760–2778, doi:10.1029/2018WR023250.
- Wang, J., et al., 2020: Anthropogenically-driven increases in the risks of summertime compound hot extremes. *Nat. Commun.*, **11**(1), 528, doi:10.1038/s41467-019-14233-8.
- Wang, S., 2020: Recent global decline of CO2 fertilization effects on vegetation photosynthesis. *Science*, **370**(6522), 1295–1300, doi:10.1126/science. abb7772.
- Wang, Z. B., E.P.L. Elias, A.J.F. van der Spek and Q.J. Lodder, 2018: Sediment budget and morphological development of the Dutch Wadden Sea: impact of accelerated sea-level rise and subsidence until 2100. *Neth. J. Geosci.*, 97(3), 183–214, doi:10.1017/njg.2018.8.
- Ward, K., S. Lauf, B. Kleinschmit and W. Endlicher, 2016: Heat waves and urban heat islands in Europe: a review of relevant drivers. *Sci. Total. Environ.*, 569, 527–539, doi:10.1016/j.scitotenv.2016.06.119.
- Warren, R., et al., 2018: The projected effect on insects, vertebrates, and plants of limiting global warming to 1.5°C rather than 2°C. *Science*, **360**(6390), 791–795, doi:10.1126/science.aar3646.
- Watson, J.E.M., N. Dudley, D.B. Segan and M. Hockings, 2014: The performance and potential of protected areas. *Nature*, **515**(7525), 67–73, doi:10.1038/ nature13947. PMID - 25373676.
- Watts, N., et al., 2021: The 2020 report of the Lancet Countdown on health and climate change: responding to converging crises. *Lancet*, **397**(10269), 129–170, doi:10.1016/s0140-6736(20)32290-x.
- Watts, N., et al., 2018: The 2018 report of the Lancet Countdown on health and climate change: shaping the health of nations for centuries to come. *Lancet*, **392**(10163), 2479–2514, doi:10.1016/S0140-6736(18)32594-7.
- Webber, H., et al., 2018: Diverging importance of drought stress for maize and winter wheat in Europe. *Nat. Commun.*, **9**(1), 4249, doi:10.1038/s41467-018-06525-2.
- Webber, H., et al., 2016: Uncertainty in future irrigation water demand and risk of crop failure for maize in Europe. *Environ. Res. Lett.*, **11**(7), 1–10, doi:10.1088/1748-9326/11/7/074007.
- Webber, H., et al., 2020: No perfect storm for crop yield failure in Germany. *Environ. Res. Lett.*, **15**, 104012, doi:10.1088/1748-9326/aba2a4.
- Weber, J., F. Gotzens and D. Witthaut, 2018a: Impact of strong climate change on the statistics of wind power generation in Europe. *Energy Procedia*, **153**, 22–28, doi:10.1016/j.egypro.2018.10.004.
- Weber, J., et al., 2018b: Impact of climate change on backup energy and storage needs in wind-dominated power systems in Europe. *PLoS ONE*, **13**(8), doi:10.1371/journal.pone.0201457.
- Weinhofer, G. and T. Busch, 2013: Corporate strategies for managing climate risks. Bus. Strat. Env., 22(2), 121–144, doi:10.1002/bse.1744.
- Welch, A.C., R.J. Nicholls and A.N. Lázár, 2017: Evolving deltas: coevolution with engineered interventions. *Elem. Sci. Anthropocene*, 5, doi:10.1525/ elementa.128.
- Wenz, L. and A. Levermann, 2016: Enhanced economic connectivity to foster heat stress-related losses. *Sci. Adv.*, 2(6), doi:10.1126/sciadv.1501026.
- Wenz, L., A. Levermann and M. Auffhammer, 2017: North-south polarization of European electricity consumption under future warming. *Proc. Natl. Acad. Sci. U.S.A.*, **114**(38), E7910–E7918, doi:10.1073/pnas.1704339114.

- Wessely, J., et al., 2017: Habitat-based conservation strategies cannot compensate for climate-change-induced range loss. *Nat. Clim. Change*, 7(11), 823–827, doi:10.1038/nclimate3414.
- Westra, S., et al., 2014: Future changes to the intensity and frequency of short-duration extreme rainfall. *Rev. Geophys.*, 52(3), 522–555, doi:10.1002/2014RG000464.
- WHO, 2018a: European Health Report 2018: More than Numbers Evidence for all. WHO Regional Office for Europe, Copenhagen, Denmark.
- WHO, 2018b: Public Health and Climate Change Adaptation Policies in the European Union: Final Report. World Health Organization Regional Office for Europe, Copenhagen, Denmark, http://www.euro.who.int/en/health-topics/ environment-and-health/Climate-change/publications/2018/public-healthand-climate-change-adaptation-policies-in-the-european-union-2018.
- Wiens, J.J., 2016: Climate-related local extinctions are already widespread among plant and animal species. *PLoS Biol.*, 14(12), e2001104, doi:10.1371/ journal.pbio.2001104.
- Wiering, M., et al., 2017: Varieties of flood risk governance in Europe: How do countries respond to driving forces and what explains institutional change? *Glob. Environ. Change*, 44, 15–26, doi:10.1016/j.gloenvcha.2017.02.006.
- Wihlborg, M., J. Sörensen and J. Alkan Olsson, 2019: Assessment of barriers and drivers for implementation of blue-green solutions in Swedish municipalities. J. Environ. Manag., 233, 706–718.
- Willett, W., et al., 2019: Food in the Anthropocene: the EAT–Lancet Commission on healthy diets from sustainable food systems. *Lancet*, **393**(10170), 31788– 31784, doi:10.1016/S0140-6736.
- Williams, K., et al., 2013: Retrofitting England's suburbs to adapt to climate change. *Build. Res. Inf.*, **41**(5), 517–531, doi:10.1080/09613218.2013.8088 93.
- Williams, P.D., 2016: Transatlantic flight times and climate change. *Environ. Res. Lett.*, **11**(2), doi:10.1088/1748-9326/11/2/024008.
- Williams, P.D. and M.M. Joshi, 2013: Intensification of winter transatlantic aviation turbulence in response to climate change. *Nat. Clim. Change*, 3(7), 644–648, doi:10.1038/nclimate1866.
- Williges, K., R. Mechler, P. Bowyer and J. Balkovic, 2017: Towards an assessment of adaptive capacity of the European agricultural sector to droughts. *Clim. Serv.*, 7, 47–63, doi:10.1016/j.cliser.2016.10.003.
- Willner, S.N., C. Otto and A. Levermann, 2018: Global economic response to river floods. *Nat. Clim. Change*, 8(7), 594–598, doi:10.1038/s41558-018-0173-2.
- Wilson, R.S., A. Herziger, M. Hamilton and J.S. Brooks, 2020: From incremental to transformative adaptation in individual responses to climate-exacerbated hazards. *Nat. Clim. Change*, **10**(3), 200–208, doi:10.1038/s41558-020-0691-6.
- Wimmer, F., et al., 2014: Modelling the effects of cross-sectoral water allocation schemes in Europe. *Clim. Change*, **128**(3-4), 229–244, doi:10.1007/s10584-014-1161-9.
- WindEuropeBusinessIntelligence, 2019: Offshore Wind in Europe Key Trends and Statistics 2018. Key trends and statistics, WindEurope, Brussels, https://windeurope.org/wp-content/uploads/files/about-wind/statistics/ WindEurope-Annual-Offshore-Statistics-2018.pdf. Accessed 2021 (40 pp).
- Winsemius, H.C., et al., 2018: Disaster risk, climate change, and poverty: assessing the global exposure of poor people to floods and droughts. *Envir. Dev. Econ.*, **23**(3), 328–348, doi:10.1017/S1355770X17000444.
- Wiréhn, L., 2018: Nordic agriculture under climate change: a systematic review of challenges, opportunities and adaptation strategies for crop production. *Land Use Policy*, **77**, 63–74, doi:10.1016/j.landusepol.2018.04.059.
- Wohland, J., M. Reyers, J. Weber and D. Witthaut, 2017: More homogeneous wind conditions under strong climate change decrease the potential for inter-state balancing of electricity in Europe. *Earth Syst. Dyn.*, 8(4), 1047– 1060, doi:10.5194/esd-8-1047-2017.
- Wójcik, O.P., et al., 2013: Personal protective equipment, hygiene behaviours and occupational risk of illness after July 2011 flood in Copenhagen, Denmark. *Epidemiol. Infect.*, **141**(8), 1756–1763, doi:10.1017/s0950268812002038.

- Wolf, T., et al., 2014: Protecting health from climate change in the WHO European region. Int. J. Environ. Res. Public Health, 11(6), 6265–6280.
- Woolway, R.I., et al., 2017: Warming of Central European lakes and their response to the 1980s climate regime shift. *Clim. Change*, **142**(3), 505–520, doi:10.1007/s10584-017-1966-4.
- World Bank, 2020: World Development Indicators. https://databank.worldbank. org/indicator/NY.GDP.PCAP.CD/1ff4a498/Popular-Indicators#. Accessed 2020.
- Botzen, W.J.W., et al., 2019: Integrated disaster risk management and adaptation. In: Loss and Damage from Climate Change: Concepts, Methods and Policy Options [Mechler, R., L.M. Bouwer, T. Schinko, S. Surminski and J. Linnerooth-Bayer(eds.)]. Springer International Publishing, Cham, pp. 287– 315. ISBN 978-3319720265.
- Wu, C., et al., 2018: Contrasting responses of autumn-leaf senescence to daytime and night-time warming. *Nat. Clim. Change*, 8(12), 1092–1096, doi:10.1038/s41558-018-0346-z.
- Wu, M., et al., 2015: Sensitivity of burned area in Europe to climate change, atmospheric CO2 levels, and demography: a comparison of two firevegetation models. *J. Geophys. Res. Biogeosci.*, **120**(11), 2256–2272, doi:10.1002/2015JG003036.
- Wyżga, B., et al., 2018: Comprehensive approach to the reduction of river flood risk: case study of the Upper Vistula Basin. *Sci. Total Environ.*, 631–632, 1251–1267, doi:10.1016/j.scitotenv.2018.03.015.
- Xi, Y., S. Peng, P. Ciais and Y. Chen, 2021: Future impacts of climate change on inland Ramsar wetlands. *Nat. Clim. Change*, **11**(1), 45–51, doi:10.1038/ s41558-020-00942-2.
- Xu, C., et al., 2019: Increasing impacts of extreme droughts on vegetation productivity under climate change. *Nat. Clim. Change*, 9(12), 948–953, doi:10.1038/s41558-019-0630-6.
- Yakubovich, A.N. and I. A. Yakubovich, 2018: Analysis of the multidimensional impact of climate change on the operation safety of the road network of the permafrost zone of Russia. *Intell. Innov. Invest.*, 3, 77–83.
- Yazar, M., et al., 2019: From urban sustainability transformations to green gentrification: urban renewal in Gaziosmanpaşa, Istanbul. *Clim. Change*, doi:10.1007/s10584-019-02509-3.
- Yokohata, T., et al., 2019: Visualizing the interconnections among climate risks. *Earths Future*, **7**(2), 85–100, doi:10.1029/2018ef000945.
- Yousefpour, R., et al., 2018: Realizing mitigation efficiency of European commercial forests by climate smart forestry. *Sci. Rep.*, 8(1), 345, doi:10.1038/ s41598-017-18778-w.
- Yu, J., P. Berry, B.P. Guillod and T. Hickler, 2021: Climate change impacts on the future of forests in Great Britain. *Front. Environ. Sci.*, 9(83), doi:10.3389/ fenvs.2021.640530.
- Yun, J., et al., 2016: Association between the ambient temperature and the occurrence of human Salmonella and Campylobacter infections. *Sci. Rep.*, 6, doi:10.1038/srep28442.
- Zakharov, A.I. and R.B. Sharipova, 2017: Agro climate potential and basic problems of influence of climate changes on agricultural crop production in Ulyanovsk region. Вестник Ульяновской Государственной Сельскохозяйственной Академии, **1**(37), 25–30, doi:10.18286/1816-4501-2017-1-25-30.
- Zanchettin, D., et al., 2021: Sea-level rise in Venice: historic and future trends. *Nat. Hazards Earth Syst. Sci.*, **21**, 2643–2678, doi:10.5194/nhess-21-2643-2021.
- Zandvoort, M., et al., 2017:Adaptation pathways in planning for uncertain climate change: applications in Portugal, the Czech Republic and the Netherlands. *Environ. Sci. Policy*, **78**, 18–26, doi:10.1016/j.envsci.2017.08.017.
- Zattara, E.E. and M. A. Aizen, 2020: Worldwide occurrence records reflect a global decline in bee species richness. *bioRxiv*, 869784–869784, doi:10.1101/869784.
- Zellweger, F., et al., 2020: Forest microclimate dynamics drive plant responses to warming. *Science*, **368**(6492), 772, doi:10.1126/science.aba6880.
- Zhao, C., et al., 2017: Temperature increase reduces global yields of major crops in four independent estimates. *Proc. Natl. Acad. Sci.*, **114**(35), 9326–9331, doi:10.1073/pnas.1701762114.

- Zickgraf, C., 2018: Immobility. In: Routledge Handbook of Environmental Displacement and Migration [McLeman, R. and F. Gemenne(eds.)]. Routledge, London, pp. 71–84.
- Ziello, C., et al., 2012: Changes to airborne pollen counts across europe. *PLoS ONE*, **7**(4), doi:10.1371/journal.pone.0034076.
- Zölch, T., L. Henze, P. Keilholz and S. Pauleit, 2017: Regulating urban surface runoff through nature-based solutions – an assessment at the micro-scale. *Environ. Res.*, **157**, 135–144, doi:10.1016/j.envres.2017.05.023.
- Zscheischler, J. and S.I. Seneviratne, 2017: Dependence of drivers affects risks associated with compound events. *Sci. Adv.*, **3**(6), e1700263, doi:10.1126/ sciadv.1700263.
- Zscheischler, J., et al., 2018: Future climate risk from compound events. *Nat. Clim. Change*, **8**(6), 469–477, doi:10.1038/s41558-018-0156-3.
- Zubizarreta-Gerendiain, A., T. Pukkala and H. Peltola, 2017: Effects of wind damage on the optimal management of boreal forests under current and changing climatic conditions. *Can. J. For. Res.*, **47**(2), 246–256, doi:10.1139/ cjfr-2016-0226.
- Zupan, M., et al., 2018a: How good is your marine protected area at curbing threats? *Biol. Conserv.*, 221, 237–245, doi:10.1016/j.biocon.2018.03.013.
- Zupan, M., et al., 2018b: Marine partially protected areas: drivers of ecological effectiveness. Front. Ecol. Environ., 16(7), 381–387, doi:10.1002/fee.1934.
- Župarić-Iljić, D., 2017: Environmental Change and Involuntary Migration: Environmental Vulnerability and Displacement Caused by the 2014 Flooding in South-Eastern Europe. In: *Ecology and Justice: Contributions from the Margins*. [Mladen, D. (ed.)]. Institute for Political Ecology, Zagreb, pp. 137– 164.