# **RENEWABLES 2024 GLOBAL STATUS REPORT**

# ENERGY SYSTEMS AND INFRASTRUCTURE



# REN21 MEMBERS

# **GOVERNMENTS**

Australia Austria Brazil Denmark Dominican Republic Georgia Germany India Republic of Korea Mexico Morocco Norway Panama Río Negro Province, Argentina South Africa South Australia State, Australia Spain United Arab Emirates United States Zimbabwe

# PRESIDENT

Arthouros Zervos

# EXECUTIVE DIRECTOR

Rana Adib

# SCIENCE AND ACADEMIA

AEE – Institute for Sustainable Technologies (AEE-INTEC)

Council on Energy, Environment and Water (CEEW)

Fundación Bariloche (FB)

International Institute for Applied Systems Analysis (IIASA)

International Solar Energy Society (ISES)

National Renewable Energy Laboratory (NREL)

National Research University Higher School of Economics Russia (HSE)

South African National Energy Development Institute (SANEDI)

The Energy and Resources Institute (TERI)

University of Technology – Institute for Sustainable Futures (UTS)

World Resources Institute (WRI)

# MEMBERS AT LARGE

Michael Eckhart Rabia Ferroukhi David Hales Kirsty Hamilton Peter Rae

# INTER-GOVERNMENTAL ORGANISATIONS

Asia Pacific Energy Research Centre (APERC)

Asian Development Bank (ADB)

ECOWAS Centre for Renewable Energy and Energy Efficiency (ECREEE)

Electric Power Council of the Commonwealth of Independent States (Executive Committee) (EPC)

European Commission (EC)

Global Environment Facility (GEF)

International Energy Agency (IEA)

International Renewable Energy Agency (IRENA)

Islamic Development Bank (IsDB)

Latin American Energy Organization (OLADE)

Regional Center for Renewable Energy and Energy Efficiency (RCREEE)

United Nations Development Programme (UNDP)

United Nations Environment Programme (UNEP)

United Nations Industrial **Development Organization** (UNIDO)

World Bank (WB)

# INDUSTRY ASSOCIATIONS

Africa Minigrid Developers Association (AMDA) Alliance for Rural Electrification (ARE) American Council on Renewable Energy (ACORE) Asia Pacific Urban Energy Association (APUEA) Associação Lusófona de Energias Renováveis (ALER) Chinese Renewable Energy Industries Association (CREIA) Clean Energy Council (CEC) Euroheat & Power (EHP)

European Heat Pump Association (EHPA) European Renewable Energies Federation (EREF) Global Off-Grid Lighting Association (GOGLA) Global Solar Council (GSC) Global Wind Energy Council (GWEC) Green Hydrogen Organisation (GH<sub>2</sub>) Indian Renewable Energy Federation (IREF) International Geothermal Association (IGA) International Hydropower Association (IHA) International Union of Railways/Union Internationale des Chemins de Fer (UIC)

Long Duration Energy Storage Council (LDES) Portuguese Renewable Energy Association (APREN) RE100/Climate Group (RE100) RES4Africa Foundation (RES4Africa) Solar Heat Europe (SHE) SolarPower Europe (SPE) Union Internationale des Transports Publics (UITP) World Bioenergy Association (WBA) World Biogas Association World Wind Energy Association (WWEA)

# NON-GOVERNMENTAL ORGANISATIONS

| 350.org                                |
|--|
| African Association for Rural          |
| Electrification (Club-ER)              |
| Asociación Ivy                         |
| CDP                                    |
| Clean Cooking Alliance (CCA)           |
| Climate Action Network International   |
| (CAN-I)                                |
| Coalition de Ciudades Capitales de las |
| Americas (CC35)                        |
| Collaborative Labeling and Appliance   |
| Standards Program (CLASP)              |
| Energy Cities                          |
| European Youth Energy Network (EYEN)   |
| Fundación Renovables (FER)             |
| Global Forum on Sustainable Energy     |
| (GFSE)                                 |

Global Women's Network for the Energy Transition (GWNET) Green Economy Coalition (GEC) Greenpeace International ICLEI – Local Governments for Sustainability Institute for Sustainable Energy Policies (ISEP) International Electrotechnical Commission (IEC) International Institute for Sustainable Development (IISD) Jeune Volontaires pour l'Environnement (JVE) Mali Folkecenter (MFC) Power for All Power Shift Africa

Renewable Energy and Energy Efficiency Partnership (REEEP) Renewable Energy Institute (REI) Renewables Grid Initiative (RGI) SLOCAT Partnership on Sustainable, Low Carbon Transport (SLOCAT) Solar Cookers International (SCI) Solutions for Our Climate (SFOC) Sustainable Energy Africa (SEA) Sustainable Energy for All (SEforALL) The Global 100% Renewable Energy Platform (Global 100%RE) Women Engage for a Common Future (WECF) World Council for Renewable Energy (WCRE) World Future Council (WFC) World Wide Fund for Nature (WWF)







# FOREWORD

Renewable energy generation is part of a broader energy system that relies on specific infrastructure to ensure energy flows efficiently from generation to consumption. Shifting to renewables demands urgent attention to this system, requiring us to rethink how we operate transmission and distribution infrastructure, manage flexibility and storage, and link the power sector with end-use sectors like transport and heating.

We must address these issues to accelerate the deployment of crucial infrastructure and technologies, secure investment, resolve existing and future bottlenecks and plan energy infrastructure to avoid resource overuse and environmental impacts. Doing so will ensure the system meets citizens' energy needs, increasing societal support for the transition.

Addressing misinformation about renewables-based power grids' ability to ensure a 24/7 electricity supply is equally important. Integrating high shares of renewables in power grids is possible, and technical solutions exist. Several countries have reached 100% renewables in the daily operation of their electricity systems, and 12 countries have successfully integrated up to 67% of variable renewables on a yearly average. However, achieving this requires forward thinking, political vision, integrated planning and substantial upfront investments.

This fourth module of the Global Status Report 2024 - Energy Systems and Infrastructure - covers recent trends and developments in policies, deployment and technological advances related to grid capacity and stability, curtailment of renewables, regional interconnections, energy storage, demand-side management and sector coupling.

As we celebrate recent commitments to renewable energy deployment and assess the road ahead, we must ensure durable policy frameworks and unlock the necessary investments. Recognising the central role of energy infrastructure and integrated cross-sectoral planning while tracking global and regional developments is crucial.

I want to thank the REN21 team, authors, special advisers, contributors and the entire REN21 community for their expertise and time in producing this module. I trust that this module will provide the insights needed to empower policymakers, industry leaders and stakeholders to fast-track the energy transition with renewables.

Sincerely,

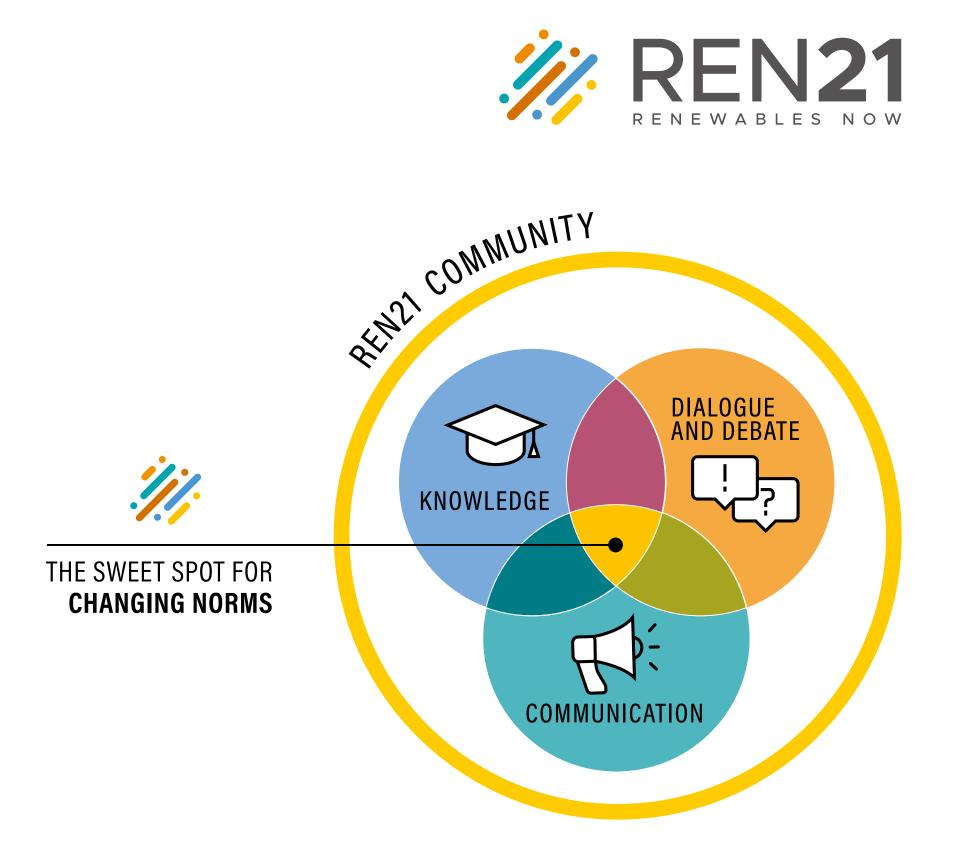
**Rana Adib Executive Director, REN21** 











# **RENEWABLE ENERGY POLICY NETWORK** FOR THE 21<sup>st</sup> CENTURY

REN21 is unique. It is the only global, multi-stakeholder network dedicated to renewables.

We create an enabling environment to support renewable energy uptake. Together, we build knowledge, shape dialogue and debate, and communicate this information to strategically drive the deep transformations needed to make renewables the norm.

Shifting to renewables is more than a fuel switch; it requires engaging with market players and society at large. **REN21 works in close co-operation with its community**, providing a platform for all stakeholders to engage and collaborate.

Through these collective efforts, REN21 builds bridges and amplifies positive and sustainable energy solutions. Our goal: enable decision makers to make the shift to renewable energy happen – now.







# **20 YEARS OF REN21**

This year marks two decades since the inception of REN21 – an opportunity to celebrate 20 years of instrumental contributions to the advancement, shaping and understanding of renewable energy worldwide. Established in 2004, REN21 emerged from the collective vision of global pioneers who convened to call for accelerated commitments towards renewable energy adoption. For two decades, REN21 has been pivotal in elevating renewables to the forefront of global agendas for leaders and decision makers across all stakeholder groups, enabling knowledge exchange, dialogue and debate about the global transition to renewables.

The 20th-anniversary celebration of REN21 is also the occasion to acknowledge REN21's flagship knowledge product, the Renewables Global Status Report (GSR). Since the GSR's first release in 2005, REN21 has published 18 editions of the report, crafted annually with the most up-to-date insights, facts and stories from thousands of contributors spanning diverse regions and sectors. The GSR has been central to fulfilling REN21's mission, becoming a reference for many and positioning REN21 as the global trusted voice on renewables.



# **20 YEARS OF CROWD-SOURCED, CROWD-OWNED KNOWLEDGE AND DATA**

REN21's data and knowledge collection method is unique, drawing upon the organisation's global multi-stakeholder community of experts. Contributors from across the globe are invited to submit data, insights and stories on annual developments in renewable energy technologies, market trends, policies and local perspectives, resulting in a comprehensive and diverse dataset. REN21 performs rigorous data validation and fact-checking throughout the development of the GSR, ensuring accuracy and reliability.

Validation of the data is a collaborative and transparent process conducted through open peer reviews. Collectively, hundreds of experts contribute to making the GSR one of the most authoritative and comprehensive publications in the field of renewables. Alongside its wealth of key facts and figures, the GSR is openly accessible, fostering a shared language that shapes the sectoral, regional and global debate on the energy transition.







Supported by:



Federal Ministry for Economic Affairs and Climate Action

Federal Ministry for Economic Cooperation and Development

on the basis of a decision by the German Bundestag

This report was commissioned by REN21 and produced in collaboration with a global network of research partners. Financing was provided by the German Federal Ministry for Economic Cooperation and Development (BMZ) and the German Federal Ministry for Economic Affairs and Climate Action (BMWK).

A large share of the research for this report was conducted on a voluntary basis.

# **RENEWABLES GLOBAL STATUS REPORT** 2024 COLLECTION

Since 2005, REN21's Renewables Global Status Report has spotlighted ongoing developments and emerging trends that shape the future of renewables. It is a collaborative effort involving hundreds of experts. Structured as a collection of five publications, this year's 19th edition of the GSR reflects key trends in global energy.

In addition to presenting the latest developments in renewable energy systems and infrastructure, the GSR provides a global overview of the renewables landscape and dives into different energy demand sectors, with dedicated modules on buildings, industry, transport and agriculture. The collection further includes a publication on renewable energy supply as well as a publication on renewables for economic and social value creation, acknowledging the key benefits of renewables for economies and societies. Collectively, these five publications offer readers a systemic global overview of the current uptake of renewables.



















# ACKNOWLEDGEMENTS

# **REN21 DATA AND KNOWLEDGE TEAM**

Jad Baba Ana Díaz Vidal Erin Hampton Janne Luise Piper Andrea Wainer Glen Wright Hend Yaqoob

# **SPECIAL ADVISERS**

Janet L. Sawin Freyr Sverrisson

# **CHAPTER AUTHORS**

Karsten Burges Hind Couzin Kristin Seyboth

# LEAD TOPICAL CONTRIBUTORS

Akram Al-Mohammadi Yasmine Arsalane Amer Barghouth Ruud Kempener Maged Mahmoud Ana Rovzar

# **RESEARCH AND PROJECT SUPPORT**

Nicolas Achury Talia Contreras-Tapia

# **EDITING, DESIGN AND LAYOUT**

Lisa Mastny (Editor) weeks.de Werbeagentur GmbH (Design)

# **PRODUCTION AND COMMUNICATION**

REN21 Secretariat, Paris, France

# **DISCLAIMER:**

REN21 releases issue papers and reports to emphasise the importance of renewable energy and to generate discussion on issues central to the promotion of renewable energy. While REN21 papers and reports have benefited from the considerations and input from the REN21 community, they do not necessarily represent a consensus among network participants on any given point. Although the information given in this report is the best available to the authors at the time, REN21 and its participants cannot be held liable for its accuracy and correctness.

The designations employed and the presentation of material in the maps in this report do not imply the expression of any opinion whatsoever concerning the legal status of any region, country, territory, city or area or of its authorities, and is without prejudice to the status of or sovereignty over any territory, to the delimitation of international frontiers or boundaries and to the name of any territory, city or area.



For further details and access to the report, references and endnotes, visit www.ren21.net/gsr-2024


# **REPORT CITATION**

REN21. 2024. Renewables in Energy Systems & Infrastructure (Paris: REN21 Secretariat).

ISBN 978-3-948393-17-5

Comments and questions are welcome and can be sent to gsr@ren21.net.







# ACKNOWLEDGEMENTS

# **OTHER CONTRIBUTORS**

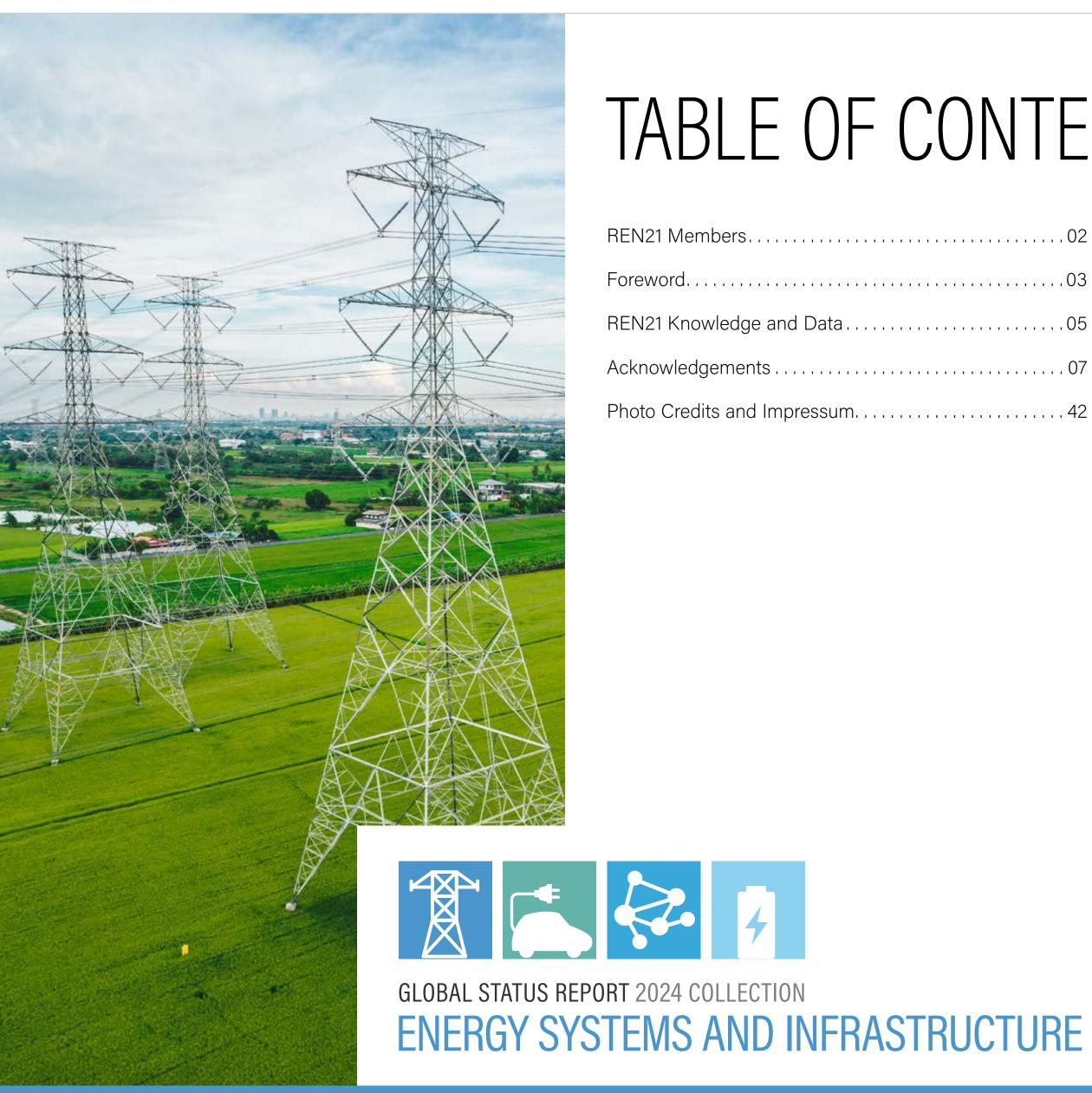
Mohammed Abdalghafoor (Sustainable Development Solutions Network); Hassan Aboughalma (Georenco); Mahmoud Abou Elenen (GE Vernova); Damilola Adeyanju (Climate Group); Sanchit Saran Agarwal (The Energy and Resources Institute – TERI); Mohammad Ahmad (National Biotechnology Research and Development Agency); Alsamaoal Almoustafa (Syrian Atomic Energy Commission); Sami Alnabulsi (Independent Consultant); Nana Serwaa Antwi (Polytechnic University of Milan); Patrick Atouda Beyala (SOAS University of London); Firas Balasmeh (FB Group); Avrojyoti Barua (Asian Institute of Technology); Pablo Benalcazar (Polish Academy of Sciences); Padmasai Lakshmi Bhamidipati (UNEP Copenhagen Climate Centre); Mridul Bhatia (Green Hydrogen Organisation); Wemogar Elijah Borweh (University of Liberia); Elina Bosch (Becquerel Institute); Ayat-Allah Bouramdane (International University of Rabat); Alan Bravo (SP Global); Gonzalo Bravo (Fundación Bariloche); Thailys Campos Magalhães (Women in Cleantech and Sustainability); Milan Chen (Iberdrola Taiwan); Sreenivas Chigullapalli (India Climate Collaborative); Karim Choukri (University of Hassan II of Casablanca); Suani Coelho (Independent Consultant); Esmeralda Colombo (European Institute on Economics and the Environment); Evaldo Costa (University Institute of Lisbon – ISCTE); Nour El Houda Daas (Deutsche Gesellschaft für Internationale Zusammenarbeit – GIZ); Laura El-Katiri (IRENA); Williams S. Ebhota (Durban University of Technology); Thomas Fees (Inti Tech Solar); Eduardo García (ENERGY-W); Luis Daniel García Zúñiga (Independent Consultant); Karim Guernouti (Renewable Energy Development Centre – CDER); Nelson Hernández (Independent Consultant); Gabriela Hernández-Luna (Autonomous University of the State of Morelos); Rainer Hinrichs-Rahlwes (European Renewable Energies Federation); Catharina Horn (NOW GmbH); Mandy Hupfer (German Federal Ministry for Economic Cooperation and Development); Soe Htike Aung (Independent Consultant); Alok Jain (Trans-Consult Ltd.); Pan Jiahua (Beijing University of Technology); Tarek Safwat Kabel (University of Sadat City); Christos Kalyvas (University of Hertfordshire); Kamil Kaygusuz (Karadeniz Technical University); Ånund Killingtveit (Norwegian University of Science and Technology); Deepak Kumar (State University of New York at Albany); Bharadwaj Kummamuru (World Bioenergy Association); Andrew Lawrence (University of the Witwatersrand); Maliya Lazli (United Nations Environment Programme); Alejandra Leon (World Bioenergy Association); Kevin Li (CarbonCare InnoLab); Nkweauseh Reginald Longfor (Sophia University); Josh Loughman (Climate Interactive); Detlef Loy (Loy Energy Consulting); Evi Makri (National Technical University of Athens); Jaideep N. Malaviya (Malaviya Solar Energy Consultancy); Celia Martinez (United Nations Environment Programme) Celia Martinez (United Nations Environment Programme); Jonathan Mhango (Independent Consultant); Leopoldo Micò (Solar Heat Europe / ESTIF); Golnoosh Mir Moghtadaei (Enertime); Pradeep Monga (World Biogas Association); Sabatha Mthwecu (Solar Rais); Abubakar Musa Magaga (Nigerian Institute of Transport Technology); Namiz Musafer (Integrated Development Association); Emmanuel Bernard Muzingwani (UNDP); Jesse Nyokabi (Quaise Energy Africa); Cynthia Omondi (Kenyatta University); Karim Ouamane (Independent Consultant); Olivier Ouellette (Natural Resources Canada); Lebeau Pemha (International Association for Partnership and Emergence in Africa – AIPEA); Lotta Pirttimaa (Ocean Energy Europe); Ramesh Poluru (The INCLEN Trust International); Gabriela Prata Dias (United Nations Environment Programme); Josep Puig i Boix (Eurosolar); Pallav Purohit (IIASA); Swasti Raizada (IISD); Bard Rama (Independent Consultant); Munira Raji (University of Plymouth); Shayan Razaghy (SunEdge Technology Inc.); Madan B. Regmi (United Nations); Christoph Richter (Solarway SLNE); Sara Rosen (Solar Cookers International); Heather Rosmarin (InterAmerican Clean Energy Institute); Emy Aditya Pramita Sari (ASEAN); Sanchit Saran Agarwal (TERI); Romanas Savickas (United Nations Environment Programme – Copenhagen Climate Centre); Ali Shahhoseini (Qazvin Islamic Azad University); Wilson Sierra (Ministry of Industry, Energy and Mining of Uruguay); Mweetwa Mundia Sikamikami (TiBE); Aretina Stefani (University of Groningen); Boris Stein (Independent Consultant); Costanza Strinati (Climate Policy Initiative); Abubakar Ibrahim Suleiman (Edinburgh Napier University); Richard Thonig (Helmholtz Centre Potsdam); Marie Blanche Ting (UNEP); Quang TranVan (pvpower.vn); Kelly Trumbull (The Nature Conservancy); Galyna Trypolska (Institute for Economics and Forecasting, National Academy of Science of Ukraine); Ioannis Tsipouridis (Meru University of Science and Technology); Rahul Urs (Khalifa University); Rodrigo Valdovinos (Institute of the Environment, University of Santiago); Walter Vergara (Climate Institute); Nematullah Wafa (CGN Europe Energy); Amin Yahya-Khotbehsara (Qazvin Islamic Azad University); Peter Yang (Case Western Reserve University); Hameedullah Zaheb (Kabul University)











# TABLE OF CONTENTS

| REN21 Members               | • |
|-----------------------------|---|
| Foreword                    |   |
| REN21 Knowledge and Data    |   |
| Acknowledgements            |   |
| Photo Credits and Impressum |   |


| 02 | MODULE <b>OVERVIEW</b> 11       |
|----|---------------------------------|
| 05 | ELECTRICITY <b>GRIDS</b> 15     |
| 07 | ENERGY STORAGE 25               |
|    | SECTOR COUPLING 29              |
|    | CHALLENGES AND<br>OPPORTUNITIES |











# FIGURES

| Figure 1: | Top Countries for Share of Variable<br>Renewable Electricity Generation, and<br>Maximum Daily Penetration, 2023      |
|-----------|--|
| Figure 2: | Investment in Electricity Grid Infrastructure by Major Country/Region, 2022 and 2023 17                              |
| Figure 3: | Utility-Scale Storage Capacity, by Type and Region, 2022 and 2023  |
| Figure 4: | National and Sub-National Targets,<br>Policies and Fiscal/Financial Incentives<br>for Renewable Energy Storage, 2023 |
| Figure 5: | Investment in Battery Storage by<br>Major Country/Region, 2022 and 2023  |
| Figure 6: | National and Sub-National Targets and<br>Policies for Electric Vehicle Charging<br>Infrastructure, 2023              |
| Figure 7: | Hydrogen Targets and Policies in   |

# **TABLES**

- Networked Capacity of Selected VPP Table 1. Operators Worldwide, as of Late 2023 ..... 23
- . . . 12
- . . 17
- **SIDEBARS**
- Sidebar 1. Reducing the Use of SF6 Gas to Improve the Climate Footprint of Power Grids ..... 18
- . . 27

# **SNAPSHOTS**

# **Europe:**

# **South-East Asia:**

Harnessing Cross-Border Synergies: The Lao PDR-Thailand-Malaysia-Singapore Power Integration 

<u>///</u>-BOXES

**Box 1:** Countries with High Shares of Variable Box 2: Reasons for the Dispatch Down of 



# LINKS TO MICROSITE


- → Energy Units and Conversion Factors
- → Data Collection and Validation
- → Methodological Notes
- → Glossary
- → List of Abbreviations

Reference Tables can be accessed through the GSR 2024 Energy Systems & Infrastructure Data Pack at

→ http://www.ren21.net/gsr2024-data-pack/systems









**REN21** RENEWABLES 2024 GLOBAL STATUS REPORT - RENEWABLES IN ENERGY SYSTEMS & INFRASTRUCTURE

# MODULE **OVERVIEW**

This module explores the status and recent trends of some of the building blocks of the energy system, as well as technology advancements that are enabling the integration of higher shares of variable renewable electricity.



share of global electricity from variable renewables (wind and solar power)


1.5<sub>TW</sub>

renewable power projects in advanced stages of development or under review awaiting grid connection as of end-2022

maximum daily penetration of variable renewables in Denmark's electricity system

# **KEY FACTS**

- Global electricity demand increased 27% between 2013 and 2023, putting pressure on existing power grids. In many locations, distributed generation is growing faster than grid capacity.
- Utility-scale battery storage grew 120% in 2023.
- Pumped storage remains the most common solution for large-scale utility storage.
- Investment in hydrogen increased 203% in 2023 to reach USD 10.4 billion. The bulk of hydrogen production worldwide continues to come from fossil fuel sources.











Deployment of renewable energy technologies has increased sharply in the past two decades – particularly in the power sector, driven by the rapid expansion of solar photovoltaics (PV) and wind power.<sup>1</sup> The share of variable renewable energy (wind and solar) in power systems globally exceeded 13% in 2023, with much higher shares (up to 67%) in some countries.<sup>2</sup> ( $\rightarrow$  See *Box 1.*) As deployment grows, integrating variable energy sources to achieve high shares in utility grids remains a major challenge.

Existing transmission and distribution systems were developed alongside traditional centralised power generation facilities. This allowed for high shares of largescale, baseload energy generation (such as coal and nuclear power) while also including flexible generation sources (such as fossil gas and hydropower). Much more flexibility is needed to incorporate increasingly decentralised and variable renewable power resources, and to enable demand-side management.<sup>3</sup> Moreover, the overall growth in electricity demand<sup>i</sup> – up 27% globally between 2013 and 2023 - is putting pressure on existing power grids: in many locations, distributed generation is growing faster than grid capacity.<sup>4</sup>

Through integrated energy planning, countries and jurisdictions can assess the status of their energy systems, set objectives such as targets for decarbonisation and the deployment of renewables, and plan for the infrastructure needed to reach these goals.<sup>5</sup> Holistic energy planning includes all energy sectors, beyond power. Heat generation from renewable sources such as

# **BOX 1.** Countries with High Shares of Variable Renewable Power Generation

In 2023, several countries successfully relied on high shares of variable renewable power generation. Denmark led with 67% of its gross electricity from variable renewables (57% wind, 10% solar), and five other countries achieved shares above 40%: Lithuania (46% wind, 12% solar), Greece (22% wind, 19% solar), the Netherlands (24% wind, 17% solar), Spain (24% wind, 17% solar) and Portugal (29% wind, 10% solar). Uruguay (36% wind, 3% solar), Chile (12% wind, 19% solar) and Australia (12% wind, 17% solar) also have incorporated high shares of variable generation.  $(\rightarrow See Figure 1.)$ 

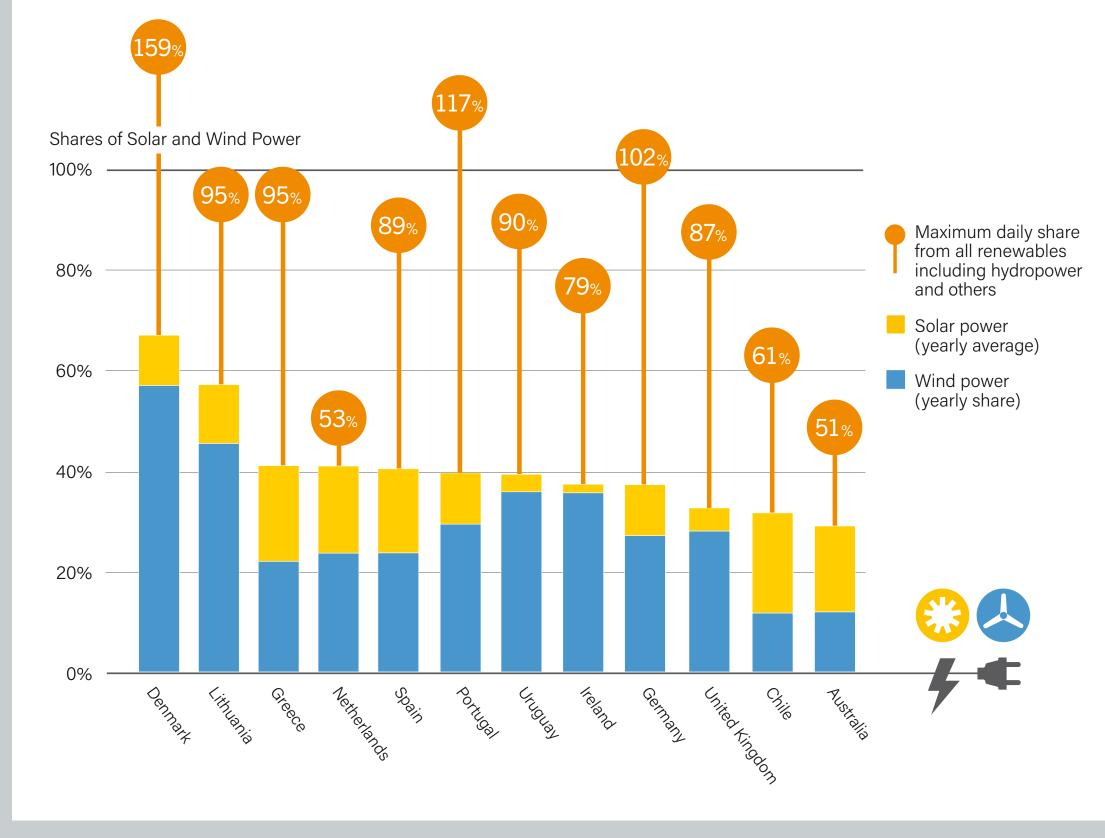




## FIGURE 1.

Top Countries for Share of Variable Renewable Electricity Generation, and Maximum Daily Penetration, 2023





Note: The figure shows the countries with the highest shares according to the best available data at the time of publication. Several smaller countries with low total generation are excluded from this list. For Chile and Uruguay, the maximum daily share is replaced by the average yearly renewable electricty share, as data were not available at the time of publication.

Source: See endnote 2 for this module.







i Key factors contributing to the rapid growth in electricity demand include: the ongoing electrification of end-use sectors (residential, transport and industry), improving economic outputs in both advanced and emerging economies, expansion of data centres and the increased demand for cooling in the face of extreme heat.

geothermal, solar thermal, bioenergy, and waste heat can be integrated into the overall design of energy systems.<sup>6</sup>  $(\rightarrow See Snapshot: Europe)$ . In the transport sector, an integrated approach can be taken through the use of renewable fuels, electrification, and a focus on demand reduction through active mobility (cycling and walking) and public transport. Integrated energy planning can reduce electricity demand, increase renewable energy uptake and alleviate pressure on power grids.<sup>7</sup>

Power system planning can include assessments of flexibility needs and integration across energy market segments (for example, considering developments in both generation and transmission), as well as across energy demand sectors that are rapidly electrifying, such as transport and buildings.<sup>8</sup>

Power networks carry all sources of electricity, regardless of the generation technology. However, optimising these networks makes it possible to effectively integrate higher shares of variable renewable energy, while coping with increased electricity generation and consumption. This requires optimising or expanding the existing transmission and distribution infrastructure, implementing forecasting methods and demand response measures (often through the use of digital technologies), using energy storage, and coupling electricity generation with other sectors.9

This module explores the status and recent trends of some of the building blocks of the energy system, as well as technology advancements that are enabling the integration of higher shares of variable renewable electricity.

**Grids** are the backbone of the electricity system, allowing power loads to flow from generation centres to points of consumption. Grid congestion occurs when the grid capacity is not sufficient to transport the power loads.<sup>10</sup> In many places around the world, the installed capacity of renewable power has grown faster than the network capacity. By the end of 2022, 1.5 terawatts of renewable power projects in advanced stages of development or under review globally were awaiting connection to grids.<sup>11</sup> The amount of renewable power generation that was "dispatched down" because of curtailment and system constraints also increased in 2023.<sup>12</sup>

During the year, several countries and regions - including

Together with the roll-out of smart meters to manage Argentina, Belgium, Brazil, Canada, the European Union (EU), demand-side flexibility, these technologies have India, Japan, the Netherlands, South Africa and the United been deemed effective for integrating growing shares States - announced significant investments and reforms of renewables and ensuring stable and efficient grid to enhance their **electricity grids**.<sup>13</sup> Global investment in operation.<sup>18</sup> Several policies also emerged in 2023 to power grid infrastructure reached USD 310.2 billion in promote the development of microgrids.<sup>19</sup> 2023, led by investments in the United States and China.<sup>14</sup> Utility-scale battery storage grew 120% in 2023 to **Regional interconnections** and market integration are reach 55.7 gigawatts (GW) globally.<sup>20</sup> The growth was crucial for grid reliability, flexibility and security of supply.<sup>15</sup> led by China, the United States, the United Kingdom, Ongoing interconnection projects in 2023 included Germany, and Ireland, while Australia, the Republic of the Lao PDR-Thailand-Malaysia-Singapore Power Korea and Japan also remained important markets in Integration Project (LTMS-PIP), the Celtic Interconnector 2023.21 between France and Ireland, the Italy-Greece sub-sea cable in Europe, the Egypt-Saudi Arabia electricity link in The world added 6.48 GW of pumped storage capacity the Middle East and North Africa region, the Zimbabwe, in 2023 - down 38% from the previous year's additions Zambia, Botswana, Namibia (ZiZaBoNa) and the – for a global total of 179 GW<sup>22</sup> Pumped storage remains Zambia-Tanzania-Kenya (ZTK) interconnectors in Africa, the most common solution for large-scale utility storage, the Andean Electrical Interconnection System (SINEA) being cost-effective in many regions.<sup>23</sup>

i Dispatch down occurs when the transmission system operator instructs a renewable power generator to produce less electricity than it is able to, or even to stop generation entirely.

**Module Overview** 

Energy Storage

Challenges and Opportunities

# Grid optimisation and expansion attracted

growing policy attention and investment in 2023.

the Regional and Energy Integration of the Southern Cone (SIESUR) in South America and several transmission line projects in the United States.<sup>16</sup>

Digitalisation for grid flexibility and

optimisation - including the use of virtual power plants (VPPs) and grid-enhancing technologies - continued to attract policy and market attention during the year.<sup>17</sup>

**Sector coupling** facilitates higher shares of renewables by providing the system flexibility required by variable renewables - for example, by linking the power sector with the heating and cooling sector (to meet thermal needs) and with the transport sector (to charge electric vehicles). Other applications, such as power-tohydrogen transformations, also are being explored.<sup>24</sup>

Renewable hydrogen continued to attract attention in 2023, with 7 countries announcing or revising their hydrogen strategies or roadmaps, bringing the total number of countries with strategies or roadmaps to 55.25 Investment in renewable hydrogen increased 203% to reach USD 10.4 billion (of which 84% was for electrolysers).<sup>26</sup>

The expansion of electric vehicle (EV) charging infrastructure is essential to support the growing electrification of the transport sector. However, it introduces new constraints and opportunities to consider in power network optimisation, such as increased uncertainty around power demand and load times, but also increased flexibility through targeted charging hours and bi-directional charging.<sup>27</sup> As of 2023, 20 jurisdictions (including the EU) had regulatory and fiscal and financial policies for EV charging infrastructure, up from 14 jurisdictions in 2022; meanwhile, 8 new jurisdictions introduced targets for the deployment of EV charging infrastructure, for a total of 33 jurisdictions having such targets.<sup>28</sup>

# **SNAPSHOT EUROPE**

# HARNESSING WASTE HEAT FROM DATA CENTRES

In 2022, data centres worldwide consumed around 460 terawatthours (TWh) of electricity – equivalent to 2% of the global total and more than the annual electricity consumption of France. In Ireland, data centres used 20% of the country's electricity supply in 2023, and this share could reach 70% by 2030. Around 40% of a data centre's total energy use is for cooling, and excess heat is released into the atmosphere through cooling towers or evaporative condensers, literally throwing this heat away.

Many data centres are installing renewables such as wind and solar power to power their facilities. However, finding ways to optimise and store large amounts of produced energy is key. Across Europe, many examples of recycling the heat from data centres have emerged. In 2010, the Finnish information technology company Academica installed a 2 megawatt (MW) data centre in the caves beneath Helsinki's Orthodox Uspenski Cathedral. In the Gronigen region of the Netherlands, a large data centre is connected to the district heating grid. Similarly, in Tallaght, Ireland, a district heating network was built to harness waste heat from an Amazon data centre to supply hot water. Waste heat from data centres is being used to heat sea water at a land-based lobster farm In Norway, to grow algae on-site in Germany and to supply the heat network of a hospital in Austria.


In the UK, a public swimming pool is heated by an on-site data centre, and up to 150 public swimming pools are exploring ways to recycle excess heat. In Scotland, the University of Edinburgh is recovering heat from its data centres to supply university buildings.

Challenges remain to scale such applications, as large data centres are often located in industrial zones outside of residential areas, potentially far from customers who might want to utilise the heat. Furthermore, to be useful for certain applications, the low-temperature heat that most data centres produce must be compressed into higher-grade heat, a process that can be prohibitively expensive. In some places, the waste heat from heavy industries such as smelting or incineration facilities is better suited for the district heating market.

Source: See endnote 6 for this module.

Data centres consumed

of the global electricity demand in 2022.









**X** REN**21** RENEWABLES 2024 GLOBAL STATUS REPORT - RENEWABLES IN ENERGY SYSTEMS & INFRASTRUCTURE

# THE REAL PROPERTY OF

# ELECTRICITY GRIDS

In 2023, power grids received increased attention from policy makers and investors to keep pace with surging renewable power generation and the rising number of interconnection requests.

| Module Overview             | Electricity Grids         | Energy Storage             | Sector Coupling       | Challer<br>and Oppor | 0     |
|-----------------------------|---------------------------|----------------------------|-----------------------|----------------------|-------|
| Dispatch Down of Renewables | Regional Interconnections | Grid-Enhancing Technologie | es Demand Flexibility | Virtual Power Plants | Micro |

310

billion USD global investment in grids in 2023

bincrease in grid investment in 2023

# **KEY FACTS**

- Most of the grid investment in 2023 was in the United States (USD 86.5 billion, or 27.9%) and China (USD 78.9 billion, or 25.4%), followed by Germany, Canada and India.
- In most emerging and developing countries, investment in electricity networks was hindered due to financial and affordability constraints.





# crogrids







In 2023, the world's power networks struggled to keep pace with the surging deployment of renewables and with increasing requests for grid connection. Queues of projects under development continued to grow. During the year, an estimated 1,500 GW of renewable energy projects in the late stages of development or under review were awaiting grid connection, and this figure doubles to an estimated 3,000 GW when projects in the earlier stages of development are also considered.<sup>29</sup>

In Viet Nam, the recent growth in solar PV capacity was not supported by adequate capacity in the country's transmission network. As a consequence, further PV capacity additions are expected to be limited to around 2.4 GW to 2030.<sup>30</sup> In the United States, due to connection procedures, it typically takes a project five years from the interconnection request to reach commercial operations.<sup>31</sup> Distribution networks also face challenges, including in Germany and the Netherlands, where networks are highly congested.<sup>32</sup>

In advanced economies such as in Europe or the United States, the planning, permitting and implementation of high-voltage and extra-high-voltage overhead lines at the transmission and sub-transmission level can take 10 years or more.<sup>33</sup> This is much longer than the typical periods required for implementing renewable generation facilities. Other factors contributing to long timelines for grid expansion projects are a lack of integrated planning, regulatory frameworks and funding; supply chain delays and technical difficulties; long permitting procedures and administrative understaffing; and stakeholder opposition.<sup>34</sup> In developing economies, access to finance and the high cost of capital remain key barriers.<sup>35</sup>

over a 13-year period to recapitalise funding for the Smart In 2023, the **EU** presented an electricity market reform that proposes a two-way Contract for Difference<sup>i</sup> mechanism for Renewables and Electrification Pathways Program.<sup>42</sup> In South America, Argentina approved a plan to expand all new investment in low-carbon<sup>ii</sup> electricity production<sup>iii,36</sup> the high-voltage electricity transmission system, and Within the market design reform, EU Member States are Brazil conducted auctions for the expansion of around required to assess their needs for power system flexibility 4,500 kilometres of power transmission.<sup>43</sup> - such as demand response and storage to support the integration of non-fossil energy sources - and to define Under its Green Energy Corridor scheme, India approved objectives to this aim.<sup>37</sup> The European Commission also the construction of an inter-state transmission system to presented a 14-point Action Plan for Grids that aims to evacuate the 13 GW of capacity generated at a large-scale address structural issues, enhance grid infrastructure, renewable energy project in Ladakh.<sup>44</sup> Japan developed support supply chain standardisation for grids, reduce an expansion plan in early 2024 to connect the capital city lengthy connection queues, and attract the estimated of Tokyo to the northern island of Hokkaido, as well as to USD 636 billion (EUR 584 billion) required in grid investment increase the transmission capacity between the western to reach the region's decarbonisation targets.<sup>38</sup>

The Netherlands developed a National Grid Congestion Action Programme that aims to speed investment and reduce connection queues through grid expansion and increased flexibility.<sup>39</sup> In **Belgium**, a construction permit was issued for the first artificial energy island (Princess Elisabeth Island), which will act as a central energy hub using high-voltage current technologies to connect offshore wind farms with the mainland grid and eventually with power networks in neighbouring countries.<sup>40</sup>

In the United States, the Department of Energy announced the Grid Resilience and Innovation Partnerships (GRIP) programme, which has awarded projects related to smart grid updates, adaptive networked microgrids, battery storage, flood mitigation of sub-stations, network capacity upgrades, and the hardening of existing transmission lines to increase their resilience to extreme weather events (focusing on disadvantaged communities).<sup>41</sup> Canada, in its 2023 budget, allocated USD 2.2 billion (CAD 3 billion)

| Module Overview             | Electricity Grids         | Energy Storage             | Sector Coupling      | Challer<br>and Oppor | U     |
|-----------------------------|---------------------------|----------------------------|----------------------|----------------------|-------|
| Dispatch Down of Renewables | Regional Interconnections | Grid-Enhancing Technologie | s Demand Flexibility | Virtual Power Plants | Micro |

regions of Kyushu and Chugoku 30% by 2030.45 In 2023, South Africa reviewed its Integrated Resource Plan, which prioritises further development of the transmission grid, among other measures.<sup>46</sup>

Global **investment** in power grid infrastructure<sup>iv</sup> increased 5.3% in 2023 to reach an estimated USD 310 billion.47 Most of this investment was in the United States (USD 86.5 billion, or 27.9%) and China (USD 78.9 billion, or 25.4%), followed by Germany, **Canada** and **India**.<sup>48</sup> ( $\rightarrow$  See Figure 2.) In most emerging and developing countries, in contrast, investment in electricity networks was hindered due to financial and affordability constraints.<sup>49</sup>



- This mechanism aims at creating a buffer between electricity markets that are heavily dependent on global fossil fuel prices, and consumer bills. Producers of renewable energy (excluding hydropower with reservoirs) receive payments if market prices fall below a certain level and pay back when prices exceed a certain level, ensuring revenue stability and encouraging investment in renewables. The reform was approved in May 2024.
- ii This includes wind, solar, geothermal, and hydro power (without reservoir) as well as nuclear energy.
- iii The proposal was approved in 2024.
- iv Data from BloombergNEF do not include a breakdown of grid infrastructure. It is assumed that this includes transmission and distribution grids.

ies

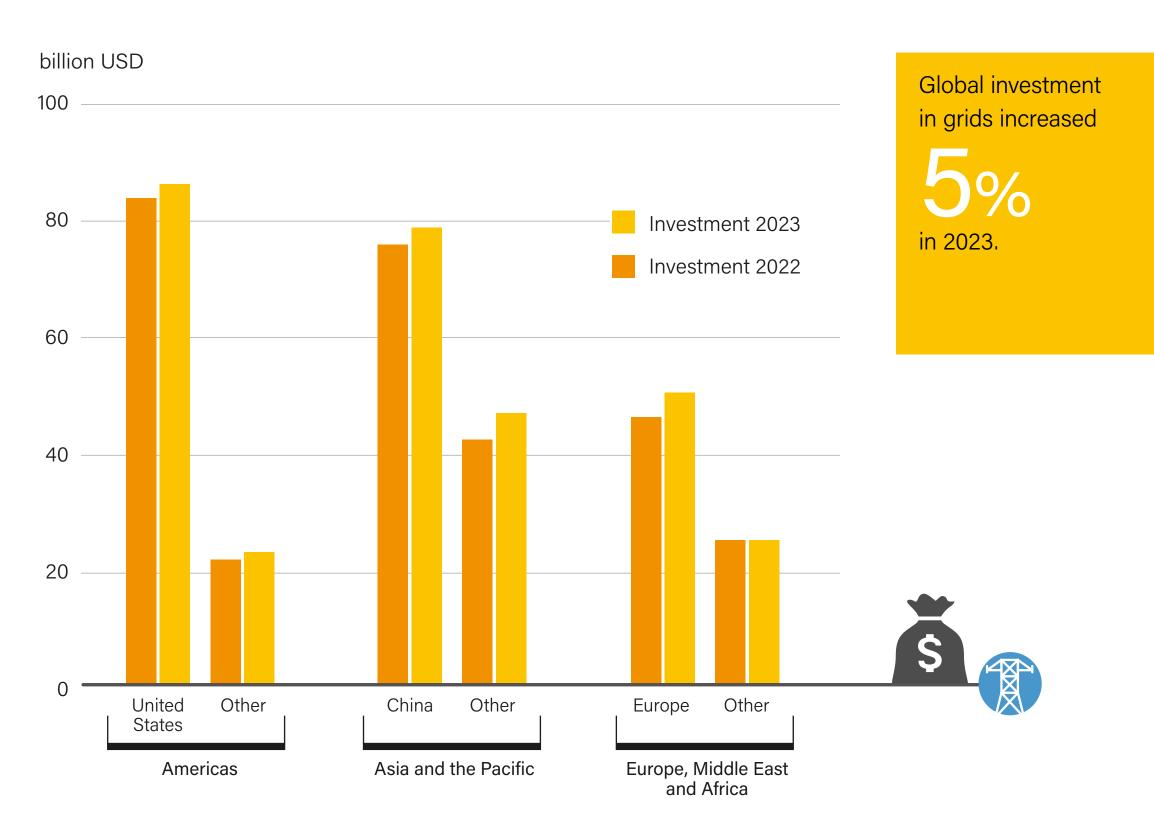
rogrids







FIGURE 2. Investment in Electricity Grid Infrastructure by Major Country/Region, 2022 and 2023



Source: See endnote 48 for this module.

| Module Overview             | Electricity Grids         | Energy Storage              | Sector Coupling    |                      | Challenges<br>and Opportunitie |  |
|-----------------------------|---------------------------|-----------------------------|--------------------|----------------------|--------------------------------|--|
| Dispatch Down of Renewables | Regional Interconnections | Grid-Enhancing Technologies | Demand Flexibility | Virtual Power Plants | Micro                          |  |

In the United States, the focus has been mainly on enhancing reliability and upgrading outdated infrastructure, with the GRIP programme receiving USD 3.9 billion in funding for grid modernisation.<sup>50</sup> In 2023, the budget of the US Department of Agriculture allocated USD 300 million to help rural electricity providers shift to clean energy, including through transmission updates and energy storage expansion.<sup>51</sup> California's independent system operator (CAISO) approved a USD 7.3 billion plan to build new highvoltage transmission lines.<sup>52</sup>

In China, grid investments continued to grow, particularly for ultra-high voltage transmission projects but also for upgrading the distribution network and digitalising grids.<sup>53</sup> In Europe, investment was focused on connecting offshore wind farms, modernising ageing infrastructure, and digitalising grids to allow for demandside load management, EV charging and electrification of industry.<sup>54</sup> Latvia allocated USD 53 million (EUR 49 million) towards modernising the electricity distribution grid by 2026 through a partnership with the Latvia Electricity Distribution Company.<sup>55</sup> Australia included in its 2022/2023 budget a USD 13.6 billion (AUD 20 billion) grant for upgrading and expanding the grid via the Rewiring the Nation Fund.<sup>56</sup>

Countries worldwide have focused on permitting processes to better respond to changing electricity generation patterns and to ease the connection queues affecting renewable energy projects. The EU's New Renewable Energy Directive, adopted in 2023, offers Member States the possibility to designate and develop "grid acceleration areas" – areas with high renewable energy potential and low environmental impacts – where permitting times would be reduced.<sup>57</sup> In the United Kingdom, the transmission system operator announced reforms to improve the connection queue backlog.<sup>58</sup>

In the United States, the government has outlined faster permitting as a priority.<sup>59</sup> The programme Renewable Energy Siting through Technical Engagement and Planning (R-STEP) aims to enhance the decision-making capacity and expertise of state and local governments around large-scale renewable energy planning, siting and permitting.<sup>60</sup> The new interconnection rules issued by the US Federal Energy Regulatory Commission aim to reduce backlogs for projects to connect to the transmission system.<sup>61</sup>

Other environmental aspects to consider in optimisation of power grids include the material substances used, such as insulating gases.<sup>62</sup> (-*Sidebar 1.*)



ies

rogrids

| n             | the |
|---------------|-----|
| ls            | and |
| $\rightarrow$ | See |



# **SIDEBAR 1.** Reducing the Use of SF<sub>6</sub> Gas to Improve the Climate Footprint of Power Grids

Power networks do not consist only of overhead lines and underground cables. Each connection in a transmission and distribution network includes switchgear, or metal-enclosed components such as switches and circuit breakers that conduct or interrupt the flow of electrical currents. For decades, switchgear has used sulphur hexafluoride (SF<sub>6</sub>) as an insulating gas. While SF<sub>6</sub> allows for the compact and cost-effective design of electrical assets, it is also the most potent greenhouse gas ever used on an industrial scale, with a global warming potential 25,200 times that of carbon dioxide. As atmospheric concentrations of SF<sub>6</sub> began to surge in the last century, the gas was targeted under the 1997 Kyoto Protocol and has since been banned and replaced in many applications. However, electrical switchgear has remained one of the few tolerated uses and is now among the major sources of SF<sub>6</sub> emissions.

Although substantial progress has been achieved in monitoring, reducing and managing leakages of SF<sub>6</sub> from network assets, leakages cannot be avoided completely. A complicating factor is that network assets have a long nominal life of 35 to 40 years and may remain in operation for 60 years or more. Because emissions are likely to occur during this period, policy initiatives aimed at replacing  $SF_6$  have been pursued for more than a decade.

Recently, in parts of the United States and Europe, such announcements have been translated to legally binding provisions prohibiting the use of SF<sub>6</sub> in new installations. The restrictions apply depending on voltage and current ratings: for medium-voltage switchgear, they apply starting in 2025 in California and 2026 in the EU, and for all voltage and current ratings, they apply starting in 2032 (EU) and 2033 (California).

In 2023, the G7 countries announced their commitment to phase out the use of SF<sub>6</sub> in new switchgear applications by 2024. Other countries (such as China and the Republic of Korea) also have implemented regulations to incrementally replace SF<sub>6</sub> with alternatives in new equipment.

As manufacturers have anticipated these changes, they have introduced alternatives or announced their discontinuation of SF<sub>6</sub> use. A growing range of SF<sub>6</sub>-free solutions is commercially available or in the prototyping stage. Manufacturers have an interest in scaling up production of new designs and, in the longer term, supporting design convergence to avoid parallel investment in different technologies. This may also affect markets that do not have legally binding restrictions.

The transition away from SF<sub>6</sub> presents an added challenge for network expansion, as the gas has long been the de facto standard. In adopting alternatives, companies must make strategic choices with consequences far beyond 2050. Many companies are reluctant to shift because the supply chain remains limited, and there is little long-term operational experience with SF<sub>6</sub>-free solutions. Initial investments in alternatives may be higher, and new design constraints may apply. Nevertheless, if the network industry wishes to take climate targets seriously, it must move away from SF<sub>6</sub>, in the EU, manufacturers and project developers of renewable generation technologies (such as wind energy converters or large solar PV plants) are immediately affected by the new regulations. Because these products and projects depend on the use of medium-voltage switchgear, SF<sub>6</sub>-free alternatives need to be applied in current designs.

Source: See endnote 62 for this module.

| Module Overview             | Electricity Grids         | Energy Storage             | Sector Coupling       | Challer<br>and Oppor | 0     |
|-----------------------------|---------------------------|----------------------------|-----------------------|----------------------|-------|
| Dispatch Down of Renewables | Regional Interconnections | Grid-Enhancing Technologie | es Demand Flexibility | Virtual Power Plants | Micro |

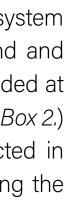
# **DISPATCH DOWN OF RENEWABLES**

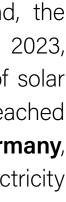
At the operational stage, renewable energy projects are affected by system constraints. In many countries, generation from variable renewables (wind and solar power) has increasingly been dispatched down - reduced or suspended at the request of system operators – to cope with system limitations.<sup>63</sup> ( $\rightarrow$  See Box 2.) While some level of temporary curtailment of renewables can be expected in a system that incorporates higher shares of variable generation, minimising the associated yield losses is a key objective of system optimisation.<sup>64</sup>

If the dispatch down of renewables occurs at times of high demand, the consequences can be significant. During a heat wave in Viet Nam in 2023, network congestion resulted in only 10.5 GW of the country's 20 GW of solar capacity being used on average at peak times.<sup>65</sup> In Japan, curtailment reached a record high of 1.76 TWh between April 2023 and March 2024.66 In Germany, curtailment measures reportedly led to an estimated loss of 19 TWh of electricity in 2023, up from 8 TWh in 2022.<sup>67</sup>













# **BOX 2.** Reasons for the Dispatch Down of Renewables

Dispatch down is the action of reducing or stopping energy generation in response to an instruction from the system operator. The reasons for such requests can be **curtailment** and **constraints**, and they relate to different limiting mechanisms.

**Constraints** are caused by insufficient transport capacity, resulting in network congestion. This may apply to distribution, sub-transmission or transmission networks. Weak sections of local networks may require constraints even at low overall penetration of variable renewable energy. These weak spots indicate a potential need for network optimisation. Additionally, significant shares of variable renewable capacity are connected to distribution and sub-transmission networks. This distributed generation is collected at the transmission level, and hence congestion may occur here.

Technologies that allow for dynamic adjustment of line ratings depending on climate conditions help to relax network limitations. During the last decade, those technologies became mature and have been applied successfully in various countries.

**Curtailment** is related to diverse operational limits of the power system. These limits may depend on the type of power generation facilities that compose the system (e.g., wind, solar, hydropower, coal) and how their technical characteristics can be used to maintain the stability of the system, considering factors such as frequency and voltage control. Such limits become relevant only at high levels of penetration of instantaneous non-synchronous electricity sources. So far, they are of minor relevance in large and interconnected power systems but more relevant for electrical islands. Reported dispatch down of renewables is mostly related to network congestion.

Generation from conventional power plants typically sets an upper limit to generation of variable renewable energy. These plants provide necessary ancillary system services on top of their electricity output. Experience shows that solar and wind power plants can provide ancillary services, for example using grid-forming converters and battery storage. With technology becoming mature and standardised, these barriers for the integration of renewables can be overcome.

Source: See endnote 63 for this module.

| Module Overview             | Electricity Grids                | Energy Storage              | Sector Coupling    | Challer<br>and Oppor | 0          |
|-----------------------------|----------------------------------|-----------------------------|--------------------|----------------------|------------|
| Dispatch Down of Renewables | <b>Regional Interconnections</b> | Grid-Enhancing Technologies | bemand Flexibility | Virtual Power Plants | Microgrids |

# **REGIONAL INTERCONNECTIONS**

Regional interconnections and market integration can help improve the reliability and security of grids and the quality of supply, while also enabling greater integration of renewable energy and demand-side resources. Sharing surplus power generation and balancing electricity supply and demand across regions can reduce the impact of disruptions and enable the efficient use of resources, supporting a more flexible and robust energy system.68

Among positive developments in 2023, in South-East Asia the Lao PDR, Thailand, Malaysia and Singapore Power Integration Project (LTMS-PIP) was signed during a side event at the 41st ASEAN Ministry of Energy Meeting in August 2023, along with a memorandum of understanding for 18 potential locations where crossborder transmission lines could be set up.<sup>69</sup> ( $\rightarrow$  See

Snapshot: South-East Asia.) India, co-leader of the One-Sun-One-World-One-Grid initiative, also started discussions to increase its cross-border interconnections with the Maldives, Saudi Arabia, Singapore, Sri Lanka and the United Arab Emirates.<sup>70</sup>

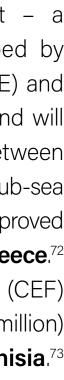
In Europe<sup>i</sup>, the Celtic Interconnector project – a 575 kilometre sub-sea interconnector developed by the transmission system operators of France (RTE) and Ireland (EirGrid) - started construction in 2023 and will enable the transmission of 700 MW of power between the two countries.<sup>71</sup> A project for a 250 kilometre sub-sea cable and 1 GW of connection capacity was also approved to increase interconnection between Italy and Greece.72 Additionally, the EU Connecting Europe Facility (CEF) allocated a grant of USD 331 million (EUR 300 million) to construct a power cable between **Italy** and **Tunisia**.<sup>73</sup>



Regional interconnections help stabilise power networks

and enable higher shares of renewables.

i In 2018, the EU set a target for 15% electric interconnectivity by 2030, which is reflected in the National Energy and Climate Plans of EU Member States. See endnote 71 for this module.









# **SNAPSHOT SOUTH-EAST ASIA**

# HARNESSING CROSS-BORDER SYNERGIES: THE LAO PDR-THAILAND-MALAYSIA-SINGAPORE POWER **INTEGRATION PROJECT AND THE ASEAN POWER GRID INITIATIVE**

The ASEAN Power Grid (APG) initiative is working to integrate the power systems of South-East Asian countries through cross-border energy interconnections and harmonised rules. Identified as an area of co-operation for the Association of Southeast Asian Nations (ASEAN) in 1999, the APG seeks to create an integrated regional electricity grid.

The Lao PDR-Thailand-Malaysia-Singapore Power Integration Project (LTMS-PIP), which began operations in 2022, is the first multilateral crossborder electricity trading initiative in the region and serves as a key step towards regional energy co-operation and integration under the APG. This project facilitates the transfer of electricity, via existing infrastructure, from Lao People's Democratic Republic (PDR) to Singapore through Thailand and Malaysia, thereby demonstrating the feasibility of multilateral power trade in the region.

The primary objectives of the LTMS-PIP include enhancing regional energy security and economic efficiency by sharing renewable energy resources

across borders, particularly drawing on the abundant hydroelectric capacity of Lao PDR (8,108 MW as of 2023). The initiative will help participating countries meet their climate and sustainability goals by supporting the transition to renewable energy sources. It also creates a blueprint for future multilateral energy trading projects to promote the development of a regional energy market.

Through the LTMS-PIP, Singapore will import up to 100 MW of electricity from Lao PDR. The current agreement runs through the end of 2024, with potential plans to extend it by another three years and to increase imports to 300 MW. Singapore has limited opportunities for domestic renewable energy production due to its small land area; however, the country has ambitious renewable energy targets and plans to import 4 GW of low-carbon electricity<sup>i</sup> by 2035. Energy imports through partnerships such as the LTMS-PIP will assist Singapore in overcoming its geographical constraints and achieving its targets. The country is also exploring

| Module Overview             | Electricity Grids                | Energy Storage             | Sector Coupling      | Challer<br>and Oppor | 0          |
|-----------------------------|----------------------------------|----------------------------|----------------------|----------------------|------------|
| Dispatch Down of Renewables | <b>Regional Interconnections</b> | Grid-Enhancing Technologie | s Demand Flexibility | Virtual Power Plants | Microgrids |

other similar agreements; for example, it plans to import 1.2 GW of wind power from Viet Nam via a sub-sea cable.

In April 2023, construction began on a 600 MW onshore wind energy project in southern Lao PDR. The project is funded by the Asian Development Bank and the Japan International Cooperation Agency and is led by Monsoon Wind Power, a consortium that includes Mitsubishi and ACEN Renewables International, among other companies. It is the country's first wind farm and will be the largest in South-East Asia. Lao PDR plans to export a portion of the wind farm's generated power through a 65 kilometre, 500 kilovolt (kV) transmission line as part of a 25-year agreement signed with Vietnam Electricity. The project aims to be in operation by 2025 and signifies further potential for cross-border power generation and trade.




Cross-border energy interconnections such as these highlight how space limitations and renewable resource constraints do not need to impede progress towards a global energy transition. They also highlight the importance of effective governance mechanisms and collaboration from participating countries in managing the complexities of multilateral projects.

Source: See endnote 69 for this module.

i Low-carbon electricity includes renewable energy as well as nuclear power, fossil fuels with carbon capture, utilisation and storage (CCUS), hydrogen and ammonia.









An interconnector linking the electricity networks of Egypt and Saudi Arabia by 2025 started its testing phase in 2023. The project is expected to support the exchange of 3 GW of power between the two countries and involves the installation of 1,350 kilometres of subsea cables across the Red Sea.<sup>74</sup>

In Africa, interconnection projects in the feasibility or development stages include the ZiZaBoNa interconnector, which was initiated in 2008 and will link the electricity networks of Zimbabwe, Zambia, Botswana and Namibia; in 2023, the project secured partial funding from the African Development Bank.<sup>75</sup> Additional projects in the region include the Zambia-Tanzania-Kenya (ZTK) Interconnector, which is expected to link the Southern Africa Power Pool (SAPP) to the Eastern Africa Power Pool (EAPP), and the MoMa interconnector between Mozambique and Malawi.<sup>76</sup>

In South America, two of the four main regional interconnection projects made advances in 2023. A 2020-2030 roadmap was signed to advance the development of the Andean Electrical Interconnection System (SINEA), a project started in 2011 and supported by the Inter-American Development Bank that aims to enable electricity exchanges between Bolivia, Chile, Colombia, Ecuador and Peru.<sup>77</sup> In addition, the roadmap for the Regional Energy Integration of the Southern Cone (SIESUR) initiative – aimed at creating a market for electricity exchanges between Argentina, Brazil, Chile, Paraguay and Uruguay - was updated for 2023-2032, focusing on the analysis of regulatory and technical frameworks and currency exchange risk assessment.<sup>78</sup>

In the United States, the Department of Energy committed USD 1.3 billion to three transmission line projects - the Cross-Tie 500 kV Transmission Line (Nevada and Utah), the Southline Transmission Project (Arizona and New Mexico) and the Twin States Clean Energy Link (New Hampshire and Vermont) - which together will increase the national grid capacity by 3.5 GW.<sup>79</sup> Additionally, the DOE released the National Transmission Needs Study and the Transmission Interconnection Roadmap aimed at strategically enhancing transmission infrastructure to support clean energy integration across the country.<sup>80</sup>

Developing large-scale interconnections involves not only significant funding, but also technical capacity and the alignment of regulatory frameworks and markets. To provide guidance on these complex processes, the Green Grids Initiative released draft Principles for Interconnectors, providing step-by-step guidance to countries for the development of interconnectors.<sup>81</sup>



| Module Overview             | Electricity Grids         | Energy Storage           | Sector Coupling    | Challer<br>and Oppor | 0     |
|-----------------------------|---------------------------|--------------------------|--------------------|----------------------|-------|
| Dispatch Down of Renewables | Regional Interconnections | Grid-Enhancing Technolog | Demand Flexibility | Virtual Power Plants | Micro |

## **GRID-ENHANCING TECHNOLOGIES**

Research and industry have increasingly focused on digitally driven solutions to optimise and increase the capacity of existing power lines.

The maximum loads of power lines are traditionally defined by a static conservative upper limit to prevent overheating. Dynamic line rating (DLR) makes it possible to optimise the loads of power lines by adjusting their availability to their exact capacity at a specific time, considering realtime weather conditions. DLR enables the grid to operate closer to its maximum capacity for longer periods, thus increasing the average load and potentially allowing the avoidance or postponement of network extensions (although it does not increase the absolute line rating).<sup>82</sup> As of 2023, DLR technology had been deployed – or was in the testing phase – in more than 25 countries, following the research and development stages of the 1990s and the installation of the first pilot projects in the 2000s.83

the flow on transmission lines by allowing lines with spare capacity to pull more power and thus reduce constraints on overloaded lines. This increases the total current delivered by re-routing the power in real time, thereby enhancing the grid's overall power transfer capacity.<sup>84</sup> As of 2023, at least 10 countries were reportedly using or testing advanced power flow control technology, including Australia, Colombia, Ireland, France, Greece, the United Kingdom and the United States; in the United States, two projects awarded under the GRIP programme aim to improve flexibility and increase transfer capacity for renewable energy generation.<sup>85</sup>

**Topology optimisation** software identifies reconfigurations of the transmission system that can alleviate constraints by re-routing power flow around these constraints.86 Whereas advanced power flow control actively manages the real-time distribution of power, topology optimisation focuses on strategically adjusting the configuration of the transmission network. As of 2023, projects were ongoing in the United Kingdom and the United States.<sup>87</sup>

Research on grid-enhancing technologies suggests that these solutions can be much cheaper and easier to implement than the network upgrades that they replace.<sup>88</sup> Existing commercial projects in Europe and the United Kingdom, as well as evaluations from the United States, suggest that these technologies can increase grid capacity from a small percentage (for small grid applications) to up to 100% in the case of complex grids with multiple possible routes.<sup>89</sup>

DLR technology had been deployed or was in the testing phase in more than

countries as of 2023.

ies

rogrids

Advanced power flow control technologies can balance

# DEMAND FLEXIBILITY AND TIME-VARIANT NETWORK CHARGES

In many parts of the world, power loads in the residential and commercial sectors have grown rapidly. Markets for new loads - such as electric vehicle charging and heat pumps - are ramping up and are expected to grow further in the coming decade. Congestion in (lowvoltage) distribution networks is therefore increasingly a concern. As with transmission, network extension and reinforcement need to be combined with approaches that allow for efficient use of the existing infrastructure.<sup>90</sup>

In liberalised power markets that have high shares of variable renewable energy, (sub-)hourly electricity prices fluctuate greatly because of the dynamic nature of the residual load and the varying cost structure of the supply. Initial steps have been taken to incentivise load flexibility by translating spot electricity prices to time-varying enduser tariffs.<sup>91</sup> However, a large portion of end-user tariffs are network charges, and, so far, these are not time variant. At the transmission level, extensive experience exists with location-dependent network charges for generators.92 At the distribution level, network charges for end-users have always been fixed.

Addressing these issues entails several challenges. Historically, low-voltage distribution networks have lacked extensive monitoring and control facilities, making it difficult to assess the actual operational state of network assets.93

In Germany, the network regulator Bundesnetzagentur has required the industry to propose methodologies for state estimation in distribution networks to improve grid management and efficiency.94 These methodologies must be immediately applicable, without the need for

extensive SCADA infrastructure, to facilitate quicker implementation. The goal is to introduce time-variable network charges by 2028, allowing the distribution system operator to better control loads, reduce congestion, and enhance overall grid reliability and efficiency.95

Various countries have implemented programmes to manage and optimise electricity consumption, building on long-established demand-side management (DSM) practices. DSM involves methods to reduce or shift electricity use during peak periods, enhancing grid stability and achieving energy savings. Governments and regulators have long used DSM to reduce peak demand from energy-intensive operations, particularly in industry.<sup>96</sup> At the residential level, modern demand flexibility services leverage advanced technologies to expand these benefits. These initiatives showcase how demand flexibility can effectively reduce peak demand, enhance grid stability and provide significant energy savings.<sup>97</sup>

Through a demand flexibility programme in the United Kingdom, launched in the winter of 2022/23, 1.6 million domestic and non-domestic customers were remunerated for shifting their demand during peak hours, enabling savings of 3,300 megawatt-hours (MWh) across 22 total events.<sup>98</sup> The programme was relaunched in winter 2023/24, with participation increasing to 2.6 million customers and savings to more than 3,700 MWh.<sup>99</sup> In **France**, where the transmission system operator RTE awards load reduction through capacity auctions, around 2.8 GW of demand reduction was awarded in 2023 (for auctions in 2024), slightly above the volume awarded in 2022.<sup>100</sup>

In December 2022, the Republic of Korea launched a pilot programme for Auto Demand Response,

| Module Overview             | Electricity Grids         | Energy Storage             | Sector Coupling       | Challer<br>and Oppor | 0     |
|-----------------------------|---------------------------|----------------------------|-----------------------|----------------------|-------|
| Dispatch Down of Renewables | Regional Interconnections | Grid-Enhancing Technologie | es Demand Flexibility | Virtual Power Plants | Micro |

enabling intelligent appliances to automatically respond to demand reduction requests, eliminating the need for manual input from consumers and resulting in a 24% improvement in electricity savings.<sup>101</sup> The South Korean Energy Pause Programme - launched in 2018 to target households, small shops and businesses already incentivises electricity reduction during peak periods through financial rewards and discounts.<sup>102</sup> In Japan, where capacity tenders are open to demand response, 2.3 GW of successful bids were achieved in 2022; during severe winter power shortages, demand response contributed 90 GW in the additional supply capacity market.<sup>103</sup>

In South Australia, certain types of air conditioners installed from 1 July 2023 must comply with demand response requirements to ensure that they can provide

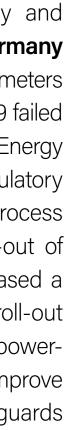
flexibility to the grid; however, consumer participation in demand-side programmes is not mandatory.<sup>104</sup>

Smart metering can increase system flexibility and thereby integration of renewable energy. In 2023, Germany adopted legislation to relaunch the roll-out of smart meters throughout the country, after an earlier law from 2019 failed to result in sufficient deployment.<sup>105</sup> In **Australia**, the Energy Market Commission completed a review of the regulatory framework for metering services and was in the process of amending rules to facilitate more efficient roll-out of smart metering technologies.<sup>106</sup> The regulator released a draft determination proposing a mandatory 100% roll-out of smart meters by 2030 and better access to powerquality data from smart meters, while aiming to improve the customer experience and to implement safeguards to protect customers from potential cost risks.<sup>107</sup>



ies

rogrids





In the Brazilian state of Paraná, the power utility Copel announced that it had installed half a million smart meters by the end of 2023 across its operating areas, in the first phase of a project to add 1.6 million smart meters in the coming years.<sup>108</sup> Uruguay launched a tender for smart meters to support a plan by the state utility UTE to equip all residential customers with the units by the end of 2024; the company had deployed 1 million units as of 2023 and plans to expand the scheme to small and medium-sized enterprises.<sup>109</sup> Costa Rica was awarded concessional funds in 2023 to deploy smart grid projects, including the roll-out of smart meters, aimed at covering two-thirds of the country.<sup>110</sup>

In India, the Smart Meter National Programme aims to replace 250 million conventional electricity meters with pre-paid smart meters<sup>1,11</sup> The roll-out of smart meters enables remote daily meter readings and provides consumers with real-time data, helping them make more informed decisions about their electricity consumption.<sup>112</sup> India also has simplified smart metering rules and reduced penalties for exceeding sanctioned loads.<sup>113</sup> In 2023, the government introduced a time-of-day tariff that incorporates time variability in electricity prices, offering reductions of 10-20% during specified "solar hour" periods of eight hours per day.<sup>114</sup>

The United Kingdom introduced minimum annual targets for smart meter installations for energy suppliers in early 2022.<sup>115</sup> In 2023, the government led a consultation with energy suppliers and other industry stakeholders on its proposal for 2024 and 2025 and set new targets for suppliers to install smart meters in at least 74.5% of households and around 69% of small businesses by the end of 2025.<sup>116</sup>

## VIRTUAL POWER PLANTS

A virtual power plant (VPP) is a cloud-based network that integrates real-time information on distributed energy resources such as solar panels, wind turbines and energy storage systems to operate as a single cohesive entity.<sup>117</sup> Controlled by software, VPPs provide grid services such as frequency regulation, improving the reliability of the grid by pooling resources, facilitating the integration of renewables and optimising the use of distributed energy according to grid needs and market conditions.<sup>118</sup>


The year 2023 was pivotal for the development of VPPs, with substantial advances across regions and companies.<sup>119</sup> ( $\rightarrow$  See Table 1.) The global VPP market value for 2023 was in the range of an estimated USD 1.2 billion to USD 2.5 billion.<sup>120</sup> In Europe, developments were driven largely by company-level advancements, with no new regulatory policies for VPPs during the year. Norway's Statkraft operates one of the region's largest VPPs, claiming more than 10 GW of installed capacity from over 1,000 power generators.<sup>121</sup> Another large VPP system in Europe is operated by the Shell-owned German company Sonnen, which announced that its VPP reached a capacity of 250 MWh.122 In the United Kingdom, Flexitricity reported that its VPP asset portfolio had grown to more than 1 GW, making it the country's largest flexible energy system.<sup>123</sup>

| Module Overview             | Electricity Grids         | Energy Storage             | Sector Coupling      |                      | Challenges<br>and Opportunities |  |
|-----------------------------|---------------------------|----------------------------|----------------------|----------------------|---------------------------------|--|
| Dispatch Down of Renewables | Regional Interconnections | Grid-Enhancing Technologie | s Demand Flexibility | Virtual Power Plants | Microgrids                      |  |



Table 1. Networked Capacity of Selected VPP Operators Worldwide, as of Late 2023

| VPP Operator<br>(location of headquarters) | Total Network<br>Capacity (MW) |
|--|--------------------------------|
| Centrica (United Kingdom)                  | 16,500                         |
| Statkraft (Norway)                         | 10,000*                        |
| Next Kraftwerke (Germany)                  | 13,500                         |
| Enel X (Italy)                             | 9,400                          |
| Autogrid (United States)                   | 8,000                          |
| Flexitricity (United Kingdom)              | 1,000                          |
| OhmConnect (United States)                 | 3,550                          |
| Tesla (United States)                      | 900                            |
| AGL (Australia)                            | 316                            |



\*Statkraft claims "more than 10 GW installed capacity". Source: See endnote 119 for this module.

i Through pre-paid metered electricity, consumers pay for electricity before using it, similar to how pre-paid mobile phone plans work. See endnote 111 for this module.





In the United States, several states and territories have advanced VPP developments through both policy and company-driven initiatives. Maryland lawmakers directed the Public Service Commission to develop VPP pilot programmes, with utilities required to propose pilots by July 2025.<sup>124</sup> In Colorado, the utility Xcel Energy aimed to set up a 50 MW VPP by the end of 2024 and already has a programme (Renewable Battery Connect) that discharges customer batteries during peak periods for financial incentives.<sup>125</sup> In Puerto Rico, Sunrun was selected by the Puerto Rico Electric Power Authority to deploy a 17 MW solar-plus-storage VPP to enhance the island's energy resilience.<sup>126</sup>

California adopted legislation that directs the California Energy Commission (CEC) and CAISO to estimate the potential of VPPs and support the state's goal of 7 GW of flexible demand by 2030.<sup>127</sup> The CEC's Demand Side Grid Support programme allows private batteries to aid the grid during high demand, with owners of the SolarEdge Home Battery participating in the initiative.<sup>128</sup> OhmConnect and SunPower Corp. launched a VPP in the service areas of California's Pacific Gas and Electric Co.<sup>129</sup> In addition, OhmConnect partnered with Google's Nest Renew to create Renew Home, a 3 GW network that now makes up North America's largest residential VPP.<sup>130</sup>

China's policy framework for VPPs has expanded rapidly under the country's carbon reduction plans. As of 2023, projects were under way in multiple provinces, including Hebei, Jiangsu, Shanghai and Zhejiang.<sup>131</sup> Recent initiatives include Ningxia's VPP control platform,

which manages five VPPs across 14 industries, and In **Canada**, the national government and the energy utility a smart control platform in Yantai, which connects a Hydro-Quebec announced an additional USD 2.7 million 242,000 kilowatt (kW) flexible energy system to State (CAD 3.7 million) microgrid in Lac-Mégantic, which can Grid Shandong Electric Power Company and the local operate connected to the main grid or in isolation.<sup>139</sup> State Grid branch through a VPP.<sup>132</sup> Commissioned in 2021, the microgrid powers around 30 downtown buildings and features more than 2,200 solar panels (a total capacity of 800 kW), 700 kW of battery MICROGRIDS storage, a centralised control system, energy management

Microgrids hold significant potential for enhancing grid tools and a bi-directional EV charging station.<sup>140</sup> resilience and ensuring power supply during emergencies From a market perspective, energy companies have such as extreme weather events. Renewables-based increasingly proposed the model of "microgrids-as-a microgrids usually consist of solar panels or wind service" (MaaS) to industries and to commercial and public turbines (and sometimes hydropower) combined with buildings such as schools, universities, municipalities, energy storage systems and smart control.133 Although hospitals and even jails.141 The MaaS model consists microgrids typically operate independently in remote of a third-party company providing a turnkey service areas, in some cases they can be connected to the of designing, installing and operating a microgrid on larger electricity network and disconnected when necessary.<sup>134</sup> The market for grid-connected microgrids was valued at USD 12.8 billion in 2023 and is expected to grow significantly due to their recognised potential for improving grid reliability<sup>i,135</sup>

In 2023, microgrids were a key component of the GRIPS programme in the United States.<sup>136</sup> In Puerto **Rico**, researchers from Oak Ridge National Laboratory are testing a "microgrid orchestrator" that would allow microgrids to form a larger network to increase resiliency and enable the integration of more renewable energy.<sup>137</sup> Networked microgrids can operate independently from the main grid for extended periods, which is vital during prolonged outages caused by severe weather and other natural disasters.<sup>138</sup>

i Note that this number is global and does not reflect the specific share of renewables-based grid-connected microgrids.

| Module Overview             | Electricity Grids         | Energy Storage             | Sector Coupling       | Challer<br>and Oppor | 0     |
|-----------------------------|---------------------------|----------------------------|-----------------------|----------------------|-------|
| Dispatch Down of Renewables | Regional Interconnections | Grid-Enhancing Technologie | es Demand Flexibility | Virtual Power Plants | Micro |
|                             | 1                         | 1                          | 1                     | 1                    |       |

the premises of the customer, and billing for the energy consumed.<sup>142</sup> Examples include the South Australia Produce Market (SAPM), which started operating in 2023; the Mbogo Valley Tea Factory in Kenya, installed in 2022; and the ABB headquarters in **South Africa**, in operation since 2016.143

# The market for gridconnected microgrids

was valued at USD 12.8 billion in 2023.













# ENERGY STORAGE

In 2023, battery storage continued to be the fastest growing energy storage technology, with increased investment and policy attention.

**TGG** pumped storage share of total utility-scale energy storage

batteries' share of overall utility-scale storage capacity additions

0/

growth in utilityscale battery storage capacity in 2023

# **KEY FACTS**

- By the end of 2023, 43 jurisdictions had in place policies for energy storage, including regulatory policies, targets, and fiscal and financial incentives.
- China more than tripled its investments in battery storage in 2023.
- Lithium-based technologies continued to dominate the battery market.
- Australia announced plans for the world's largest pumped storage plant in Queensland, with 5 GW capacity.









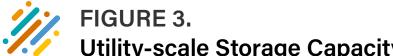
**Pumped storage**<sup>i</sup> remains the largest energy storage technology, with a total installed capacity of 179 GW in 2023.<sup>144</sup> Global pumped storage capacity additions increased 6.48 GW during the year, down 38% from 2022 additions.<sup>145</sup> The growth in pumped storage worldwide is due in part to rising adoption of variable renewable energy, which requires more storage during off-peak producing times.<sup>146</sup> In many regions, pumped storage is expected to remain the most cost-effective option for large-scale utility storage for the foreseeable future.<sup>147</sup>

Although no global datasets on pumped storage investments are available, investments in individual projects in 2023 included the Seminoe Project in the US state of Wyoming (USD 2.5 billion), the Zhejiang Jinyun Project in China (USD 1.45 billion, or CNY 10 billion) and the Gouvaes Project in Portugal (USD 1.7 billion).<sup>148</sup> Australia announced plans for the world's largest pumped storage plant in Queensland, which was initiated with USD 23.8 million (AUD 35 million) in public funds from the Queensland Government.<sup>149</sup>

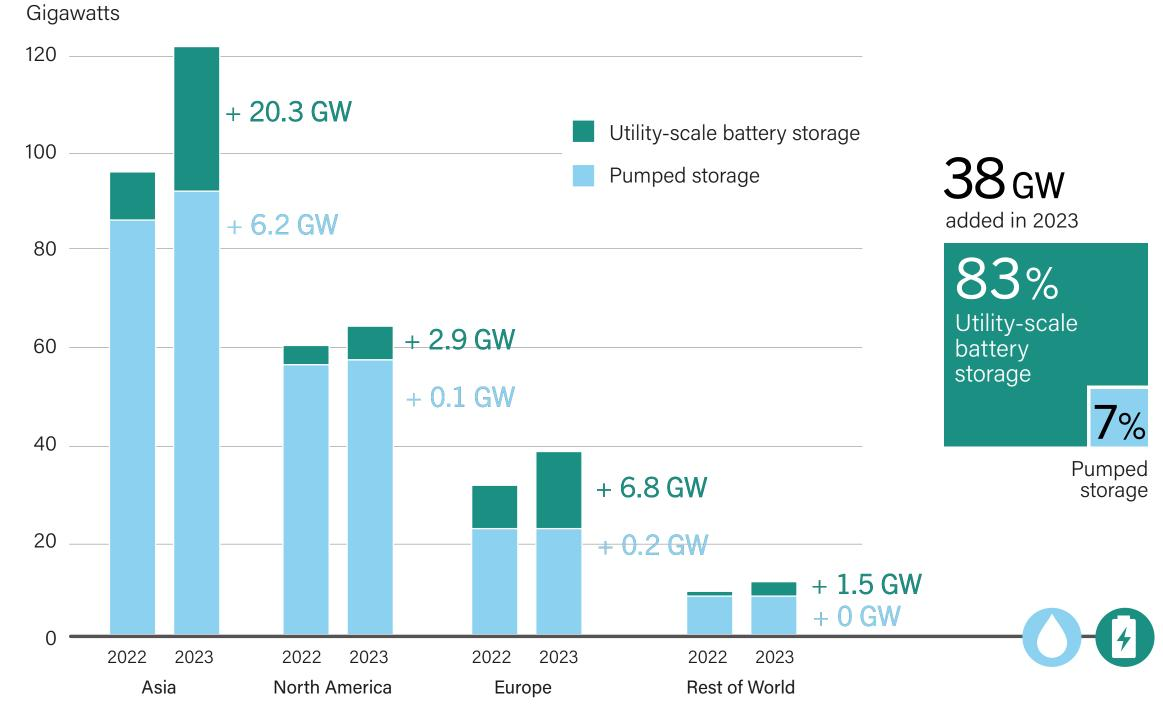
For battery energy storage, lithium-based technologies continued to dominate, although flow batteries also have been commissioned.<sup>150</sup> Average prices for lithium-ion battery packs fell to a new record low of USD 139 per kWh in 2023, following a small increase in 2022.<sup>151</sup> (This category is dominated by EV batteries but also includes stationary storage and electric buses; it does not cover balance-of-system costs for utility storage.<sup>152</sup>)



In 2023, global battery storage capacity grew 120% to reach 55.7 GW.<sup>153</sup> In China, battery storage capacity increased 250% to reach 27.1 GW, up from 7.8 GW in 2022.154 In the United States, capacity grew from 9.3 GW in 2022 to 16.2 GW in 2023, and California was home to more than 5 GW of battery storage capacity, a tenfold increase from 2020.<sup>155</sup> The United Kingdom was the largest European market, with 3.6 GW of installed capacity, followed by Germany (1.7 GW) and Ireland (0.4 GW).<sup>156</sup> Other important battery storage markets were Australia, with a total installed capacity of 1.8 GW, the Republic of Korea with 1.1 GW and Japan with 0.6 GW<sup>157</sup> ( $\rightarrow$  See Figure 3.)



Utility-scale Storage Capacity, by Type and Region, 2022 and 2023




Source: See endnote 157 for this module.

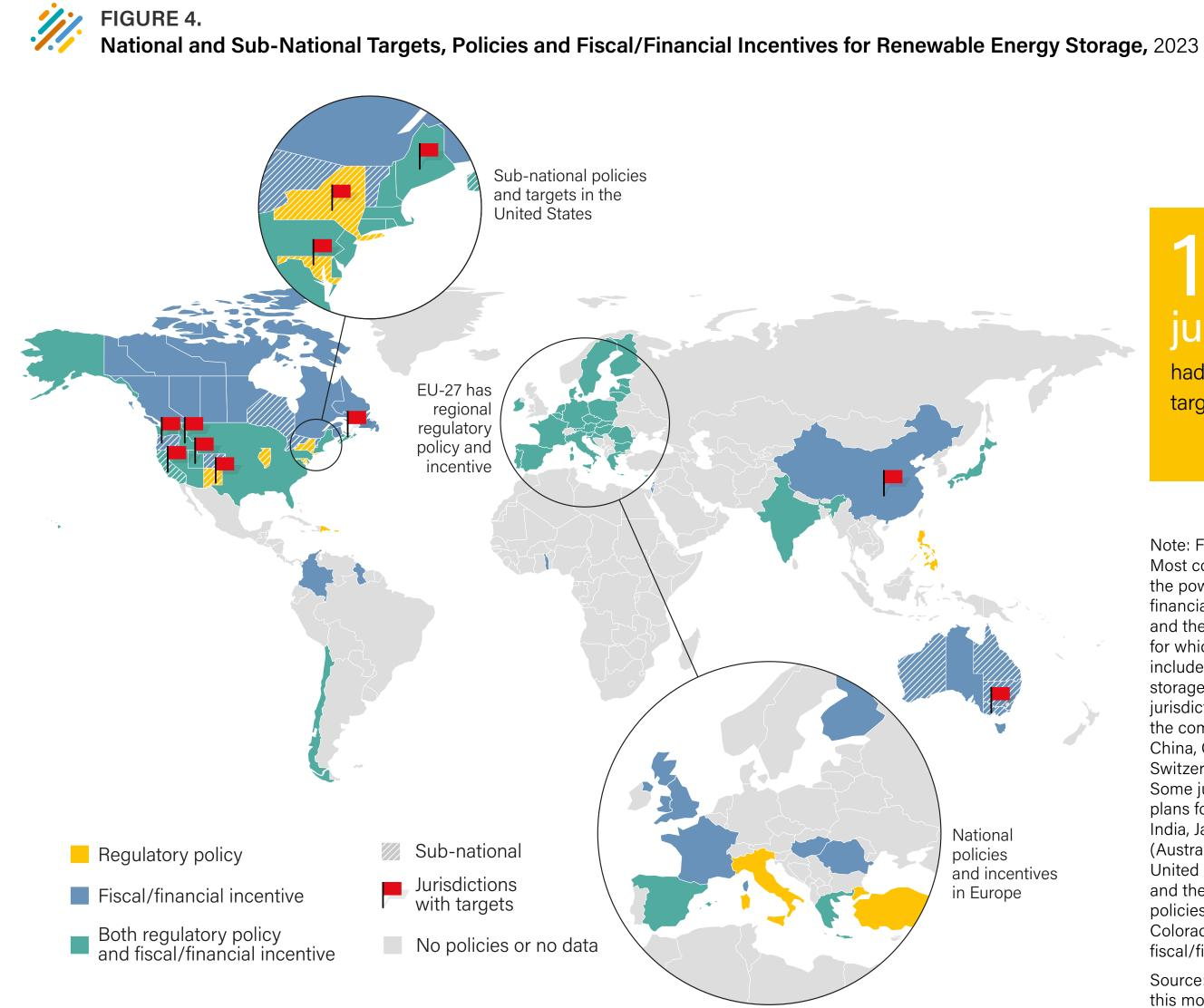




i Pumped storage is a form of hydroelectric energy storage that uses two water reservoirs positioned at different heights. Energy is generated as water flows down from the upper reservoir to the lower one, driving a turbine in the process.

Dedicated policy support for battery storage exists mostly in the form of targets and incentive programmes.<sup>158</sup> As of 2023, 11 national and sub-national jurisdictions had established **targets** specifically for energy battery storage.<sup>159</sup> ( $\rightarrow$  See Figure 4.) Under the EU's New Renewable Energy Directive, several Member States updated their targets for energy storage when submitting their updated National Energy and Climate Plans in 2023.<sup>160</sup> Greece, for example, set a target for 3.1 GW of battery storage and 2.2 GW of pumped storage capacity by 2030.<sup>161</sup>





jurisdictions had battery storage targets as of 2023.

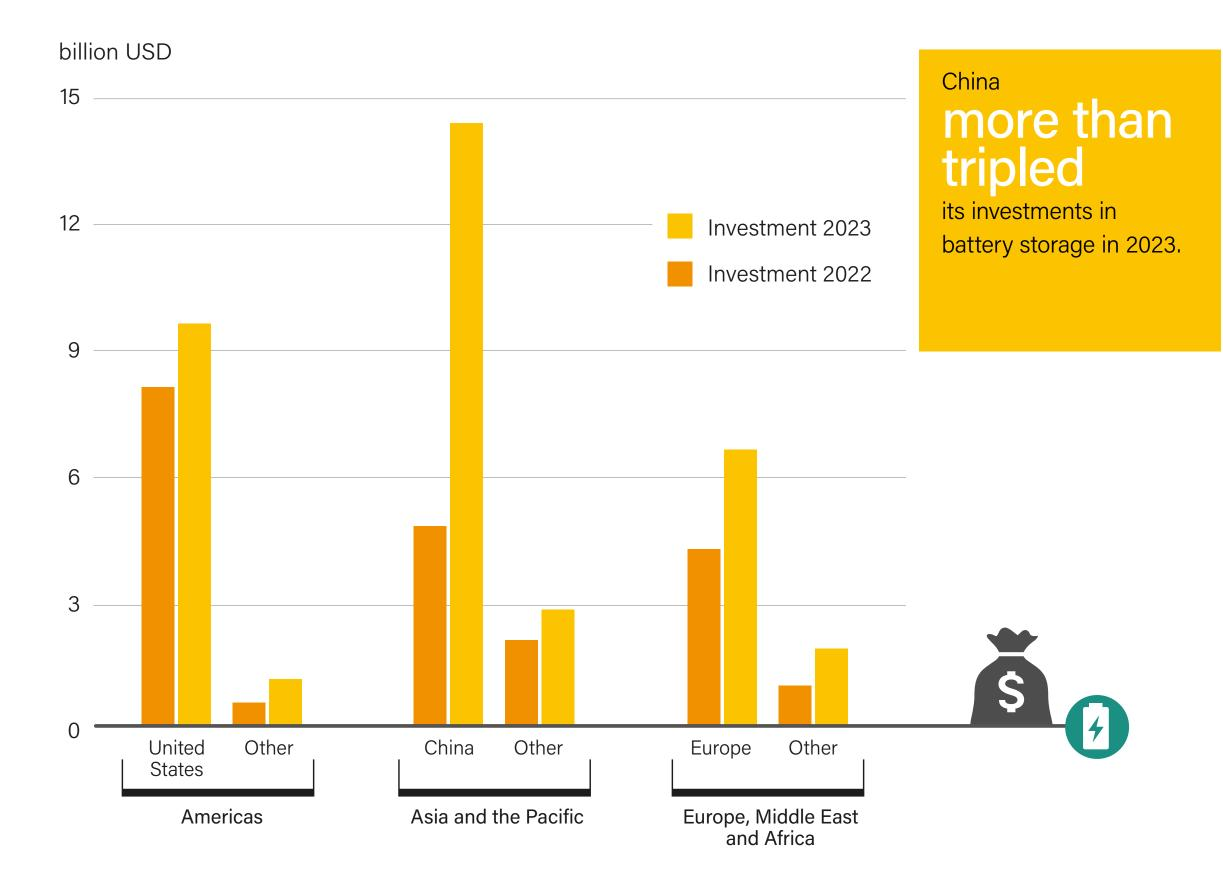
Note: Figure does not show tenders for energy storage. Most countries had storage policies and projects for the power sector only as of 2023; however, the UK financial incentive was for heat, power, and hydrogen, and the US programme was for hydrogen. Technologies for which storage policies and programmes existed included battery energy storage systems and pumped storage systems. Some national and sub-national jurisdictions had storage policies and projects at the company level: Australia, Belgium, Benin, Chile, China, Greece, India, Poland, Portugal, Saudi Arabia, Switzerland, the United Kingdom and the United States. Some jurisdictions also had projects, programmes or plans for renewable energy storage: China, Colombia, India, Japan, Lithuania, Quebec (Canada), Queensland (Australia), Spain, Sweden, Tazmania (Australia), the United Kingdom and Viet Nam. India, the Philippines and the United States had new or revised regulatory policies in 2023, and Israel and the US states of Colorado, Missouri and Vermont had new or revised fiscal/financial policies.

Source: REN21 Policy Database. See endnote 159 for this module.





FIGURE 5. Investment in Battery Storage by Major Country/Region, 2022 and 2023



Source: See endnote 170 for this module.

As of 2023, 18 national and sub-national jurisdictions had regulatory policies for energy storage, and 33 jurisdictions had fiscal and financial incentives to support battery storage.<sup>162</sup> ( $\rightarrow$  See Figure 4.) Hungary announced a USD 337 million (HUF 120 billion) investment support scheme through grants to support the construction of utility-scale battery storage and its operation for at least 10 years.<sup>163</sup> Spain awarded USD 166 million (EUR 150 million) in subsidies for 36 battery storage projects that are combined with renewable energy power plants, as well as USD 310 million (EUR 280 million) in grants for stand-alone battery storage, thermal energy storage and pumped storage projects.<sup>164</sup>

In March 2023, the European Commission released a set of guidelines on energy storage, with proposed policy measures aimed at facilitating wider implementation of electricity storage solutions across the region.<sup>165</sup> In early 2024, Italy released new regulations on the Electric Storage Capacity Procurement Mechanism, which is expected to encourage large capacity auctions for grid-scale battery and power-to-gas storage.<sup>166</sup> South Africa's Renewable Energy Master Plan specifies a strategy for the country's energy storage value chain.<sup>167</sup> At the sub-national level, the US states of California, Illinois, Maryland and New Mexico have implemented policies to refine the interconnection standards for distributed energy resources, with special attention to battery storage.<sup>168</sup>

**Investment** in battery storage worldwide continued its substantial growth trend, increasing 76.8% in 2023 to reach USD 36.3 billion.<sup>169</sup> China dominated with USD 14.5 billion (up 203%), followed by the United States (USD 9.6 billion; up 18.8%) and Germany

(USD 3.3 billion; up 61.2%).<sup>170</sup> ( $\rightarrow$  See Figure 5.) Energy storage investments also surged in Italy (reaching USD 2.2 billion) and Australia (USD 1.0 billion).<sup>171</sup>

Growth in battery storage investment in China was due mainly to favourable economics for utility-scale battery storage and to strong policy support.<sup>172</sup> In 2023, construction began on the country's first combined compressed air and lithium-ion battery storage power station in Dingxi City (Gansu Province), with a total investment of USD 112 million (CNY 812 million).<sup>173</sup> In the United States, the Inflation Reduction Act and the Bipartisan Infrastructure Law are expected to improve long-term regulatory certainty for investors and to reduce capital costs for battery storage, creating a more favourable environment.<sup>174</sup>





**X** REN21 RENEWABLES 2024 GLOBAL STATUS REPORT - RENEWABLES IN ENERGY SYSTEMS & INFRASTRUCTURE

# SECTOR COUPLING

Sector coupling refers to the integration of energy supply and demand across different electricity, heat and transport applications.

| Module Overview | Electricity Grids | Energy Storage | Sector Coupling            | Challenges<br>and Opportunitie |
|-----------------|-------------------|----------------|----------------------------|--------------------------------|
|                 |                   |                | EV Charging Infrastructure | Renewable Hydroge              |



increase in total public and private EV charging points in 2023

# countries

with a renewable hydrogen roadmap by the end of 2023

# **KEY FACTS**

- As of 2023, 38 jurisdictions worldwide had regulatory policies, targets or fiscal and financial incentives for EV charging infrastructure.
- A total of 13 jurisdictions worldwide had regulatory policies, targets or fiscal and financial incentives for renewable hydrogen.
- In France, a first-ever corporate power purchase agreement was signed between a wind energy company and a renewable hydrogen producer.



### gen







Sector coupling refers to the integration of energy supply and demand across different electricity, heat and transport applications. This is essential to secure energy supply and to increase the share of renewables by providing the system flexibility required by variable renewable energy.<sup>175</sup> For example, using excess power generation at peak times can optimise system operations and increase efficiency.<sup>176</sup> This is achieved by linking the power sector with the heating and cooling sector (to meet thermal needs) and with the transport sector (to charge EVs).

Sector coupling requires precise co-ordination, which can be achieved through digitalisation, such as the development of smart grids and smart network infrastructure.<sup>177</sup> Another aspect of sector coupling is power-to-hydrogen transformations, where hydrogen production can harness excess renewable electricity. Hydrogen production through electrolysis can offer flexibility to electricity markets and can be used in fuel cells for heating, cooling and transport applications.<sup>178</sup>

## **ELECTRIC VEHICLE CHARGING INFRASTRUCTURE**

The uptake of electric vehicles influences the loading on power grids, affecting how much of the grid capacity is utilised and potentially leading to fluctuations in electricity demand.<sup>179</sup> While EV uptake entails an increase in electricity consumption and possible uncertainty about peak hours, it also presents significant opportunities for enhancing grid flexibility.<sup>180</sup> Time-shifted charging can optimise the timing of EV charging, helping to balance demand, reduce peak loads and improve grid efficiency.

Bi-directional charging offers further potential to support grid stability by allowing EVs to send power back to the grid when needed.<sup>181</sup>

Global deployment of EV charging infrastructure for lightduty vehicles surged in 2023 to around 40 million public and private charging points, up from around 27 million in 2022.182 Most charging points have been installed in private homes, although the distribution varies greatly by region depending on density, urban and rural household structures, and access to public charging facilities.<sup>183</sup> Dedicated charging infrastructure for heavy-duty vehicles is still in its infancy.<sup>184</sup>

As of 2023, 3 jurisdictions worldwide had regulatory policies for EV charging infrastructure, 21 jurisdictions had fiscal and financial incentives, and 33 jurisdictions had targets for future infrastructure development.<sup>185</sup>  $(\rightarrow$  See Figure 6.) During the year, Malaysia introduced a set of tax incentives for EV charging infrastructure, including 100% income tax exemptions to 2032 for manufacturers of charging equipment to ensure affordable local production.<sup>186</sup> Poland provided funding to install 41 EV charging stations in national parks.<sup>187</sup> Estonia is providing subsidies of 30% to 50% for the cost of charging infrastructure as part of a USD 86 million (EUR 80 million) subsidy scheme for building retrofits.<sup>188</sup> Latvia plans to build 2,060 new EV charging points as part of a larger distribution system update from the national distribution company.<sup>189</sup> The US Alternative Fuel Infrastructure Tax Credit, which came into effect in January 2023, includes grants and tax credits for commercial and residential customers to install EV charging points.<sup>190</sup>

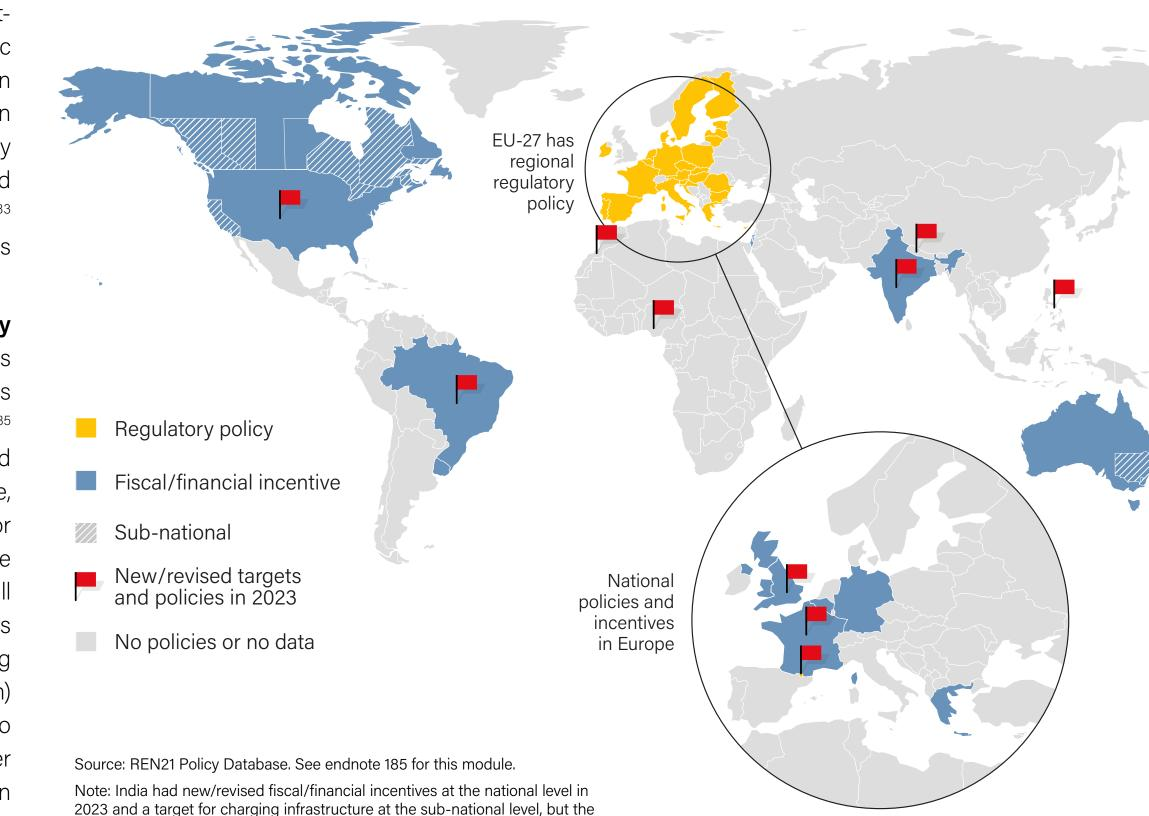
| Module Overview | Electricity Grids | Energy Storage | Sector Coupling            | Challenges<br>and Opportunitie |
|-----------------|-------------------|----------------|----------------------------|--------------------------------|
|                 |                   |                | EV Charging Infrastructure | Renewable Hydrog               |



## ÌÌ FIGURE 6.

exact jurisdiction was not specified.

National and Sub-National Targets and Policies for Electric Vehicle Charging Infrastructure, 2023






## bgen







In Brazil, the Senate proposed a bill mandating all fuelling stations to be equipped with EV chargers.<sup>191</sup> Denmark is providing financing for EV charging stations for housing associations.<sup>192</sup> India allocated USD 95 million (INR 8 billion) in funding to install 7,432 EV charging stations across the country.<sup>193</sup> Countries also have experimented with vehicle-to-grid policies, although few such policies are actually in place. China announced new rules to integrate EVs to the grid, including incentives to charge the vehicles during offpeak hours and sell power back to the grid.<sup>194</sup> South Australia has trialled similar incentives.<sup>195</sup>



## **RENEWABLE HYDROGEN**

Renewable hydrogen continued to receive increasi policy attention in 2023, with five countries and the having regulatory policies and nine countries havi fiscal/financial incentives for renewable and mixed hydrogen.<sup>196</sup> By year's end, a total of 55 countries h in place a renewable hydrogen strategy or roadma 7 of which were announced or revised in 2023  $(\rightarrow See Figure 7.)$  Oman published a hydrogen strate that targets 1 million tonnes of renewable-bas hydrogen production annually by 2030 and 7.5 milli tonnes by 2050.<sup>198</sup> Türkiye unveiled a National Hydrog Strategy that includes a target to reach 70 GW electrolyser capacity by 2053, with a strong foc on renewable hydrogen (while also including oth sources of hydrogen production).<sup>199</sup> Germany updat its National Hydrogen Strategy, and Argentina, Estonia and India also announced hydrogen strategies.<sup>200</sup>

Around 40 million public and private EV charging points were available globally as of 2023.

i Mixed hydrogen refers to hydrogen produced using both renewable and non-renewable energy sources.

|   | Module Overview | Electricity Grids | Energy Storage          | Sector Coupling            | Challenges<br>and Opportunitie |
|---|-----------------|-------------------|-------------------------|----------------------------|--------------------------------|
|   |                 |                   |                         | EV Charging Infrastructure | Renewable Hydroge              |
| sing<br>e EU<br>ving<br>ixed <sup>i</sup><br>had<br>nap,<br>23. <sup>197</sup><br>tegy<br>ased<br>llion<br>ogen<br>V of<br>ocus<br>ther<br>ated<br>onia |                 | EU-<br>re<br>regi | elected Countries, as o | of End-2023                |                                |

National

policies and targets

in Europe

Note: Hydrogen targets are for share of production of renewable hydrogen, imports of green hydrogen and/or use of hydrogen in heavy vehicles and in industry. Hydrogen policies are for renewable and mixed hydrogen. Mixed hydrogen refers to hydrogen produced using both renewable and non-renewable energy sources. Of the 16 countries with Hydrogen targets and policies, 5 have them for the production of mixed hydrogen and 11 have them for the production of renewable hydrogen.

Source: REN21 Policy Database. See endnote 197 for this module.

Regulatory policy

🚽 Hydrogen target

Fiscal/financial incentive

Both regulatory policy and fiscal/financial incentive



## ogen





In 2023, the EU launched the European Hydrogen Bank to initiate the market for hydrogen, providing USD 883 (EUR 800 million).<sup>201</sup> In addition, the update of the EU Gas Package strengthened regulatory support for the development of hydrogen; this included certification for low-carbon gases, the establishment of the European Network of Network Operators for Hydrogen, and joint planning of the networks for electricity, gas and hydrogen.<sup>202</sup> The United Kingdom released details on a support mechanism for low-carbon hydrogen production to make up the gap in operating costs between lowand high-carbon fuels for 15 years.<sup>203</sup> The United States released regulations in December 2023 on the Clean Hydrogen Production Credit under the Inflation Reduction Act, and also announced USD 7 billion in funding for seven regional clean hydrogen hubs.<sup>204</sup>

Some countries have implemented tenders and auctions that include hydrogen. In 2023, Denmark launched a power-to-X<sup>i</sup> tender of USD 181 million (DKK 1.25 billion) for renewable hydrogen production through electrolysis.<sup>205</sup>

Investment in hydrogen increased 203% in 2023, reaching USD 10.4 billion.<sup>206</sup> Most of this was for electrolysers (84.1%) and thermochemical hydrogen<sup>ii</sup> (13.4%).<sup>207</sup> The bulk of hydrogen production worldwide continues to come from fossil fuel sources; by comparison, renewable-based hydrogen is two to three times more expensive to produce, which has hampered investment interest.<sup>208</sup>

Most ongoing renewable hydrogen production is precommercial, with China experiencing the strongest growth in electrolyser capacity.<sup>209</sup> Globally, projects depend heavily on public financial support, and the industry faces significant uncertainty, despite strong growth and optimism. Not all initiatives have been continued or translated to industrial operations.<sup>210</sup> However, in France, a first-ever corporate power purchase agreement was signed between a wind energy company and a renewable hydrogen producer, securing funds to repower a 15 MW wind farm and providing up to 46 gigawatt-hours per year.<sup>211</sup> Additionally, in a microgrid environment, the utility PG&E collaborated with Energy Vault to demonstrate a combination of long-term hydrogen and short-term battery storage in California.<sup>212</sup>

i Power-to-X refers to the linking of the electricity sector with other sectors such as heating, cooling, transport and industry to increase integration of variable renewable electricity. It also uses surplus electricity in other sectors and stores it (in batteries, as thermal energy, as renewable hydrogen) for later use.

ii "Thermochemical processes use heat and chemical reactions to release hydrogen from organic materials, such as fossil fuels and biomass, or from materials like water. Water can also be split into hydrogen and oxygen using electrolysis or solar energy." See endnote 207 for this module. EV Charging Infrastructure

**Renewable Hydrogen** 



# The bulk of the world's hydrogen production

continues to come from fossil fuel sources.






# **CHALLENGES**

- Time frames for developing grid infrastructure are longer than those for developing renewable power capacity, resulting in grid congestion, connection queues and curtailment.
- The capital-intensive nature of grid-related infrastructure projects leads to affordability issues, especially in emerging and developing economies.
- **Complex projects** require integrated planning and involve a wide range of stakeholders.

# **OPPORTUNITIES**

- → **Policy attention and investment** in the optimisation and expansion of grid infrastructure are increasing.
- → Growth is occurring in utility-scale battery storage capacity, as well as in electric vehicle charging infrastructure, through targets and policies.
- → Technology developments include grid-enhancing technologies, virtual power plants, microgrids provide tools for grid optimisation and stabilisation.









## **ENDNOTES | ENERGY SYSTEMS AND INFRASTRUCTURE**

- 1 See REN21, "Renewables 2024 Global Status Report: Energy Supply Module", 2024, https://www.ren21.net/gsr-2024/ modules/energy\_supply/01\_global\_trends.
- 2 See REN21, "Renewables 2024 Global Status Report: Energy Supply Module", 2024, https://www.ren21.net/ gsr-2024/modules/energy\_supply/01\_global\_trends. Box 1 and Figure 1 from the following sources: Ember, "Global Electricity Review", 2024, https://ember-climate.org/app/ uploads/2024/05/Report-Global-Electricity-Review-2024. pdf; Uruguay from Ministry of Industry, Energy and Mines, "Balance Energético Preliminar 2023: El Consumo Del Sector Industrial Creció 20%, Debido a La Puesta En Marcha De UPM II", 2023, https://www.gub.uy/ministerio-industriaenergia-mineria/comunicacion/noticias/balance-energeticopreliminar-2023-consumo-del-sector-industrial-crecio-20; Chile from National Electricity Coordinator, "Sistema Eléctrico Redujo 21% Sus Emisiones En 2023 Y Se Espera Que Siga Creciendo Participación De Energía Renovable Variable", 11 January 2024, https://www.coordinador.cl/novedades/ sistema-electrico-redujo-21-sus-emisiones-en-2023-yse-espera-que-siga-creciendo-participacion-de-energiarenovable-variable.
- 3 International Renewable Energy Agency, "Power System Flexibility for the Energy Transition: Overview for Policy Makers", 2018, https://www.irena.org/-/media/Files/ IRENA/Agency/%20%20%20%20Publication/2018/Nov/ IRENA\_Power\_system\_flexibility\_1\_2018.pdf; International Energy Agency, "Executive Summary – Electricity Grids and Secure Energy Transitions", 2023, https://www.iea.org/ reports/electricity-grids-and-secure-energy-transitions/ executive-summary.
- 4 Ember, "Global Electricity Review", 2024, https://emberclimate.org/app/uploads/2024/05/Report-Global-Electricity-Review-2024.pdf; International Energy Agency, "Executive Summary – Electricity Grids and Secure Energy Transitions", 2023, https://www.iea.org/reports/electricity-grids-andsecure-energy-transitions/executive-summary. See also REN21, "Renewables 2024 Global Status Report: Energy Supply Module", 2024, https://www.ren21.net/gsr-2024/ modules/energy\_supply/01\_global\_trends.
- 5 International Renewable Energy Agency, "Planning", accessed 2 July 2024, https://www.irena.org/Energy-Transition/Planning.

- Snapshot: Europe from the following sources: International 6 Energy Agency, "Electricity 2024", 2024, https://iea.blob.core. windows.net/assets/6b2fd954-2017-408e-bf08-952fdd62118a/ Electricity2024-Analysisandforecastto2026.pdf; Euronews, "From Heating Swimming Pools to Vertical Farms, Data Centres Are Proving Useful. But Is It Enough", 16 March 2023, https://www.euronews.com/green/2023/03/16/fromheating-swimming-pools-to-vertical-farms-data-centresare-proving-useful-but-is-it-en; Data Centre Dynamics, "QTS's Groningen Data Centre Contributes to District Heating in the Netherlands", 20 December 2022, https://www. datacenterdynamics.com/en/news/gtss-groningen-data-centercontributes-to-district-heating-in-the-netherlands; Digital Infra Network, "Windcloud – A Green Data Centre in the North of Germany", 18 November 2020, https://digitalinfranetwork.com/ windcloud-a-green-data-center-in-the-north-of-germany; Green Mountain, "Land-based Lobster Farming Will Use Waste Heat from Data Centre", 22 June 2021, https://greenmountain.no/datacenter-heat-reuse; Sandra Laville, "Energy from Data Centres Could Heat UK Swimming Pools After Green Investment", The Guardian, 15 January 2024, https://www.theguardian.com/ environment/2024/jan/15/energy-innovation-could-heat-150-ukswimming-pools-after-200m-investment; Vicky Allan, "Edinburgh University Data Centre to Power Heat Network", The Herald, 24 April 2024, https://www.heraldscotland.com/news/24274011. edinburgh-uni-use-data-centre-power-heat-network.
- International Renewable Energy Agency, "Sector Coupling in Facilitating Integration of Variable Renewable Energy in Cities", 2021, https://www.irena.org/-/media/Files/IRENA/ Agency/Publication/2021/Oct/IRENA\_Sector\_Coupling\_in\_ Cities\_2021.pdf.
- 8 International Energy Agency, "Planning and Strategies - Introduction to System Integration of Renewables", 2020, https://www.iea.org/reports/ introduction-to-system-integration-of-renewables/ planning-and-strategies.
- 9 International Energy Agency, "Planning and Strategies - Introduction to System Integration of Renewables", 2020, https://www.iea.org/reports/ introduction-to-system-integration-of-renewables/ planning-and-strategies.
- 10 German Federal Ministry for Economic Affairs and Climate Action, "What Exactly Is 'Grid Congestion'?" 2018, https:// www.bmwk-energiewende.de/EWD/Redaktion/EN/ Newsletter/2018/03/Meldung/direkt-account.html.

Energy Storage

11 International Energy Agency (IEA), "Capacity of Renewable Energy Projects in Different Development Stages in Connection Queues vs Actual Capacity Additions, 2022", Data & Statistics, accessed 14 March 2024, https://www.iea.org/data-andstatistics/charts/capacity-of-renewable-energy-projects-indifferent-development-stages-in-connection-queues-vs-actualcapacity-additions-2022; IEA, "Executive Summary – Electricity Grids and Secure Energy Transitions", 2023, https://www.iea. org/reports/electricity-grids-and-secure-energy-transitions/ executive-summary.

- 12 Henry Storey, "Better Late Than Never: Vietnam Releases 2021-30 Power Plan", Lowy Institute, 29 June 2023, https:// www.lowyinstitute.org/the-interpreter/better-late-nevervietnam-releases-2021-30-power-plan; Romain Zissler, "Curtailment Increases Across Japan: Economic Dispatch and Negative Prices Are Key Solutions", Renewable Energy Institute, 11 April 2024, https://www.renewable-ei.org/ en/activities/column/REupdate/20240411.php; Benjamin Wehrmann, "Curtailing of Renewable Power Increases in Germany in 2023 as Re-Dispatch Costs Recede", Clean Energy Wire, 9 April 2024, https://www.cleanenergywire.org/ news/curtailing-renewable-power-increases-germany-2023re-dispatch-costs-recede.
- 13 See references throughout Electricity Grids section.
- 14 BloombergNEF, "Energy Transition Investment Trends 2024", 2024, https://about.bnef.com/energy-transition-investment.
- 15 Pablo Hevia-Koch et al., "Co-operation Across Borders Is Key to Building Interconnected Power Systems of the Future", International Energy Agency, 16 August 2023, https://www. iea.org/commentaries/co-operation-across-borders-is-keyto-building-interconnected-power-systems-of-the-future.
- 16 See references throughout Regional Interconnections section.
- 17 "WATT", accessed 26 June 2024, https://watt-transmission.org.
- 18 John Carey, "Grid-Enhancing Technologies' Can Squeeze a Lot More Power from the Existing Electric Grid", Proceedings of the National Academy of Sciences 121, no. 4 (2024), https:// doi.org/10.1073/pnas.2322803121; Guangchun Ruan et al., "Data-Driven Energy Management of Virtual Power Plants: A Review", Advances in Applied Energy 14 (1 July 2024): 100170, https://doi.org/10.1016/j.adapen.2024.100170; Mou Mahmood et al., "A Comprehensive Study on Virtual Power Plants: Operations, Benefits, Challenges, and Future Trends", Journal of Recent Trends in Electrical Power System 7 (24 May 2024): 2584-2404, https://doi.org/10.5281/zenodo.11277516; Emi Bertoli, "Demand Response", International Energy

Agency, 11 July 2023, https://www.iea.org/energy-system/ energy-efficiency-and-demand/demand-response.

- 19 Rod Walton, "New Infrastructure Act Funding Release: DOE Allocates \$3.5B Toward Grid Resilience, Microgrids Nationwide", Microgrid Knowledge, 19 October 2023, https://www.microgridknowledge.com/government/ article/33013434/new-infrastructure-act-funding-release-35b-toward-grid-resilience-microgrids-nationwide; Kathy Hitchens, "Canadian Government, Hydro-Québec to Invest \$3.7 Million in Lac-Mégantic Microgrid Expansion", Microgrid Knowledge, 30 October 2023, https://www. microgridknowledge.com/community-microgrids/ article/33013939/canadian-government-hydro-quebec-toinvest-375-million-in-lac-megantic-microgrid-expansion.
- 20 Energy Institute, "Statistical Review of World Energy", 2024, https://www.energyinst.org/statistical-review.
- 21 Energy Institute, "Statistical Review of World Energy", 2024, https://www.energyinst.org/statistical-review.
- 22 International Hydropower Association, "2024 World Hydropower Outlook", 2024, https://www.hydropower.org/ publications/2024-world-hydropower-outlook.
- 23 Michael Barnard, "Climate Action Needs Less Electricity Storage Than You Think", Forbes, 28 August 2023, https:// www.forbes.com/sites/michaelbarnard/2023/08/28/climateaction-needs-less-electricity-storage-than-you-think.
- 24 International Renewable Energy Agency, "Sector Coupling in Facilitating Integration of Variable Renewable Energy in Cities", 2021, https://www.irena.org/-/media/Files/IRENA/ Agency/Publication/2021/Oct/IRENA\_Sector\_Coupling\_in\_ Cities\_2021.pdf.
- 25 REN21 Policy Database.
- 26 REN21 Policy Database.
- 27 International Energy Agency, "Grid Integration of Electric Vehicles: A Manual for Policy Makers", 2022, https://iea. blob.core.windows.net/assets/21fe1dcb-c7ca-4e32-91d4-928715c9d14b/GridIntegrationofElectricVehicles.pdf.
- 28 REN21 Policy Database.
- 29 International Energy Agency (IEA), "Capacity of Renewable Energy Projects in Different Development Stages in Connection Queues vs Actual Capacity Additions, 2022", Data & Statistics, accessed 14 March 2024, https://www. iea.org/data-and-statistics/charts/capacity-of-renewableenergy-projects-in-different-development-stages-inconnection-queues-vs-actual-capacity-additions-2022;



34 →

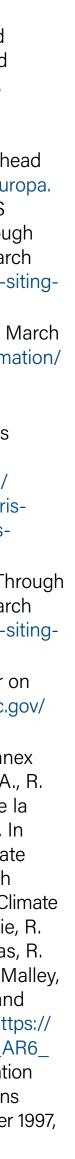
IEA, "Executive Summary – Electricity Grids and Secure Energy Transitions", 2023, https://www.iea.org/ reports/electricity-grids-and-secure-energy-transitions/ executive-summary.

- 30 Jules Scully, "Institutional Incongruity' in Vietnam Amid Ongoing Solar Curtailment", PV-Tech, 5 December 2022, https://www.pv-tech.org/institutional-incongruity-in-vietnamamid-ongoing-solar-curtailment.
- 31 Joseph Rand et al., "Queued Up: Characteristics of Power Plants Seeking Transmission Interconnection as of the End of 2020", Lawrence Berkeley National Laboratory, 21 May 2021, https://doi.org/10.2172/1784303.
- 32 Zsuzsanna Pató, "Gridlock in the Netherlands", Regulatory Assistance Project, February 2024, https://www.raponline. org/wp-content/uploads/2024/01/RAP-Pato-Netherlandsgridlock-2024.pdf; E.DIS Netz GmbH, "Netzausbauplan der E.DIS Netz GmbH nach § 14d EnWG", April 2024, https:// www.vnbdigital.de/gateway/files?serviceName=vnb&fileId= 6630debe99abd27c97c7cd38&preview=1.
- 33 International Energy Agency, "Electricity Grids and Secure Energy Transitions: Enhancing the Foundations of Resilient, Sustainable and Affordable Power Systems", 2023, https:// iea.blob.core.windows.net/assets/ea2ff609-8180-4312-8de9-494bcf21696d/ElectricityGridsandSecureEnergyTransitions.pdf.
- 34 International Energy Agency, "Electricity Grids and Secure Energy Transitions: Enhancing the Foundations of Resilient, Sustainable and Affordable Power Systems", 2023, https:// iea.blob.core.windows.net/assets/ea2ff609-8180-4312-8de9-494bcf21696d/ElectricityGridsandSecureEnergyTransitions.pdf.
- 35 International Energy Agency (IEA), "World Energy Investment 2023", 2023, https://iea.blob.core.windows. net/assets/8834d3af-af60-4df0-9643-72e2684f7221/ WorldEnergyInvestment2023.pdf; IEA, "Electricity Grids and Secure Energy Transitions: Enhancing the Foundations of Resilient, Sustainable and Affordable Power Systems", 2023, https://iea.blob.core.windows. net/assets/ea2ff609-8180-4312-8de9-494bcf21696d/ ElectricityGridsandSecureEnergyTransitions.pdf.
- 36 European Council, "Electricity Market Reform", 21 December 2023, https://www.consilium.europa.eu/en/policies/ electricity-market-reform.
- 37 European Council, "Electricity Market Reform", 21 December 2023, https://www.consilium.europa.eu/en/policies/electricitymarket-reform.

- 38 European Commission, "Commission Sets Out Actions to Accelerate the Roll-out of Electricity Grids", 28 November 2023, https://ec.europa.eu/commission/presscorner/detail/ en/ip\_23\_6044.
- 39 Yusuf Latief, "Dutch Network Operators Draw Up Grid-Focused National Action Plan", Smart Energy International, 18 January 2023, https://www.smart-energy.com/industrysectors/energy-grid-management/dutch-network-operatorsdraw-up-grid-focused-national-action-plan; European Commission, "Commission Sets Out Actions to Accelerate the Roll-out of Electricity Grids", 28 November 2023, https:// ec.europa.eu/commission/presscorner/detail/en/ip 23 6044.
- 40 Elia Group, "Princess Elisabeth Island", accessed 24 June 2024, https://www.elia.be/en/infrastructure-and-projects/ infrastructure-projects/princess-elisabeth-island.
- 41 US Department of Energy, "Biden-Harris Administration Announces \$3.5 Billion for Largest Ever Investment in America's Electric Grid, Deploying More Clean Energy, Lowering Costs, and Creating Union Jobs", 18 October 2023, https://www.energy. gov/articles/biden-harris-administration-announces-35-billionlargest-ever-investment-americas-electric.
- 42 Natural Resources Canada, "Smart Renewables and Electrification Pathways Program", 12 April 2021, https://natural-resources.canada.ca/climate-change/ green-infrastructure-programs/sreps/23566.
- 43 Government of Argentina, "Energía Presentó El Plan de Obras Eléctricas Para Todo El País", 14 June 2023, https://www. argentina.gob.ar/noticias/energia-presento-el-plan-de-obraselectricas-para-todo-el-pais; Planalto, "Brazilian Government Signs Energy Transmission Contracts Expecting BRL 21.7 Billion in Investments", 5 April 2024, https://www.gov.br/ planalto/en/latest-news/2024/04/brazilian-governmentsigns-energy-transmission-contracts-expecting-brl-21-7billion-in-investments; Greenberg Traurig LLP, "Latin America Energy Updates", May-June 2023, https://www.gtlaw.com/en/ insights/2023/7/actualizaciones-en-materia-energetica-enlatinoamerica-mayo-junio-2023.
- 44 Government of India, Press Information Bureau, "Year End Review 2023 of Ministry of New & Renewable Energy", 3 January 2024, https://pib.gov.in/PressReleasePage. aspx?PRID=1992732.
- 45 NHK, "Japan Plans Power Grid Expansion to Promote Renewable Energy", 25 March 2024, https://www3.nhk.or.jp/ nhkworld/en/news/20240325 21.

- 46 Department of Mineral Resources and Energy, Republic of South Africa, "Integrated Resource Plan, IRP 2023", 2023, https://www.dmr.gov.za/news-room/post/2150/integratedresource-plan-irp-2023.
  - 47 BloombergNEF, "Energy Transition Investment Trends 2024", 2024, https://about.bnef.com/energy-transition-investment.
  - 48 Bloomberg NEF, "Energy Transition Investment Trends 2024", 2024, https://about.bnef.com/energy-transition-investment. Figure 2 from idem.
  - 49 International Energy Agency, "World Energy Investment 2023", 2023, https://iea.blob.core.windows.net/assets/8834d3af-af60-4df0-9643-72e2684f7221/WorldEnergyInvestment2023.pdf.
  - 50 International Energy Agency, "World Energy Investment 2023", 2023, https://iea.blob.core.windows.net/assets/8834d3afaf60-4df0-9643-72e2684f7221/WorldEnergyInvestment2023. pdf; US Department of Energy, "Biden-Harris Administration Announces \$3.5 Billion for Largest Ever Investment in America's Electric Grid, Deploying More Clean Energy, Lowering Costs, and Creating Union Jobs", 18 October 2023, https://www.energy. gov/articles/biden-harris-administration-announces-35-billionlargest-ever-investment-americas-electric.
  - 51 International Energy Agency, "Rural Clean Energy Initiative & Support to Rural Energy Transition - Policies", 30 November 2022, https://www.iea.org/policies/16609-rural-clean-energyinitiative-support-to-rural-energy-transition.
  - 52 Jeff St. John, "California Has a New \$7.3B Plan to Fix Its Transmission Problems", Canary Media, 22 May 2023, https:// www.canarymedia.com/articles/transmission/california-hasa-new-7-3b-plan-to-fix-its-transmission-problems.
  - 53 International Energy Agency (IEA), "World Energy Investment 2023", 2023, https://iea.blob.core.windows. net/assets/8834d3af-af60-4df0-9643-72e2684f7221/ WorldEnergyInvestment2023.pdf; IEA, "World Energy Investment 2022", 2022, https://iea.blob.core.windows. net/assets/b0beda65-8a1d-46ae-87a2-f95947ec2714/ WorldEnergyInvestment2022.pdf.
  - 54 International Energy Agency, "World Energy Investment 2023", 2023, https://iea.blob.core.windows.net/ assets/8834d3af-af60-4df0-9643-72e2684f7221/ WorldEnergyInvestment2023.pdf.
  - 55 International Energy Agency, "EUR 41.9 Million for Modernisation of Electricity Grids – Policies", 20 April 2023, https://www.iea.org/policies/17188-eur-419-million-formodernisation-of-electricity-grids.

- 56 Ministers for the Department of Industry, Science and Resources, "Improving Energy Security, Reliability and Affordability", 25 October 2022, https://www.minister. industry.gov.au/ministers/husic/media-releases/ improving-energy-security-reliability-and-affordability.
- 57 European Commission, "Renewable Energy Roll-out Ahead of REPowerEU Anniversary", 13 May 2024, https://ec.europa. eu/commission/presscorner/detail/en/ip\_24\_2489; US Department of Energy, "Renewable Energy Siting Through Technical Engagement and Planning", accessed 25 March 2024, https://www.energy.gov/eere/renewable-energy-sitingthrough-technical-engagement-and-planning.
- 58 National Grid ESO, "Our Five-Point Plan", accessed 25 March 2024, https://www.nationalgrideso.com/industry-information/ connections/our-five-point-plan.
- 59 The White House, "FACT SHEET: Biden-Harris Administration Outlines Priorities for Building America's Energy Infrastructure Faster, Safer, and Cleaner", 10 May 2023, https://www.whitehouse.gov/briefing-room/ statements-releases/2023/05/10/fact-sheet-biden-harrisadministration-outlines-priorities-for-building-americasenergy-infrastructure-faster-safer-and-cleaner.
- 60 US Department of Energy, "Renewable Energy Siting Through Technical Engagement and Planning", accessed 25 March 2024, https://www.energy.gov/eere/renewable-energy-sitingthrough-technical-engagement-and-planning.
- 61 US Federal Energy Regulatory Commission, "Explainer on the Interconnection Final Rule", 2023, https://www.ferc.gov/ explainer-interconnection-final-rule.
- 62 Sidebar 1 from the following sources: IPCC, 2022: Annex II: Definitions, Units and Conventions [Al Khourdajie, A., R. van Diemen, W.F. Lamb, M. Pathak, A. Reisinger, S. de la Rue du Can, J. Skea, R. Slade, S. Some, L. Steg (eds)]. In IPCC, 2022: Climate Change 2022: Mitigation of Climate Change. Contribution of Working Group III to the Sixth Assessment Report of the Intergovernmental Panel on Climate Change [P.R. Shukla, J. Skea, R. Slade, A. Al Khourdajie, R. van Diemen, D. McCollum, M. Pathak, S. Some, P. Vyas, R. Fradera, M. Belkacemi, A. Hasija, G. Lisboa, S. Luz, J. Malley, (eds.)]. Cambridge University Press, Cambridge, UK and New York, NY, USA. doi: 10.1017/9781009157926.021 https:// www.ipcc.ch/report/ar6/wg3/downloads/report/IPCC\_AR6\_ WGIII Annex-II.pdf; United Nations Framework Convention on Climate Change, "Kyoto Protocol to the United Nations Framework Convention on Climate Change", 10 December 1997,





https://unfccc.int/documents/2409; Peter G. Simmonds et al., "The Increasing Atmospheric Burden of the Greenhouse Gas Sulfur Hexafluoride (SF6)", Atmospheric Chemistry and Physics 20, no. 12 (23 June 2020): 7271-90, https://doi.org/10.5194/ acp-20-7271-2020; Sheng Zhou, Fei Teng and Qing Tong, "Mitigating Sulfur Hexafluoride (SF6) Emission from Electrical Equipment in China", Sustainability 10, no. 7 (July 2018): 2402, https://doi.org/10.3390/su10072402; US Department of Energy, "G7 Energy Ministers Achieve Breakthroughs on Unabated Coal Phaseout, Global Energy Storage, and Phasing Out Harmful Non-CO2 Pollutants", 9 May 2024, https://www.energy.gov/articles/g7-energy-ministers-achievebreakthroughs-unabated-coal-phaseout-global-energystorage-and.

63 International Renewable Energy Agency (IRENA),, "World Energy Transitions Outlook 2022", 2022, https://www.irena. org/Digital-Report/World-Energy-Transitions-Outlook-2022; Lee Kasten, "Curtailment Is Not the Enemy", pv magazine International, 15 February 2023, https://www.pv-magazine. com/2023/02/15/curtailment-is-not-the-enemy. Box 2 from the following sources: Wind Energy Ireland, "Blog: 'Dispatch Down' and the Fight Against Climate Change", 3 September 2019, https://windenergyireland.com/latest-news/2526-dispatchdown-and-the-fight-against-climate-change; IRENA, "Dynamic Line Rating: Innovation Landscape Brief", 2020, https://www. irena.org/-/media/Files/IRENA/Agency/Publication/2020/ Jul/IRENA\_Dynamic\_line\_rating\_2020.pdf; Levente Rácz et al., "Performance Analysis of a Dynamic Line Rating System Based on Project Experiences", *Energies* 15, no. 3 (January 2022): 1003, https://doi.org/10.3390/en15031003; F. Gülşen Erdinç et al., "A Comprehensive Overview of Dynamic Line Rating Combined with Other Flexibility Options from an Operational Point of View", Energies 13, no. 24 (January 2020): 6563, https://doi.org/10.3390/en13246563; Manuel Hurtado et al., "Analysis of Wind Energy Curtailment in the Ireland and Northern Ireland Power Systems", 2023, https://www. researchgate.net/publication/368508053\_Analysis\_of\_Wind\_ Energy Curtailment in the Ireland and Northern Ireland Power\_Systems/fulltext/63ec50d331cb6a6d1d02533b/ Analysis-of-Wind-Energy-Curtailment-in-the-Ireland-and-Northern-Ireland-Power-Systems.pdf; Erin Schulte, "Korea's Jeju Island Is a Leader in Clean Energy. But It's Increasingly Having to Curtail Its Renewables", Inside Climate News, 28 August 2023, https://insideclimatenews.org/news/28082023/ korea-jeju-island-renewable-energy; Julian Spector, "A Huge Battery Has Replaced Hawaii's Last Coal Plant", Canary

Media, 10 January 2024, https://www.canarymedia.com/ articles/energy-storage/a-huge-battery-has-replaced-hawaiislast-coal-plant; National Grid ESO, "Draft Grid Code – Grid Forming Converter Specification", 3 September 2020, https:// www.nationalgrideso.com/document/159296/download; IRENA, "Grid Codes for Renewable Powered Systems", 2022, https://www.irena.org/-/media/Files/IRENA/Agency/ Publication/2022/Apr/IRENA\_Grid\_Codes\_Renewable\_ Systems\_2022.pdf; Ben Kroposki et al., "Specifications for Grid-Forming Inverter-Based Resources", UNIFI Consortium, 2023, https://www.energy.gov/sites/default/files/2023-09/ Specs%20for%20GFM%20IBRs%20Version%201.pdf; Florian Dörfler and Dominic Gross, "Control of Low-Inertia Power Systems", Annual Review of Control, Robotics, and Autonomous Systems 6, no. 1 (3 May 2023): 415-445, https:// doi.org/10.1146/annurev-control-052622-032657; Xiugiang He et al., "Quantitative Stability Conditions for Grid-Forming Converters With Complex Droop Control", IEEE Transactions on Power Electronics, 22 May 2024, https://doi.org/10.1109/ TPEL.2024.3404251.

- 64 International Renewable Energy Agency, "World Energy Transitions Outlook 2022", 2022, https://www.irena.org/ Digital-Report/World-Energy-Transitions-Outlook-2022; Lee Kasten, "Curtailment Is Not the Enemy", pv magazine International, 15 February 2023, https://www.pv-magazine. com/2023/02/15/curtailment-is-not-the-enemy.
- 65 Henry Storey, "Better Late Than Never: Vietnam Releases 2021-30 Power Plan", Lowy Institute, 29 June 2023, https://www.lowyinstitute.org/the-interpreter/ better-late-never-vietnam-releases-2021-30-power-plan.
- 66 Romain Zissler, "Curtailment Increases Across Japan: Economic Dispatch and Negative Prices Are Key Solutions", Renewable Energy Institute, 11 April 2024, https://www.renewable-ei.org/ en/activities/column/REupdate/20240411.php.
- 67 Der Spiegel. 2024. "Energiewende: Engpässe Im Stromnetz Kosteten 2023 Knapp 3,1 Milliarden Euro," April 8, 2024, sec. Wirtschaft. https://www.spiegel.de/wirtschaft/netzausbauengpaesse-im-stromnetz-kosteten-2023-knapp-3-1milliarden-euro-a-fee2a9d8-6351-4387-9c34-68414d2e76a4; Bundesnetzagentur für Elektrizität, Gas, Telekommunikation, Post und Eisenbahnen, and Bundeskartellamt, 2023. Review of Marktbeobachtung, Monitoringbericht 2023, Monitoringbericht Gemäß § 63 Abs. 3 I. V. M. § 35 EnWG Und § 48 Abs. 3 I. V. M. § 53 Abs. 3 GWB. Accessed July 19, 2024. https://data.bundesnetzagentur.de/Bundesnetzagentur/

SharedDocs/Mediathek/Monitoringberichte/ MonitoringberichtEnergie2023.pdf.

- 68 Pablo Hevia-Koch et al., "Co-operation Across Borders Is Key to Building Interconnected Power Systems of the Future", International Energy Agency, 16 August 2023, https://www. iea.org/commentaries/co-operation-across-borders-is-keyto-building-interconnected-power-systems-of-the-future.
- 69 Southeast Asia Development Solutions, "Energy Ministers Push for Expansion of ASEAN Power Grid and Trans-ASEAN Gas Pipeline", 7 November 2023, https://seads.adb.org/ solutions/energy-ministers-push-expansion-asean-powergrid-and-trans-asean-gas-pipeline. Snapshot: South-East Asia from the following sources: International Renewable Energy Agency, "Working in Southeast Asia", accessed 7 June 2024, https://www.irena.org/Energy-Transition/Countryengagement/Regional-Initiatives/Work-in-Southeast-Asia; International Energy Agency, "Southeast Asia Energy Outlook 2022", 2022, https://www.iea.org/reports/southeast-asiaenergy-outlook-2022/key-findings; Mirza Sadaqat Huda, Sharon Seah and Qiu Jiahui, "Accelerating the ASEAN Power Grid 2.0: Lessons from the Lao PDR-Thailand-Malaysia-Singapore Power Integration Project (LTMS-PIP)", ISEAS – Yusof Ishak Institute, 2023, https://www.iseas.edu. sg/wp-content/uploads/2023/11/2023-LTMS-PIP-Policy-Report-FA-V2-Online.pdf; Government of Singapore, "COP28 Singapore Pavilion | Lao-PDR-Thailand-Malaysia-Singapore Power Integration Project (LTMS-PIP)", 2024, https://www. cop-pavilion.gov.sg/about/green-initiatives/mitigation/ltmspip; Robert Davis, "ADB and EMA of Singapore Partner to Promote Clean Energy", Asian Development Bank, 11 July 2023, https://www.adb.org/news/adb-and-ema-singaporepartner-promote-clean-energy; International Energy Agency, "Low-Emissions Sources of Electricity | Net Zero Emissions Guide", 26 September 2023, https://www.iea.org/reports/ low-emissions-sources-of-electricity; Dylan Loh, "Singapore Taps Vietnam, Indonesia and Malaysia for Low-Carbon Energy", Nikkei Asia, 27 October 2023, https://asia.nikkei. com/Business/Energy/Singapore-taps-Vietnam-Indonesiaand-Malaysia-for-low-carbon-energy; Quah Say Jye and Tan Kway Guan, "Singapore: Asia-Pacific's Renewable Energy Hub?" Global Is Asian, January 2024, https://lkyspp.nus.edu. sg/gia/article/singapore-asia-pacific-s-renewable-energy-hub; Alana Ballagh, "Development Partners' Role in Diversifying Renewables in Lao PDR", Stimson Center, 20 September 2023, https://www.stimson.org/2023/development-partners-role-in-

diversifying-renewables-in-lao-pdr; Monsoon Wind, "Asean's Largest Wind Power Project", accessed 7 June 2024, https:// monsoonwindasia.com; Power Technology, "Monsoon Wind Farm, Laos", May 2023, https://www.power-technology.com/ projects/monsoon-wind-farm-laos.

- 70 Sarthak Takyar, "Building a Resilient Network: Draft NEP 2023 Outlines the Perspective Transmission Plan", Renewable Watch, 1 April 2024, https://renewablewatch.in/2024/04/01/ building-a-resilient-network-draft-nep-2023-outlines-theperspective-transmission-plan.
- 71 Celtic Interconnector, "Construction Commences on Celtic Interconnector Project", 2 November 2023, https://www. celticinterconnector.eu/ga/construction-commenceson-celtic-interconnector-project; European Union, "REGULATION (EU) 2018/1999 OF THE EUROPEAN PARLIAMENT AND OF THE COUNCIL of 11 December 2018 on the Governance of the Energy Union and Climate Action, amending Regulations (EC) No 663/2009 and (EC) No 715/2009 of the European Parliament and of the Council, Directives 94/22/EC, 98/70/EC, 2009/31/EC, 2009/73/EC, 2010/31/EU, 2012/27/EU and 2013/30/EU of the European Parliament and of the Council, Council Directives 2009/119/EC and (EU) 2015/652 and repealing Regulation (EU) No 525/2013 of the European Parliament and of the Council", Official Journal of the European Union, 21 December 2018, https://eur-lex.europa.eu/eli/reg/2018/1999/ oj; European Commission, "EU wide assessment of the draft updated National Energy and Climate Plans: An important step towards the more ambitious 2030 energy and climate objectives under the European Green Deal and RePowerEU", 18 December 2023, https://commission. europa.eu/system/files/2023-12/EU-wide\_assessment\_ draft\_updated\_National\_Energy\_Climate\_Plans\_2023.pdf.
- 72 Michelle Lewis, "A New 1 GW Subsea Cable Will Move Clean Energy Between Italy and Greece", Electrek, 11 October 2023, https://electrek.co/2023/10/11/ subsea-cable-italy-greece.
- 73 European Commission, "CEF Energy: ELMED Celebrates Its Grant Agreement at the PCI Energy Days", 5 December 2023, https://cinea.ec.europa.eu/news-events/news/cef-energy-elmedcelebrates-its-grant-agreement-pci-energy-days-2023-12-05\_en.
- 74 International Energy Agency, "Egypt-Saudi Electricity Interconnection Project - Policies", 4 April 2022, https://www.iea.org/policies/14291-egypt-saudielectricity-interconnection-project; Global Transmission

36 →

Report, "Saudi Arabia-Egypt Interconnection Makes Progress", 12 June 2023, https://globaltransmission.info/ saudi-arabia-egypt-interconnection-makes-progress.

- 75 African Union Development Agency, "Dakar Financing Summit 2023: Paving the Way for Sustainable Infrastructure Development in Africa", 11 March 2024, https://www.nepad. org/news/dakar-financing-summit-2023-paving-waysustainable-infrastructure-development-africa.
- 76 African Union Development Agency, "Dakar Financing Summit 2023: Paving the Way for Sustainable Infrastructure Development in Africa", 11 March 2024, https://www.nepad.org/ news/dakar-financing-summit-2023-paving-way-sustainableinfrastructure-development-africa; Financial Insights, "ZESCO Declares 1,000MW Surplus in Power Generation Capacity!' 20 July 2022, https://fizambia.com/zesco-declares-1000mwsurplus-in-power-generation-capacity; Open Zambia, "Zambia-Tanzania-Kenya Interconnector Project Complete by 2026", 7 April 2024, https://www.openzambia.com/ politics/2024/4/7/zambia-tanzania-kenya-interconnectorproject-complete-by-2026; World Bank, "Development Projects: Mozambique - Malawi Regional Interconnector Project – P164354", accessed 16 June 2024, https://projects. worldbank.org/en/projects-operations/project-detail/P164354.
- 77 Petroenergy, "Peru Assumes Pro-Tempore Coordination of the Andean Electric Interconnection System", 11 May 2023, https:// www.petroenergia.info/post/per%C3%BA-asumi%C3%B3-lacoordinaci%C3%B3n-pro-t%C3%A9mpore-del-sistema-deinterconexi%C3%B3n-el%C3%A9ctrica-andina.
- 78 Ministry of Mines and Energy, Government of Paraguay, "Technical Meeting of the Southern Energy Integration System (SIESUR)", 29 March 2023, https://www.ssme.gov.py/ vmme/index.php?option=com\_content&view=article&id=215 1:reunion-tecnica-del-sistema-de-integracion-energetica-delsur-siesur&catid=96:sample-news&Itemid=552.
- 79 Sean Wolfe, "DOE Commits to \$1.3B Transmission Buildout". POWERGRID International, 30 October 2023, https://www.power-grid.com/td/transmission/ doe-commits-to-1-3b-transmission-buildout.
- 80 US Department of Energy (DOE), "National Transmission Needs Study", October 2023, https://www.energy.gov/ sites/default/files/2023-12/National%20Transmission%20 Needs%20Study%20-%20Final\_2023.12.1.pdf; DOE, "DOE Transmission Interconnection Roadmap: Transforming Bulk Transmission Interconnection by 2035", April 2024, https://www.energy.gov/sites/default/files/2024-04/i2X%20

Transmission%20Interconnection%20Roadmap\_1.pdf.

- 81 Green Grids Initiative, "Principles for Interconnector Develop accessed 16 June 2024, https://www.greengridsinitiative.net, ugd/67825b 9855d6c1dfa54e449bf99be50d5e672b.pdf.
- 82 International Renewable Energy Agency, "Dynamic Line Rating: Innovation Landscape Brief", 2020, https://www. irena.org/-/media/Files/IRENA/Agency/Publication/2020/Jul/ IRENA\_Dynamic\_line\_rating\_2020.pdf.
- 83 "WATT", accessed 26 June 2024, https://watt-transmission. org; Line Vision Inc., "Dynamic Line Ratings: An Innovative Tool for Increasing Grid Capacity", 3 August 2023, https:// www.linevisioninc.com/news/dynamic-line-ratings-aninnovative-tool-for-increasing-grid-capacity.
- 84 Srishti Slaria, Molly Robertson and Karen Palmer, "Expanding the Possibilities: When and Where Can Grid-Enhancing Technologies, Distributed Energy Resources, and Microgrids Support the Grid of the Future?" Resources for the Future, 2023, https://www.rff.org/publications/reports/expandingthe-possibilities-when-and-where-can-grid-enhancingtechnologies-distributed-energy-resources-and-microgridssupport-the-grid-of-the-future; John Carey, "Grid-Enhancing Technologies' Can Squeeze a Lot More Power from the Existing Electric Grid", Proceedings of the National Academy of Sciences 121, no. 4 (2024), https://doi.org/10.1073/pnas.2322803121.
- 85 "WATT", accessed 26 June 2024, https://watt-transmission. org; Roberto Castro, "Smart Wires Technology Selected for Two New Projects Under the DOE's GRIP Program", Smart Wires, 11 December 2023, https://www.smartwires. com/2023/10/19/smartvalves-included-in-two-new-projectsawarded-under-the-does-grip-program.
- 86 Katie Mulvaney et al., "GETting Interconnected in PJM", RMI, 2024, https://rmi.org/wp-content/uploads/ dlm\_uploads/2024/02/GETs\_insight\_brief\_v3.pdf.
- 87 "WATT", accessed 26 June 2024, https://watt-transmission.org.
- 88 Katie Mulvaney et al., "GETting Interconnected in PJM", RMI, 2024, https://rmi.org/wp-content/uploads/ dlm\_uploads/2024/02/GETs\_insight\_brief\_v3.pdf.
- 89 John Carey, "Grid-Enhancing Technologies' Can Squeeze a Lot More Power from the Existing Electric Grid", Proceedings of the National Academy of Sciences 121, no. 4 (2024), https:// doi.org/10.1073/pnas.2322803121.
- 90 International Energy Agency, "Electricity Grids and Secure Energy Transitions Enhancing the Foundations of Resilient, Sustainable and Affordable Power Systems", 2023, https://

| m  | nent", |  |
|----|--------|--|
| /_ | files/ |  |
|    |        |  |
| •  |        |  |

iea.blob.core.windows.net/assets/ea2ff609-8180-4312-8de9-494bcf21696d/ElectricityGridsandSecureEnergyTransitions.pdf.

- 91 Annie Ropeik, "Maine Utilities Eye Move to Time-Varying Electric Rates to Boost Electrification", Canary Media, 14 November 2023, https://www.canarymedia.com/articles/ utilities/maine-utilities-move-toward-time-varying-electricrates-to-boost-electrification.
- 92 National Grid ESO, "Five-Year View of TNUoS Tariffs for 2023/24 to 2027/28", July 2022, https://www.nationalgrideso. com/document/248611/download
- 93 Táczi, István, Bálint Sinkovics, István Vokony, and Bálint Hartmann. 2021. "The Challenges of Low Voltage Distribution System State Estimation – an Application Oriented Review." Energies 14 (17): 5363. https://doi.org/10.3390/en14175363.
- 94 VDE, "Beauftragung einer VDE FNN Studie zur standardisierten Durchführung von Netzzustandsermittlungen in der Niederspannung", 6 December 2023, https://www.vde.com/ de/fnn/aktuelles/2023-11-10-studie-netzzustandsermittlung.
- 95 VDE, "Beauftragung einer VDE FNN Studie zur standardisierten Durchführung von Netzzustandsermittlungen in der Niederspannung", 6 December 2023, https://www.vde.com/ de/fnn/aktuelles/2023-11-10-studie-netzzustandsermittlung
- 96 Emi Bertoli, "Demand Response", International Energy Agency, 11 July 2023, https://www.iea.org/energy-system/ energy-efficiency-and-demand/demand-response.
- 97 Emi Bertoli, "Demand Response", International Energy Agency, 11 July 2023, https://www.iea.org/energy-system/ energy-efficiency-and-demand/demand-response.
- 98 National Grid ESO, "Demand Flexibility Service (DFS)", accessed 8 July 2024, https://www.nationalgrideso.com/ industry-information/balancing-services/demand-flexibilityservice-dfs.
- 99 National Grid ESO, "Demand Flexibility Service (DFS)", accessed 8 July 2024, https://www.nationalgrideso.com/ industry-information/balancing-services/demand-flexibilityservice-dfs.
- 100 RTE, "Demand Response Call for Tenders", 12 January 2024, https://www.rte-france.com/en/newsroom/demandresponse-call-tenders; RTE, "Résultats de l'AOE 2024", 2024, https://assets.rte-france.com/prod/public/2024-01/2024-01-12-rapport-synthese-aoe-2024.pdf.
- 101 Emi Bertoli, "Demand Response", International Energy Agency, 11 July 2023, https://www.iea.org/energy-system/ energy-efficiency-and-demand/demand-response.

- 102 Emi Bertoli, "Demand Response", International Energy Agency, 11 July 2023, https://www.iea.org/energy-system/ energy-efficiency-and-demand/demand-response.
- 103 Emi Bertoli, "Demand Response", International Energy Agency, 11 July 2023, https://www.iea.org/energy-system/ energy-efficiency-and-demand/demand-response.
- 104 Government of South Australia, Energy & Mining, "Air Conditioners Regulation Change", 14 December 2022, https:// www.energymining.sa.gov.au/industry/energy-efficiency-andproductivity/air-conditioners-regulation-change.
- 105 German Federal Ministry for Economic Affairs and Climate Action, "The Cabinet Adopts Relaunch of the Digitisation of the Energy Transition and Paves the Way for Accelerated Smart Meter Rollout", 11 January 2024, https://www.bmwk.de/ Redaktion/EN/Pressemitteilungen/2023/01/20230111-the-cabinetadopts-relaunch-of-the-digitisation-of-the-energy-transitionand-paves-the-way-for-accelerated-smart-meter-rollout.html.
- 106 Australian Energy Market Commission, "Review of the Regulatory Framework for Metering Services", 30 August 2023, https://www.aemc.gov.au/sites/default/files/2023-08/ emo0040\_-\_metering\_review\_-\_final\_report.pdf.
- 107 Australian Energy Market Commission, "Accelerating Smart Meter Deployment – Draft Determination", 18 April 2024, https://oia.pmc.gov.au/published-impact-analyses-and-reports/ accelerating-smart-meter-deployment-draft-determination.
- 108 BNamericas, "Paraná's Copel Claims 500,000 People Using Smart Meters", 29 May 2023, https://www.bnamericas.com/en/ news/paranas-copel-claims-500000-people-using-smart-meters.
- 109 Ministry of Industry, Energy and Mines, "Uruguay Inauguró Su Medidor Inteligente Un Millón, Un Ejemplo de Liderazgo Uruguayo En Tecnología Digital En El Mundo", 17 March 2023, https://www.gub.uy/ministerio-industria-energia-mineria/ comunicacion/noticias/uruguay-inauguro-su-medidorinteligente-millon-ejemplo-liderazgo-uruguayo.
- 110 Climate Investment Funds, "CIF Countries: Costa Rica", accessed 25 June 2024, https://www.cif.org/country/costa-rica.
- 111 CRISIL Ratings, "Rs 1.5 Lakh Cr Smart Meter Rollout Can Recharge Power Distribution", 28 March 2024, https:// www.crisilratings.com/en/home/newsroom/pressreleases/2024/03/rs-1-5-lakh-cr-smart-meter-rollout-canrecharge-power-distribution.html; Genus Power Infrastructures Ltd., "Comparison Between Smart Postpaid and Prepaid Metering", 10 March 2023, https://genuspower.com/ comparison-between-smart-postpaid-and-prepaid-metering.





 $\rightarrow$ 

- 112 Electrical & Power Review, "Smart Metering Amendment in India Sparks Shift", 28 June 2023, https://www.eprmagazine.com/ news/smart-metering-amendment-in-india-sparks-shift; CRISIL Ratings, "Rs 1.5 Lakh Cr Smart Meter Rollout Can Recharge Power Distribution", 28 March 2024, https://www.crisilratings. com/en/home/newsroom/press-releases/2024/03/rs-1-5-lakhcr-smart-meter-rollout-can-recharge-power-distribution.html.
- 113 Electrical & Power Review, "Smart Metering Amendment in India Sparks Shift", 28 June 2023, https://www.eprmagazine. com/news/smart-metering-amendment-in-india-sparks-shift.
- 114 Electrical & Power Review, "Smart Metering Amendment in India Sparks Shift", 28 June 2023, https://www.eprmagazine. com/news/smart-metering-amendment-in-india-sparks-shift.
- 115 Government of the UK, "Energy Security Bill Factsheet: Smart Metering", 1 September 2023, https://www.gov.uk/ government/publications/energy-security-bill-factsheets/ energy-security-bill-factsheet-smart-metering.
- 116 UK Parliament, "Update on the Rollout of Smart Meters", 20 October 2023, https://publications.parliament.uk/pa/cm5803/ cmselect/cmpubacc/1332/report.html#footnote-075-backlink.
- 117 Guangchun Ruan et al., "Data-Driven Energy Management of Virtual Power Plants: A Review", Advances in Applied Energy 14 (1 July 2024): 100170, https://doi.org/10.1016/j.adapen.2024.100170; Mou Mahmood et al., "A Comprehensive Study on Virtual Power Plants: Operations, Benefits, Challenges, and Future Trends", Journal of Recent Trends in Electrical Power System 7 (24 May 2024): 2584-2404, https://doi.org/10.5281/zenodo.11277516.
- 118 Guangchun Ruan et al., "Data-Driven Energy Management of Virtual Power Plants: A Review", Advances in Applied Energy 14 (1 July 2024): 100170, https://doi.org/10.1016/j.adapen.2024.100170; Mou Mahmood et al., "A Comprehensive Study on Virtual Power Plants: Operations, Benefits, Challenges, and Future Trends", Journal of Recent Trends in Electrical Power System 7 (24 May 2024): 2584-2404, https://doi.org/10.5281/zenodo.11277516.
- 119 **Table 1** based on Centrica, "Annual Report 2022", https:// centricaenergy.com/wp-content/uploads/2023/06/Centrica-Energy-Trading-Annual-Report-2022.pdf, accessed June 2024; Statkraft, "Statkraft at Hannover Messe - Taking part in pioneering the green industrial transition", April 2024, https:// www.statkraft.com/newsroom/news-and-stories/2024/ statkraft-at-hannover-messe--taking-part-in-pioneeringthe-green-industrial-transition/; International Hydropower Association, "Statkraft", 2022, https://www.hydropower. org/our-members/statkraft#:~:text=The%20company's%20 total%20installed%20capacity,or%20partly%20owned%20

by%20Statkraft.; Enerdata, "Statkraft's power generation and capacity slightly increased in 2023 (Norway)", March 2024, https://www.enerdata.net/publications/daily-energy-news/ statkrafts-power-generation-and-capacity-slightly-increased-2023-norway.html; Next Kraftwerke, 'The Power of Many', accessed 17 May 2024, https://www.next-kraftwerke.com/ vpp; Enel, "Navigating the Energy Transition: A Look Back at 2023", November 2023, AGL Energy Limited, "Annual Report 2023", August 10, 2023, https://www.enelx.com/jp/en/ resources/dr-record-2023; John Perry, 'AutoGrid and Puget Sound Energy Combat Climate Change with Virtual Power Plants', November 2023, https://www.prnewswire.com/ news-releases/autogrid-and-puget-sound-energy-combatclimate-change-with-virtual-power-plants-301985139.html; Tom Grimwood, 'Flexitricity's Virtual Power Plant Grows to More than 1GW', Utility Week, 12 January 2024, https:// utilityweek.co.uk/flexitricitys-virtual-power-plant-grows-tomore-than-1gw/; Alexandra Pony, 'Google's Nest Renew and OhmConnect Combine to Form Renew Home, the Nation's Largest Residential Virtual Power Plant', Utility Dive, May 2024, https://www.utilitydive.com/press-release/20240508googles-nest-renew-and-ohmconnect-combine-to-formrenew-home-the-nations/; J. St. John, "OhmConnect Bets \$100M That Free Smart Thermostats Can Prevent Summer Blackouts in California", Canary Media, June 15, 2021, https:// www.canarymedia.com/articles/grid-edge/ohmconnects-100m-bet-on-1-million-freethermostats-to-save-californiafrom-summer-blackouts; Derick Lila, 'Tesla Will Soon Launch Virtual Power Plants Using Powerwalls in Texas and Puerto Rico under Its New Tesla Electric Business', PV Buzz Media (blog), June 2023, https://pvbuzz.com/tesla-launch-virtualpower-plants-powerwalls-texas-and-puerto-rico/; John Weaver, 'Tesla Powerwalls in California Join the Movement to Create Virtual Power Plants', July 2021, https://www. pv-magazine.com/2021/07/26/tesla-powerwalls-in-californiajoin-the-movement-to-create-virtual-power-plants/; Robert Walton, '2 Tesla Virtual Power Plants Cleared to Provide Energy to Texas Electric Grid', Utility Drive, August 2023, https://www.utilitydive.com/news/tesla-virtual-power-plantsvpp-ercot-puc-texas-grid/691713/; AGL, "Annual Reports | Investors | About AGL", August 10, 2023 https://www.agl. com.au/content/dam/digital/agl/documents/about-agl/ investors/2023/230810-agl-energy-limited-annual-report-2023-4-4-asx.pdf.

120 Yahoo Finance, "Global Virtual Power Plant Market Report 2024: A \$6.2 Billion Industry by 2028, Driven by Rising

Investments in Adopting Smart Grids", 30 April 2024, https://finance.yahoo.com/news/global-virtual-power-plantmarket-124000811.html; Yahoo Finance, "Global Virtual Power Plant Market Analysis 2023-2033 – Reshaping the Future of Power Generation and Distribution", 18 December 2023, https://finance.yahoo.com/news/global-virtual-power-plantmarket-120800763.html; Yahoo Finance, "Global Virtual Power Plant Market Set to Surge with 23.4% CAGR by 2029, Driven by Mixed Asset Technology and Industrial Sector Demand", 27 February 2024, https://finance.yahoo.com/news/globalvirtual-power-plant-market-163300952.html; Proficient Market Insights, "Virtual Power Plant System Market", 12 June 2024, https://www.proficientmarketinsights.com/market-reports/ virtual-power-plant-system-market-1043.

- 121 Enerdata, "Statkraft's Power Generation and Capacity Slightly Increased in 2023 (Norway)", 5 March 2024, https://www. enerdata.net/publications/daily-energy-news/statkraftspower-generation-and-capacity-slightly-increased-2023norway.html; Statkraft, "Virtual Power Plants", accessed 1 July 2024, https://www.statkraft.com/what-we-offer/ energy-flexibility-management/virtual-power-plants.
- 122 Cameron Murray, "Sonnen's German Battery VPP Reaches 250MWh, Expects 1GWh in Next Few Years", Energy Storage News, 21 August 2023, https://www.energy-storage.news/ sonnen-german-battery-vpp-reaches-250mwh-expects-1gwhin-next-few-years; Yusuf Latief, "Germany's Sonnen Announces 250MWh VPP as 'Europe's Largest'", Smart Energy International, 18 August 2023, https://www.smart-energy.com/regional-news/ europe-uk/germanys-sonnen-announces-250mwh-vpp-aseuropes-largest; Sonnen, "Sonnen to Build Europe's Largest Virtual Home Battery Storage Solution", 17 August 2023, https:// sonnengroup.com/press/europes-largest-vpp.
- 123 Tom Grimwood, "Flexitricity's Virtual Power Plant Grows to More than 1GW", Utility Week, 12 January 2024, https://utilityweek.co. uk/flexitricitys-virtual-power-plant-grows-to-more-than-1gw.
- 124 Anne Fischer, "50 States of Grid Modernization", pv magazine, 3 May 2024, https://pv-magazine-usa. com/2024/05/03/50-states-of-grid-modernization; Brian Lips, "What Are States Doing to Make Virtual Power Plants a Reality?" NC Clean Energy Technology Center, 26 April 2024, https://nccleantech.ncsu.edu/2024/04/26/ what-are-states-doing-to-make-virtual-power-plants-areality; Brian Martucci, "Bidirectional EV Charging, VPP Bill Passes Maryland Assembly, Heads to Governor's Desk", Utility Dive, 8 April 2024, https://www.utilitydive.com/news/

bidirectional-ev-charging-virtual-power-plant-vpp-bill-passesmaryland-assembly/712548.

- 125 Robert Zullo, "Valuable and Largely Overlooked:' Interest in Virtual Power Plants Grows", Colorado Newsline, 10 April 2024, https://coloradonewsline.com/2024/04/10/valuable-andlargely-overlooked-interest-in-virtual-power-plants-grows.
- 126 Robert Walton, "Sunrun to Develop 17-MW Virtual Power Plant for Puerto Rico's Electric Utility, Connecting 7,000 Homes", Utility Dive, 2 November 2022, https://www.utilitydive.com/news/ sunrun-virtual-power-plant-vpp-puerto-rico-luma/635550.
- 127 Carbon Credits.com, "Power Play: California's Virtual Power Plant Revolution", 22 April 2024, https://carboncredits.com/ power-play-californias-virtual-power-plant-revolution.
- 128 Nitsana Bellehsen, "VPPs: Making SolarEdge Home Batteries an Even Better Investment", 3 January 2024, https://www. solaredge.com/fr/solaredge-blog/vpp.
- 129 Garrett Hering, "Call to Action' on Virtual Power Plants Resonates Across US Grid", 2 January 2024, https://www. spglobal.com/marketintelligence/en/news-insights/latestnews-headlines/call-to-action-on-virtual-power-plantsresonates-across-us-grid-79649945.
- 130 Alexandra Pony, "Google's Nest Renew and OhmConnect Combine to Form Renew Home, the Nation's Largest Residential Virtual Power Plant", Utility Dive, 8 May 2024, https://www. utilitydive.com/press-release/20240508-googles-nest-renewand-ohmconnect-combine-to-form-renew-home-the-nations.
- 131 Barry van Wyk, "A Virtual Power Plant Boom Is Starting in China", The China Project, 18 July 2022, https://thechinaproject. com/2022/07/18/a-virtual-power-plant-boom-is-starting-in-china.
- 132 State Council of the People's Republic of China, "China's Virtual Power Plants Pave Way for Green Energy Transition", 8 April 2024, https://english.www.gov.cn/news/202404/08/ content\_WS66138e0fc6d0868f4e8e5da1.html; China Daily, "Virtual Power Plant' Makes Good Use of New Energy", 21 June 2024, https://www.chinadaily.com.cn/a/202406/21/ WS6674db19a31095c51c50a19b.html.
- 133 Ilkhan Ozsevim, "Top 10 Microgrid-As-a-Service (Maas) Companies", Data Centre Magazine, 6 April 2023, https://datacentremagazine.com/articles/ top-10-microgrid-as-a-service-maas-companies
- 134 Department of Energy, Grid Deployment Office, US "Increasing Real-Time Responses Via Adaptive Networked Microgrids", 2023, https://www.energy.gov/ sites/default/files/2023-11/DOE\_GRIP\_2076\_DTE%20







Electric%20Corp\_v4\_RELEASE\_508.pdf; Rod Walton, "New Infrastructure Act Funding Release: DOE Allocates \$3.5B Toward Grid Resilience, Microgrids Nationwide", Microgrid Knowledge, 19 October 2023, https://www. microgridknowledge.com/government/article/33013434/ new-infrastructure-act-funding-release-35b-towardgrid-resilience-microgrids-nationwide; Kathy Hitchens, "Roundup: New Microgrid Projects Receive Millions in Federal GRIP Funding", Microgrid Knowledge, 30 October 2023, https://www.microgridknowledge.com/utility-microgrids/ article/33013830/roundup-new-microgrid-projects-receivemillions-in-federal-grip-funding; Eurelectric, "Local Energy System in Simris", 1 January 2001, https://www.eurelectric.org/ stories/dso/local-energy-system-in-simris.

- 135 Global Market Insights, "Grid Connected Microgrid Market Size, Growth Outlook 2024-2032", February 2024, https://www.gminsights.com/industry-analysis/ grid-connected-microgrid-market.
- 136 Rod Walton, "New Infrastructure Act Funding Release: DOE Allocates \$3.5B Toward Grid Resilience, Microgrids Nationwide", Microgrid Knowledge, 19 October 2023, https://www.microgridknowledge.com/government/ article/33013434/new-infrastructure-act-funding-release-35b-toward-grid-resilience-microgrids-nationwide.
- 137 Kathy Hitchens, "Oak Ridge National Lab Microgrid Orchestrator to Create Grid of Microgrids in Puerto Rico", Microgrid Knowledge, 14 November 2023, https://www. microgridknowledge.com/remote-and-island-microgrids/ article/33014929/ornl-microgrid-orchestrator-to-create-gridof-microgrids-in-puerto-rico.
- 138 Maximiliano Ferrariben Ollis, Michael Starke and Arturo Massol-Deyá, "Why the Next Microgrids Will Be Well Connected", IEEE Spectrum, 16 September 2023, https:// spectrum.ieee.org/microgrid.
- 139 Kathy Hitchens, "Canadian Government, Hydro-Québec to Invest \$3.7 Million in Lac-Mégantic Microgrid Expansion", Microgrid Knowledge, 30 October 2023, https://www. microgridknowledge.com/community-microgrids/ article/33013939/canadian-government-hydro-quebec-toinvest-375-million-in-lac-megantic-microgrid-expansion.
- 140 Kathy Hitchens, "Canadian Government, Hydro-Québec to Invest \$3.7 Million in Lac-Mégantic Microgrid Expansion", Microgrid Knowledge, 30 October 2023, https://www.microgridknowledge. com/community-microgrids/article/33013939/

canadian-government-hydro-quebec-to-invest-375-milli lac-megantic-microgrid-expansion.

- 141 Ilkhan Ozsevim, "Top 10 Microgrid-As-a-Service (Maas) Companies", Data Centre Magazine, 6 April 2023, https:// datacentremagazine.com/articles/top-10-microgrid-as-a service-maas-companies; Katharine Gammon, "Review Putting a Microgrid in Jail", Fast Company, 26 July 2012, ht www.fastcompany.com/1680251/putting-a-microgrid-in-j
- 142 Ilkhan Ozsevim, "Top 10 Microgrid-As-a-Service (Maas) Companies", Data Centre Magazine, 6 April 2023, https://datacentremagazine.com/articles/ top-10-microgrid-as-a-service-maas-companies.
- 143 AZZO, "CASE STUDY: South Australian Produce Marke" accessed 26 June 2024, https://www.azzo.com/news/ case-study-south-australian-produce-market; Alencon Systems, "How a DC Microgrid Helps Over 10,000 Keny Tea Growers Bring Their Product to Market", accessed 26 June 2024, https://alenconsystems.com/news/ mbogo-valley-dc-microgrid.
- 144 International Hydropower Association, "2024 World Hydropower Outlook", 2024, https://www.hydropower.or publications/2024-world-hydropower-outlook.
- 145 International Hydropower Association, "2024 World Hydropower Outlook", 2024, https://www.hydropower.or publications/2024-world-hydropower-outlook.
- 146 International Hydropower Association, "Pumped Storage", 2022, https://www.hydropower.org/factsheets pumped-storage.
- 147 Michael Barnard, "Climate Action Needs Less Electricity Storage Than You Think", Forbes, 28 August 2023, https:// www.forbes.com/sites/michaelbarnard/2023/08/28/ climate-action-needs-less-electricity-storage-than-you-think.
- 148 rPlus Hydro, "rPlus Hydro Reaches Major Milestone on Its 900-Megawatt Seminoe Pumped Storage Project", 26 January 2023, https://www.prnewswire.com/news-releases/ rplus-hydro-reaches-major-milestone-on-its-900-megawattseminoe-pumped-storage-project-301731647.html; Litian Heavy Industry Machinery Co., Ltd, "Zhejiang Jinyun Pumped Storage Hydropower Project", accessed 5 May 2023, https:// www.litechtools.com/rock-drilling-tools-zhejiang-jinyunpumped-storage-hydropower-project.html; Hydro Review, "Iberdrola Connects First 220 MW Pump-Generating Unit at Tâmega Complex", 31 January 2022, https://www. hydroreview.com/hydro-industry-news/iberdrola-connectsfirst-220-mw-pump-generating-unit-at-tamega-complex.

Energy Storage

| ion-in-          | 49 Andy Colthorpe, "World's Largest Pumped Hydro Plant<br>Project Progresses in Queensland, Australia", Energy Storage<br>News, 9 June 2023, https://www.energy-storage.news/               |
|------------------|---|
| ://<br>a-        | worlds-largest-pumped-hydro-plant-project-progresses-<br>in-queensland-australia; Queensland Hydro, "Project  |
| of               | Fact Sheet: Proposed Pioneer-Burdekin Pumped Hydro  |
| ttps://<br>jail. | Project", accessed 10 March 2024, https://qldhydro.com.<br>au/wp-content/uploads/2023/10/QLD-Hydro-Fact-Sheet-<br>Pioneer-Burdekin.pdf.   |
|                  | 50 Michael Shoeck, "Energy Storage Production Not Keeping Pace<br>with Global Demand", pv magazine USA, 27 June 2023, https://<br>pv-magazine-usa.com/2023/06/27/energy-storage-production- |
| t",              | not-keeping-pace-with-global-demand; Sean Wolfe, "ESS<br>Commissions First Iron Flow Batteries for Sacramento Municipal<br>Utility District", Renewable Energy World, 13 September 2023,    |
| /an              | https://www.renewableenergyworld.com/storage/grid-scale/<br>ess-commissions-first-iron-flow-batteries-for-sacramento-<br>municipal-utility-district.  |
|                  | 51 Vernon Loeb, "Battery Prices Are Falling Again, and<br>That's a Good Thing", Inside Climate News, 30 November  |
| rg/              | 2023, https://insideclimatenews.org/news/30112023/<br>inside-clean-energy-battery-prices-are-falling.   |
|                  | 52 Julian Spector and Dan McCarthy, "Chart: Lithium-Ion<br>Battony Prices Are Falling Again" Capary Media, 8 December   |
| rg/              | Battery Prices Are Falling Again", Canary Media, 8 December<br>2023, https://www.canarymedia.com/articles/batteries/<br>chart-lithium-ion-battery-prices-are-falling-again.                 |
| 5/               | 53 Energy Institute, "Statistical Review of World Energy",<br>2024, https://www.energyinst.org/data/assets/pdf_   |
|                  | file/0006/1542714/El Stats Review 2024.pdf.   |

- 154 "China Almost Quadrupled Its New Energy Storage Capacity in 2023", Bloomberg, 25 January 2024, https://www.bloomberg. com/news/articles/2024-01-25/china-almost-quadrupled-itsnew-energy-storage-capacity-in-2023-lrsvdt3p.
- 155 Energy Institute, "Statistical Review of World Energy", 2024, https://www.energyinst.org/ data/assets/ pdf file/0006/1542714/EI Stats Review 2024.pdf; Renewable Energy World, "California Grid Now Boasts 5,600 MW of Battery Storage", 13 July 2023, https:// www.renewableenergyworld.com/storage/grid-scale/ california-grid-now-boasts-5600-mw-of-battery-storage.
- 156 Energy Institute, "Statistical Review of World Energy", 2024, https://www.energyinst.org/\_\_data/assets/pdf\_ file/0006/1542714/EI\_Stats\_Review\_2024.pdf.
- 157 Energy Institute, "Statistical Review of World Energy", 2024, https://www.energyinst.org/\_\_data/assets/

pdf\_file/0006/1542714/EI\_Stats\_Review\_2024. pdf. Figure 3 from idem and from International Hydropower Association, "2024 World Hydropower Outlook", 2024, https://www.hydropower.org/ publications/2024-world-hydropower-outlook.

- 158 Andy Colthorpe, "EC, Australia, US and Canada Back Global Initiative to Promote Battery Storage", Energy Storage News, 8 December 2023, https://www.energy-storage. news/ec-australia-us-and-canada-back-global-initiative-topromote-battery-storage.
- 159 Figure 4 from REN21 Policy Database.
- 160 European Commission, "Assessment of progress towards the objectives of the Energy Union and Climate Action Accompanying the document Report from the Commission to the European Parliament, the Council, the European Economic and Social Committee and the Committee of the Regions State of the Energy Union 2023 Report (pursuant to Regulation (EU) 2018/1999 on the Governance of the Energy Union and Climate Action)", 2023, https://eur-lex.europa.eu/legal-content/EN/ TXT/?uri=SWD:2023:646:FIN&gid=1698236844015.
- 161 Harry Aposporis, "Greece's Revised NECP Targets Much Less Energy Storage, More Natural Gas", Balkan Green Energy News, 21 August 2023, https://balkangreenenergynews.com/ greeces-revised-necp-targets-much-less-energy-storagemore-natural-gas.
- 162 REN21 Policy Database.
- 163 International Energy Agency, "Investment Support for Utility-Scale Battery Storage - Policies", 22 May 2023, https://www. iea.org/policies/17160-investment-support-for-utility-scalebattery-storage.
- 164 Sladjana Djunisic, "Spain Awards Subsidies for 904 MW of Energy Storage Projects", Renewables Now, 29 December 2023, https://renewablesnow.com/news/spain-awardssubsidies-for-904-mw-of-energy-storage-projects-844517.
- 165 European Commission, "Commission Recommendations on How to Exploit the Potential of Energy Storage", 14 March 2023, https://energy.ec.europa.eu/news/commission-recommendationshow-exploit-potential-energy-storage-2023-03-14\_en.
- 166 Tiziana Fiorella, "Italy: The Rise of Utility-Scale Energy Storage Technologies", International Bar Association, 19 February 2024, https://www.ibanet.org/Italy-utility-scaleenergy-storage-technologies.





- 167 Department of Mineral Resources, Republic of South Africa, "South African Renewable Energy Masterplan", 2023, https:// greencape.co.za/assets/SAREM-Draft-March-2022.pdf.
- 168 Edward F. Dijeau, "Where Renewable Energy Policies Are Working in 2023", pv magazine USA, 28 February 2023, https://pv-magazine-usa.com/2023/02/28/ where-renewable-energy-policies-are-working-in-2023.
- 169 BloombergNEF, "Energy Transition Investment Trends 2024", 2024, https://about.bnef.com/energy-transition-investment.
- 170 Bloomberg NEF, "Energy Transition Investment Trends 2024", 2024, https://about.bnef.com/energy-transition-investment. Figure 5 from idem.
- 171 Bloomberg NEF, "Energy Transition Investment Trends 2024", 2024, https://about.bnef.com/energy-transition-investment.
- 172 International Energy Agency, "World Energy Investment 2023", https://iea.blob.core.windows.net/assets/8834d3af-af60-4df0-9643-72e2684f7221/WorldEnergyInvestment2023.pdf.
- 173 China Energy Storage Alliance, "The First Domestic Combined Compressed Air and Lithium-Ion Battery Shared Energy Storage Power Station Has Commenced Construction", 20 August 2023, http://en.cnesa.org/new-blog/2023/8/20/the-first-domesticcombined-compressed-air-and-lithium-ion-battery-sharedenergy-storage-power-station-has-commenced-construction.
- 174 International Energy Agency, "World Energy Investment 2023", 2023, https://iea.blob.core.windows.net/ assets/8834d3af-af60-4df0-9643-72e2684f7221/ WorldEnergyInvestment2023.pdf.
- 175 International Renewable Energy Agency, "Sector Coupling in Facilitating Integration of Variable Renewable Energy in Cities", 2021, https://www.irena.org/-/media/Files/IRENA/ Agency/Publication/2021/Oct/IRENA\_Sector\_Coupling\_in\_ Cities\_2021.pdf.
- 176 International Renewable Energy Agency, "Sector Coupling in Facilitating Integration of Variable Renewable Energy in Cities", 2021, https://www.irena.org/-/media/Files/IRENA/ Agency/Publication/2021/Oct/IRENA\_Sector\_Coupling\_in\_ Cities 2021.pdf.
- 177 International Renewable Energy Agency, "Sector Coupling in Facilitating Integration of Variable Renewable Energy in Cities", 2021, https://www.irena.org/-/media/Files/IRENA/ Agency/Publication/2021/Oct/IRENA\_Sector\_Coupling\_in\_ Cities 2021.pdf.
- 178 International Renewable Energy Agency, "Sector Coupling in Facilitating Integration of Variable Renewable Energy in

Cities", 2021, https://www.irena.org/-/media/Files/IRENA, Agency/Publication/2021/Oct/IRENA\_Sector\_Coupling\_ Cities\_2021.pdf.

- 179 International Energy Agency, "Grid Integration of Electric Vehicles a Manual for Policy Makers", 2022, https://iea. blob.core.windows.net/assets/21fe1dcb-c7ca-4e32-91d4-928715c9d14b/GridIntegrationofElectricVehicles.pdf.
- 180 David Chandler, "Minimizing Electric Vehicles' Impact on Grid", MIT News, 15 March 2023, https://news.mit.edu/202 minimizing-electric-vehicles-impact-grid-0315.
- 181 International Energy Agency, "Grid Integration of Electric Vehicles a Manual for Policy Makers", 2022, https://iea.blob.core.windows.net/assets/21fe1dcb-c7ca-4e 91d4-928715c9d14b/GridIntegrationofElectricVehicles.pdf
- 182 International Energy Agency, "Global EV Outlook 2024 Moving Towards Increased Affordability", 2024, https://iea blob.core.windows.net/assets/a9e3544b-0b12-4e15-b407 65f5c8ce1b5f/GlobalEVOutlook2024.pdf.
- 183 International Energy Agency, "Global EV Outlook 2024 Moving Towards Increased Affordability", 2024, https://iea blob.core.windows.net/assets/a9e3544b-0b12-4e15-b407 65f5c8ce1b5f/GlobalEVOutlook2024.pdf.
- 184 International Energy Agency, "Global EV Outlook 2024 Moving Towards Increased Affordability", 2024, https://iea blob.core.windows.net/assets/a9e3544b-0b12-4e15-b407 65f5c8ce1b5f/GlobalEVOutlook2024.pdf.
- 185 Figure 6 from REN21 Policy Database.
- 186 International Energy Agency, "Tax Incentive for Manufactu of Electric Vehicle Charging Equipment – Policies", 17 May 2023, https://www.iea.org/policies/17249-tax-incentive-for manufacturer-of-electric-vehicle-charging-equipment.
- 187 International Energy Agency, "Electro Parks Electromobili National Parks – Policies", 12 May 2023, https://www.iea.org policies/17239-electro-parks-electromobility-in-national-participation and policies/17239-electro-parks-electromobility-in-national-participation and policies an
- 188 International Energy Agency, "EUR 80 Million for Apartmen Buildings Retrofits – Policies", 9 May 2023, https://www.iea. policies/17146-eur-80-million-for-apartment-buildings-retro
- 189 International Energy Agency, "EUR 41.9 Million for Modernisa of Electricity Grids - Policies", 20 April 2023, https://www. iea.org/policies/17188-eur-419-million-for-modernisation-c electricity-grids.
- 190 Alternative Fuels Data Center, "Alternative Fuel Infrastruct Tax Credit", accessed 25 March 2024, https://afdc.energy. laws/10513.

Module Overview

Energy Storage

Sector Coupling

Challenges and Opportunities

| <ul> <li>data-and-statistics/data-tools/global-ev-policy-explorer.</li> <li>192 Skatteministeriet, "Ny aftale: Billigere elfirmabiler og skattefri opladning på arbejdspladsen Skatteministeriet", 29 June 2022, https://skm.dk/aktuelt/presse-nyheder/pressemeddelelser/ ny-aftale-billigere-elfirmabiler-og-skattefri-opladning-paa-arbejdspladsen.</li> <li>23/ 193 Government of India, Ministry of Heavy Industries, "Centre Sanctions Rs. 800 Crores under FAME Scheme Phase II for 7432 Public Fast Charging Stations", 28 March 2023, https:// pib.govin/Pressreleaseshare.aspx?PRID=1911394.</li> <li>e32- 194 Joe Lo, "China Announces Plans to Manage Electric Vehicles Power Demand", Climate Home News, 4 January 2024, https:// www.climatechangenews.com/2024/01/04/china-announces-plans-to-manage-electric-vehicles-power-demand.</li> <li>195 Ben Potter, "EV Owners Make Thousands Selling Energy – Back to the Grid", Australian Financial Review, 16 November 2023, https://www.afr.com/policy/energy-and-climate/these-ev-owners-are-making-thousands-selling-energy-back-to-the-grid-20231114-p5ejtw.</li> <li>196 REN21 Policy Database.</li> <li>197 Figure 7 from REN21 Policy Database.</li> <li>198 Fitch Ratings, "Oman's Hydrogen Developments to Boost Non-Oil Economy", 21 December 2023, https://www.fitchratings.com/research/sovereigns/omans-hydrogen-developments-to-boost-non-oil-economy-21-12-2023.</li> <li>urer</li> <li>199 International Energy Agency, "Hydrogen Technologies Strategy and Roadmap - Policies", 30 January 2024, https://www.iea.org/ policies/17216-hydrogen-technologies-strategy-und-readmap.</li> <li>200 Federal Government of Germany, "National Hydrogen Strategy Update NHS 2023", 2023, https://www.iea.org/ policies.</li> <li>201 European Commission, "Commission Welcomes Deal to Decarbonise EU Gas Markets and Promote Hydrogen", 8 December 2023, https://ec.europa.eu/commission/presscorner/detail/en/IP_23_5982.</li> <li>202 European Commission, "Commission Welcomes Deal to Decarbonis</li></ul>   |                             |     |   |
|--|-----------------------------|-----|---|
| <ul> <li>opladning på arbejdspladsen Skatteministeriet", 29 June 2022,<br/>https://skm.dk/aktuelt/presse-nyheder/pressemeddelelser/<br/>ny-aftale-billigere-elfirmabiler-og-skattefri-opladning-paa-<br/>arbejdspladsen.</li> <li>193 Government of India, Ministry of Heavy Industries, "Centre<br/>Sanctions Rs. 800 Crores under FAME Scheme Phase II for<br/>7432 Public Fast Charging Stations", 28 March 2023, https://<br/>pib.gov.in/Pressreleaseshare.aspx?PRID=1911394.</li> <li>e32-</li> <li>194 Joe Lo, "China Announces Plans to Manage Electric Vehicles<br/>Power Demand", Climate Home News, 4 January 2024, https://<br/>www.climatechangenews.com/2024/01/04/china-announces-<br/>plans-to-manage-electric-vehicles-power-demand.</li> <li>195 Ben Potter, "EV Owners Make Thousands Selling Energy –<br/>Back to the Grid", Australian Financial Review, 16 November<br/>2023, https://www.afr.com/policy/energy-and-climate/these-<br/>ev-owners-are-making-thousands-selling-energy-back-to-<br/>the-grid-20231114-p5ejtw.</li> <li>196 REN21 Policy Database.</li> <li>197 Figure 7 from REN21 Policy Database.</li> <li>198 Fitch Ratings, "Oman's Hydrogen Developments to Boost<br/>Non-Oil Economy", 21 December 2023, https://www.<br/>fitchratings.com/research/sovereigns/omans-hydrogen-<br/>developments-to-boost-non-oil-economy-21-12-2023.</li> <li>urer</li> <li>199 International Energy Agency, "Hydrogen Technologies Strategy<br/>and Roadmap – Policies", 30 January 2024, https://www.iea.org/<br/>policies/17216-hydrogen-technologies-strategy-and-roadmap.</li> <li>200 Federal Government of Germany, "National Hydrogen Strategy<br/>and Roadmap – Policies", 30 January 2024, https://ec.<br/>europa.eu/commission/presscorner/detail/en/IP_23_5982.</li> <li>201 European Commission, "Commission Launches First European<br/>fits.</li> <li>pdf, International Energy Agency, "IEA Policies Database",<br/>accessed 2 January 2024, https://ec.<br/>europa.eu/commission/presscorner/detail/en/IP_23_5982.</li> <li>202 European Commission/, "Commission Welcomes Deal to<br/>Decarbonise EU Gas Markets and Promot</li></ul> | /<br>in_                    | 191 | Data Tools", accessed 2 February 2024, https://www.iea.org/   |
| <ul> <li>193 Government of India, Ministry of Heavy Industries, "Centre Sanctions Rs. 800 Crores under FAME Scheme Phase II for 7432 Public Fast Charging Stations", 28 March 2023, https:// pib.gov.in/Pressreleaseshare.aspx?PRID=1911394.</li> <li>e32- <ul> <li>194 Joe Lo, "China Announces Plans to Manage Electric Vehicles Power Demand", Climate Home News, 4 January 2024, https:// www.climatechangenews.com/2024/01/04/china-announces-plans-to-manage-electric-vehicles-power-demand.</li> <li>195 Ben Potter, "EV Owners Make Thousands Selling Energy – Back to the Grid", Australian Financial Review, 16 November 2003, https://www.afr.com/policy/energy-and-climate/these-ev-owners-are-making-thousands-selling-energy-back-to-the-grid-20231114-p5ejtw.</li> <li>196 REN21 Policy Database.</li> <li>197 Figure 7 from REN21 Policy Database.</li> <li>198 Fitch Ratings, "Oman's Hydrogen Developments to Boost Non-Oil Economy", 21 December 2023, https://www.fitchratings.com/research/sovereigns/omans-hydrogen-developments-to-boost-non-oil-economy-21-12-2023.</li> <li>urer</li> <li>199 International Energy Agency, "Hydrogen Technologies Strategy and Roadmap – Policies", 30 January 2024, https://www.iea.org/policies/17216-hydrogen-technologies-strategy-and-roadmap.</li> <li>200 Federal Government of Germany, "National Hydrogen Strategy Update NHS 2023", 2023, https://www.lea.org/policies.</li> <li>201 Furpean Commission, "Commission Launches First European Hydrogen Bank Auction", 23 November 2023, https://ec.europa.eu/commission, "Commission Velcomes Deal to Decarbonise EU Gas Markets and Promote Hydrogen", 8 December 2023, https://ec.europa.eu/commission, "Commission, "Hydrogen and Decarbonised Gas Market Package",</li> </ul> </li> </ul>  | the                         | 192 | opladning på arbejdspladsen Skatteministeriet", 29 June 2022,<br>https://skm.dk/aktuelt/presse-nyheder/pressemeddelelser/<br>ny-aftale-billigere-elfirmabiler-og-skattefri-opladning-paa- |
| <ul> <li>Power Demand", Climate Home News, 4 January 2024, https://<br/>www.climatechangenews.com/2024/01/04/china-announces-<br/>plans-to-manage-electric-vehicles-power-demand.</li> <li>195 Ben Potter, "EV Owners Make Thousands Selling Energy –<br/>Back to the Grid", Australian Financial Review, 16 November<br/>2023, https://www.afr.com/policy/energy-and-climate/these-<br/>ev-owners-are-making-thousands-selling-energy-back-to-<br/>the-grid-20231114-p5ejtw.</li> <li>196 REN21 Policy Database.</li> <li>197 Figure 7 from REN21 Policy Database.</li> <li>198 Fitch Ratings, "Oman's Hydrogen Developments to Boost<br/>Non-Oil Economy", 21 December 2023, https://www.<br/>fitchratings.com/research/sovereigns/omans-hydrogen-<br/>developments-to-boost-non-oil-economy-21-12-2023.</li> <li>199 International Energy Agency, "Hydrogen Technologies Strategy<br/>and Roadmap – Policies", 30 January 2024, https://www.iea.org/<br/>policies/17216-hydrogen-technologies-strategy-and-roadmap.</li> <li>200 Federal Government of Germany, "National Hydrogen Strategy<br/>update NHS 2023", 2023, https://www.bmwk.de/Redaktion/<br/>EN/Publikationen/Energie/national-hydrogen-strategy-update.<br/>pdf; International Energy Agency, "IEA Policies Database",<br/>accessed 2 January 2024, https://www.iea.org/policies.</li> <li>201 European Commission, "Commission Launches First European<br/>Hydrogen Bank Auction", 23 November 2023, https://ec.<br/>europa.eu/commission/mission Welcomes Deal to<br/>Decarbonise EU Gas Markets and Promote Hydrogen",<br/>8 December 2023, https://cc.europa.eu/commission/<br/>reversed 20, https://cc.europa.eu/commission/<br/>presscorner/detail/en/ip_23_6085; European Commission,<br/>"Hydrogen and Decarbonised Gas Market Package",</li> </ul>  | 23/                         | 193 | Government of India, Ministry of Heavy Industries, "Centre<br>Sanctions Rs. 800 Crores under FAME Scheme Phase II for<br>7432 Public Fast Charging Stations", 28 March 2023, https://     |
| <ul> <li>195 Ben Potter, "EV Owners Make Thousands Selling Energy –<br/>Back to the Grid", Australian Financial Review, 16 November<br/>2023, https://www.afr.com/policy/energy-and-climate/these-<br/>ev-owners-are-making-thousands-selling-energy-back-to-<br/>the-grid-20231114-p5ejtw.</li> <li>196 REN21 Policy Database.</li> <li>197 Figure 7 from REN21 Policy Database.</li> <li>198 Fitch Ratings, "Oman's Hydrogen Developments to Boost<br/>Non-Oil Economy", 21 December 2023, https://www.<br/>fitchratings.com/research/sovereigns/omans-hydrogen-<br/>developments-to-boost-non-oil-economy-21-12-2023.</li> <li>199 International Energy Agency, "Hydrogen Technologies Strategy<br/>and Roadmap – Policies", 30 January 2024, https://www.iea.org/<br/>policies/17216-hydrogen-technologies-strategy-and-roadmap.</li> <li>200 Federal Government of Germany, "National Hydrogen Strategy<br/>update NHS 2023", 2023, https://www.bmwk.de/Redaktion/<br/>g/</li> <li>EN/Publikationen/Energie/national-hydrogen-strategy-update.<br/>pdf; International Energy Agency, "IEA Policies Database",<br/>accessed 2 January 2024, https://www.iea.org/policies.</li> <li>201 European Commission, "Commission Launches First European<br/>Hydrogen Bank Auction", 23 November 2023, https://ec.<br/>europa.eu/commission/presscorner/detail/en/IP_23_5982.</li> <li>202 European Commission, "Commission Welcomes Deal to<br/>Decarbonise EU Gas Markets and Promote Hydrogen",<br/>8 December 2023, https://ec.europa.eu/commission/<br/>presscorner/detail/en/ip_23_6085; European Commission,<br/>"Hydrogen and Decarbonised Gas Market Package",</li> </ul>  | e32-                        | 194 | Power Demand", Climate Home News, 4 January 2024, https://<br>www.climatechangenews.com/2024/01/04/china-announces-   |
| <ul> <li>the-grid-20231114-p5ejtw.</li> <li>196 REN21 Policy Database.</li> <li>197 Figure 7 from REN21 Policy Database.</li> <li>198 Fitch Ratings, "Oman's Hydrogen Developments to Boost<br/>Non-Oil Economy", 21 December 2023, https://www.<br/>fitchratings.com/research/sovereigns/omans-hydrogen-<br/>developments-to-boost-non-oil-economy-21-12-2023.</li> <li>199 International Energy Agency, "Hydrogen Technologies Strategy<br/>and Roadmap – Policies", 30 January 2024, https://www.iea.org/<br/>policies/17216-hydrogen-technologies-strategy-and-roadmap.</li> <li>200 Federal Government of Germany, "National Hydrogen Strategy<br/>Update NHS 2023", 2023, https://www.bmwk.de/Redaktion/<br/>EN/Publikationen/Energie/national-hydrogen-strategy-update.<br/>pdf; International Energy Agency, "IEA Policies Database",<br/>accessed 2 January 2024, https://www.iea.org/policies.</li> <li>201 European Commission, "Commission Launches First European<br/>Hydrogen Bank Auction", 23 November 2023, https://ec.<br/>europa.eu/commission/presscorner/detail/en/IP_23_5982.</li> <li>202 European Commission, "Commission Welcomes Deal to<br/>Decarbonise EU Gas Markets and Promote Hydrogen",<br/>8 December 2023, https://ec.europa.eu/commission/<br/>presscorner/detail/en/ip_23_6085; European Commission,<br/>"Hydrogen and Decarbonised Gas Market Package",</li> </ul>   | -                           | 195 | Ben Potter, "EV Owners Make Thousands Selling Energy –<br>Back to the Grid", Australian Financial Review, 16 November<br>2023, https://www.afr.com/policy/energy-and-climate/these-       |
| <ul> <li>198 Fitch Ratings, "Oman's Hydrogen Developments to Boost<br/>Non-Oil Economy", 21 December 2023, https://www.<br/>fitchratings.com/research/sovereigns/omans-hydrogen-<br/>developments-to-boost-non-oil-economy-21-12-2023.</li> <li>199 International Energy Agency, "Hydrogen Technologies Strategy<br/>and Roadmap – Policies", 30 January 2024, https://www.iea.org/<br/>policies/17216-hydrogen-technologies-strategy-and-roadmap.</li> <li>200 Federal Government of Germany, "National Hydrogen Strategy<br/>Update NHS 2023", 2023, https://www.bmwk.de/Redaktion/<br/>EN/Publikationen/Energie/national-hydrogen-strategy-update.<br/>pdf; International Energy Agency, "IEA Policies Database",<br/>accessed 2 January 2024, https://www.iea.org/policies.</li> <li>201 European Commission, "Commission Launches First European<br/>Hydrogen Bank Auction", 23 November 2023, https://ec.<br/>europa.eu/commission, "Commission Welcomes Deal to<br/>Decarbonise EU Gas Markets and Promote Hydrogen",<br/>&amp; December 2023, https://ec.europa.eu/commission/<br/>presscorner/detail/en/ip_23_6085; European Commission,<br/>"Hydrogen and Decarbonised Gas Market Package",</li> </ul>   | 4.<br>'-                    |     | the-grid-20231114-p5ejtw.   |
| <ul> <li>Non-Oil Economy", 21 December 2023, https://www.<br/>fitchratings.com/research/sovereigns/omans-hydrogen-<br/>developments-to-boost-non-oil-economy-21-12-2023.</li> <li>International Energy Agency, "Hydrogen Technologies Strategy<br/>and Roadmap – Policies", 30 January 2024, https://www.iea.org/<br/>policies/17216-hydrogen-technologies-strategy-and-roadmap.</li> <li>200 Federal Government of Germany, "National Hydrogen Strategy<br/>Update NHS 2023", 2023, https://www.bmwk.de/Redaktion/</li> <li>EN/Publikationen/Energie/national-hydrogen-strategy-update.<br/>pdf; International Energy Agency, "IEA Policies Database",<br/>accessed 2 January 2024, https://www.iea.org/policies.</li> <li>201 European Commission, "Commission Launches First European<br/>Hydrogen Bank Auction", 23 November 2023, https://ec.<br/>europa.eu/commission, "Commission Welcomes Deal to<br/>Decarbonise EU Gas Markets and Promote Hydrogen",<br/>8 December 2023, https://ec.europa.eu/commission/<br/>presscorner/detail/en/ip_23_6085; European Commission,<br/>"Hydrogen and Decarbonised Gas Market Package",</li> </ul>  |                             | 197 | <b>Figure 7</b> from REN21 Policy Database.   |
| And Roadmap - Policies", 30 January 2024, https://www.iea.org/policies/17216-hydrogen-technologies-strategy-and-roadmap.200 Federal Government of Germany, "National Hydrogen StrategyUpdate NHS 2023", 2023, https://www.bmwk.de/Redaktion/g/EN/Publikationen/Energie/national-hydrogen-strategy-update.pdf; International Energy Agency, "IEA Policies Database",accessed 2 January 2024, https://www.iea.org/policiesorg/201 European Commission, "Commission Launches First EuropeanHydrogen Bank Auction", 23 November 2023, https://ec.europa.eu/commission/presscorner/detail/en/IP_23_5982.202 European Commission, "Commission Welcomes Deal toDecarbonise EU Gas Markets and Promote Hydrogen",8 December 2023, https://ec.europa.eu/commission/gov/"Hydrogen and Decarbonised Gas Market Package",  | ).<br>'-                    | 198 | Fitch Ratings, "Oman's Hydrogen Developments to Boost<br>Non-Oil Economy", 21 December 2023, https://www.<br>fitchratings.com/research/sovereigns/omans-hydrogen-                         |
| ity inUpdate NHS 2023", 2023, https://www.bmwk.de/Redaktion/g/EN/Publikationen/Energie/national-hydrogen-strategy-update.pdf; International Energy Agency, "IEA Policies Database",accessed 2 January 2024, https://www.iea.org/policies.org/201 European Commission, "Commission Launches First EuropeanHydrogen Bank Auction", 23 November 2023, https://ec.europa.eu/commission/presscorner/detail/en/IP_23_5982.202 European Commission, "Commission Welcomes Deal toDecarbonise EU Gas Markets and Promote Hydrogen",8 December 2023, https://ec.europa.eu/commission/presscorner/detail/en/ip_23_6085; European Commission,gov/  | urer<br>/<br>r-             | 199 | and Roadmap – Policies", 30 January 2024, https://www.iea.org/  |
| 201 European Commission, "Commission Launches First European<br>Hydrogen Bank Auction", 23 November 2023, https://ec.<br>europa.eu/commission/presscorner/detail/en/IP_23_5982.<br>202 European Commission, "Commission Welcomes Deal to<br>Decarbonise EU Gas Markets and Promote Hydrogen",<br>8 December 2023, https://ec.europa.eu/commission/<br>presscorner/detail/en/ip_23_6085; European Commission,<br>"Hydrogen and Decarbonised Gas Market Package",  | ity in<br>g/<br>arks.<br>at | 200 | Update NHS 2023", 2023, https://www.bmwk.de/Redaktion/<br>EN/Publikationen/Energie/national-hydrogen-strategy-update.<br>pdf; International Energy Agency, "IEA Policies Database",       |
| of-Decarbonise EU Gas Markets and Promote Hydrogen",<br>8 December 2023, https://ec.europa.eu/commission/<br>presscorner/detail/en/ip_23_6085; European Commission,<br>gov/gov/"Hydrogen and Decarbonised Gas Market Package",   | .org/<br>ofits.<br>ation    | 201 | European Commission, "Commission Launches First European<br>Hydrogen Bank Auction", 23 November 2023, https://ec.   |
| gov/ "Hydrogen and Decarbonised Gas Market Package",   | v.<br>of-                   | 202 | Decarbonise EU Gas Markets and Promote Hydrogen",<br>8 December 2023, https://ec.europa.eu/commission/  |
|  | ure<br>.gov/                |     | "Hydrogen and Decarbonised Gas Market Package",   |

topics/markets-and-consumers/market-legislation/ hydrogen-and-decarbonised-gas-market-package\_en.

- 203 James Burgess, "UK Sets Out Support Mechanism for Low-Carbon Hydrogen Production", S&P Global, 10 August 2023, https://www.spglobal.com/commodityinsights/en/ market-insights/latest-news/natural-gas/081023-uk-sets-outsupport-mechanism-for-low-carbon-hydrogen-production.
- 204 US Department of the Treasury, "U.S. Department of the Treasury, IRS Release Guidance on Hydrogen Production Credit to Drive American Innovation and Strengthen Energy Security", 14 December 2023, https://home.treasury.gov/news/pressreleases/jy2010; The White House, "Biden-Harris Administration Announces Regional Clean Hydrogen Hubs to Drive Clean Manufacturing and Jobs", 13 October 2023, https://www. whitehouse.gov/briefing-room/statements-releases/2023/10/ 13/biden-harris-administration-announces-regional-cleanhydrogen-hubs-to-drive-clean-manufacturing-and-jobs.
- 205 International Energy Agency, "Power-to-X Tender Policies", 9 May 2023, https://www.iea.org/policies/15185-power-to-x-tender.
- 206 BloombergNEF, "Energy Transition Investment Trends 2024", 2024, https://about.bnef.com/energy-transition-investment.
- 207 BloombergNEF, "Energy Transition Investment Trends 2024", 2024, https://about.bnef.com/energy-transitioninvestment; US Department of Energy, Office of Energy Efficiency and Renewable Energy, "Hydrogen Production Processes", 2019, www.energy.gov/eere/fuelcells/ hydrogen-production-processes.
- 208 International Renewable Energy Agency, "Hydrogen", 14 March 2024, https://www.irena.org/Energy-Transition/Technology/ Hydrogen.
- 209 Maria Virginia Olano, "Chart: Which Countries Are Leading the Green Hydrogen Race?" Canary Media, 2 February 2024, https://www.canarymedia.com/articles/hydrogen/ chart-which-countries-are-leading-the-green-hydrogen-race.
- 210 Bloomberg News, "Orsted Walks Away From Green Hydrogen Project Citing High Costs", BNN, 21 November 2023, https://www.bnnbloomberg.ca/orsted-walks-awayfrom-green-hydrogen-project-citing-high-costs-1.2001566; Paul Day, "IEA Lowers Renewables Forecast for Clean Hydrogen", *Reuters*, 1 February 2024, https://www.reuters. com/business/energy/iea-lowers-renewables-forecast-cleanhydrogen-2024-02-01; FfE, "Challenges of the Living Labs of the Energy Transition in the Context of Hydrogen", 2024, https://www.ffe.de/en/publications/herausforderungen-derreallabore-der-energiewende-im-kontext-wasserstoff.



- 211 Janet Wood, "'Industry First' Green Hydrogen PPA Underwrites French Wind Farm Repowering", Wind Power Monthly, 9 November 2023, https://www.windpowermonthly. com/article/1846915.
- 212 Business Wire, "PG&E Teams With Energy Vault to Build and Operate the Largest Green Hydrogen Long-Duration Energy Storage System in the U.S.", 5 January 2023, https://www. businesswire.com/news/home/20230105005452/en/PGE-Teams-With-Energy-Vault-to-Build-and-Operate-the-Largest-Green-Hydrogen-Long-Duration-Energy-Storage-System-inthe-U.S.

| Module OverviewElectricity GridsEnergy StorageSector CouplingCha<br>and Op |
|--|
|--|



41 →

### **REN21** RENEWABLES 2024 GLOBAL STATUS REPORT - RENEWABLES IN ENERGY SYSTEMS & INFRASTRUCTURE



## **PHOTO CREDITS**

| Page | 06 | ©СН   |
|------|----|-------|
| Page | 07 | ©Try  |
| Page | 09 | ©kia  |
| Page | 10 | ©Sur  |
| Page | 11 | ©Da   |
| Page | 12 | ©bal  |
| Page | 14 | ©Yer  |
| Page | 14 | ©cor  |
| Page | 15 | ©Acl  |
| Page | 15 | ©kar  |
| Page | 16 | ©Sea  |
| Page | 17 | ©Pra  |
| Page | 18 | ©onl  |
| Page | 19 | ©Jinl |
| Page | 20 | ©fara |
| Page | 21 | ©Kw   |
| Page | 22 | ©Sea  |
| Page | 23 | ©kitt |
| Page | 24 | ©Sut  |
| Page | 25 | ©Υοι  |
| Page | 26 | ©bur  |
|      |    |       |

- HUNYIP WONG; iStock.com
- /gve Finkelsen; iStock.com
- ttisakch; iStock.com
- nshine Seeds; shutterstock.com
- avid Calvert; shutterstock.com
- lipadma; shutterstock.com
- ntafern; shutterstock.com
- rlaffra; shutterstock.com
- him Schneider / reisezielinfo.de; iStock.com
- ninw; shutterstock.com
- an Anthony Eddy; iStock.com
- apat Aowsakorn; iStock.com
- lyyouqj; iStock.com
- li Guo; iStock.com
- ahhanim.ab; shutterstock.com
- vanjitr; shutterstock.com
- an Heatley; shutterstock.com
- tirat roekburi; shutterstock.com
- tipond Somnam; shutterstock.com
- ung777; iStock.com
- rakyalcin; shutterstock.com

- Page 27 ©The Desert Photo; shutterstock.com
- Page 28 ©kyoshino; iStock.com
- Page 29 ©Es sarawuth; shutterstock.com
- Page 31 ©SolStock; iStock.com
- Page 32 ©kittirat roekburi; shutterstock.com
- Page 32 ©Snapshot freddy; shutterstock.com
- Page 33 ©Andrewshots; shutterstock.com
- Page 42 ©PonyWang; iStock.com

# **COPYRIGHT & IMPRINT**

# **Renewable Energy Policy Network** for the 21st Century



# **REN21 Secretariat** 158 Ter rue du Temple 75003 Paris France



42 →

# **RENEWABLES 2024 GLOBAL STATUS REPORT**

# ENERGY SYSTEMS AND INFRASTRUCTURE



ISBN 978-3-948393-17-5

REN21 Secretariat 158 Ter rue du Temple 75003 Paris France

www.ren21.net

